
# PDFlib GmbH München, Germany www.pdflib.com



General Edition for Cobol, C, C++, Java, Perl, PHP, Python, RPG, Ruby, and Tcl Copyright © 1997–2007 PDFlib GmbH and Thomas Merz. All rights reserved.

PDFlib users are granted permission to reproduce printed or digital copies of this manual for internal use.

PDFlib GmbH Tal 40, 80331 München, Germany www.pdflib.com phone +49 • 89 • 29 16 46 87 fax +49 • 89 • 29 16 46 86

If you have questions check the PDFlib mailing list and archive at tech.groups.yahoo.com/group/pdflib

Licensing contact: sales@pdflib.com
Support for commercial PDFlib licensees: support@pdflib.com (please include your license number)

This publication and the information herein is furnished as is, is subject to change without notice, and should not be construed as a commitment by PDFlib GmbH. PDFlib GmbH assumes no responsibility or liability for any errors or inaccuracies, makes no warranty of any kind (express, implied or statutory) with respect to this publication, and expressly disclaims any and all warranties of merchantability, fitness for particular purposes and noninfringement of third party rights.

PDFlib and the PDFlib logo are registered trademarks of PDFlib GmbH. PDFlib licensees are granted the right to use the PDFlib name and logo in their product documentation. However, this is not required.

Adobe, Acrobat, PostScript, and XMP are trademarks of Adobe Systems Inc. AIX, IBM, OS/390, WebSphere, iSeries, and zSeries are trademarks of International Business Machines Corporation. ActiveX, Microsoft, OpenType, and Windows are trademarks of Microsoft Corporation. Apple, Macintosh and TrueType are trademarks of Apple Computer, Inc. Unicode and the Unicode logo are trademarks of Unicode, Inc. Unix is a trademark of The Open Group. Java and Solaris are trademarks of Sun Microsystems, Inc. HKS is a registered trademark of the HKS brand association: Hostmann-Steinberg, K+E Printing Inks, Schmincke. Other company product and service names may be trademarks or service marks of others.

PANTONE® colors displayed in the software application or in the user documentation may not match PANTONE-identified standards. Consult current PANTONE Color Publications for accurate color. PANTONE® and other Pantone, Inc. trademarks are the property of Pantone, Inc. © Pantone, Inc., 2003. Pantone, Inc. is the copyright owner of color data and/or software which are licensed to PDFlib GmbH to distribute for use only in combination with PDFlib Software. PANTONE Color Data and/or Software shall not be copied onto another disk or into memory unless as part of the execution of PDFlib Software.

PDFlib contains modified parts of the following third-party software:

ICClib, Copyright © 1997-2002 Graeme W. Gill

GIF image decoder, Copyright © 1990-1994 David Koblas

PNG image reference library (libpng), Copyright © 1998-2004 Glenn Randers-Pehrson

Zlib compression library, Copyright © 1995-2002 Jean-loup Gailly and Mark Adler

TIFFlib image library, Copyright © 1988-1997 Sam Leffler, Copyright © 1991-1997 Silicon Graphics, Inc.

Cryptographic software written by Eric Young, Copyright © 1995-1998 Eric Young (eay@cryptsoft.com)

Independent JPEG Group's JPEG software, Copyright © 1991-1998, Thomas G. Lane

Cryptographic software, Copyright © 1998-2002 The OpenSSL Project (www.openssl.org)

Expat XML parser, Copyright © 1998, 1999, 2000 Thai Open Source Software Center Ltd

PDFlib contains the RSA Security, Inc. MD5 message digest algorithm.



Author: Thomas Merz

Design and illustrations: Alessio Leonardi

Quality control (manual): Katja Schnelle Romaus, Kurt Stützer

Quality control (software): a cast of thousands

### **Contents**

### 1 PDFlib Programming Concepts 5

- 1.1 Data Types 5
- 1.2 Option Lists 6
- 1.3 Function Scopes 10

### 2 General Functions 11

- 2.1 Parameter Handling 11
- 2.2 Setup 13
- 2.3 Document Functions 16
- 2.4 Page Functions 23
- 2.5 PDFlib Virtual File System (PVF) 28
- 2.6 Exception Handling 30
- 2.7 Logging 32

### 3 Text Functions 35

- 3.1 Font Handling 35
- 3.2 Type 3 Font Definition 41
- 3.3 Encoding Definition 44
- 3.4 Simple Text Output 45
- 3.5 Unicode Conversion Functions 51

### 4 Formatting Functions 53

- 4.1 Single-Line Text with Textlines 53
- 4.2 Multi-Line Text with Textflows 60
- 4.3 Table Formatting 74
- 4.4 Matchboxes 81

### 5 Graphics Functions 85

- 5.1 Graphics State 85
- 5.2 Saving and Restoring Graphics States 89
- 5.3 Coordinate System Transformations 90
- 5.4 Explicit Graphics States 92
- 5.5 Path Construction 94
- 5.6 Path Painting and Clipping 97
- 5.7 Layers 99

6	Color Functions 103
6.1	Setting Color and Color Space 103
6.2	ICC Profiles 106
6.3	Patterns and Shadings 109
7	Image and Template Functions 113
7.1	Images 114
7.2	Templates 121
7.3	Thumbnails 122
8	PDF Import Functions (PDI) 123
8.1	Document and Page 123
8.2	pCOS Functions 129
8.3	Other PDI Processing 132
8.4	Deprecated PDI Parameters 133
9	Personalization Functions (PPS) 135
10	Interactive Features 139
10.1	Parameters for Interactive Elements 139
10.2	Actions 139
10.3	Named Destinations 143
_	Annotations 145
_	Form Fields 151
10.6	Bookmarks 157
11	Multimedia Features (3D Artwork) 159
12	Document Interchange 161
12.1	Document Information Fields 161
12.2	XMP Metadata 163
12.3	Tagged PDF 165
Α	List of all Functions 169
В	List of all Parameters 171
C	List of all Options 173
D	Revision History 183
	Index 185

# 1 PDFlib Programming Concepts

### 1.1 Data Types

This manual documents the function/method prototypes for various language bindings. The main difference between language bindings is that in object-oriented language bindings the PDFlib methods do not have the PDF\_ prefix in the name, while in other language bindings the PDF\_ prefix is part of all function names. Also, the PDF context parameter must be supplied as the first argument to all functions in non-object oriented language bindings. In contrast, the object-oriented language bindings hide the PDF context in an object created by the language wrapper.

Table 1.1 details the use of the PDF document type and the string data type in all language bindings. See the *PDFlib Tutorial* for more details on text and string handling. The data types *integer*, *long*, and *double* are not mentioned since there is an obvious mapping of these types in all bindings.

Table 1.1 Data types in the language bindings

language binding	p parameter?	PDF prefix?	string data type	binary data type
С	yes	yes	const char * 1	const char *
C++	no	no	string <sup>2</sup>	char *
Cobol	yes	no <sup>3</sup>	STRING	STRING
Java	no	no	String	byte[]
Perl	yes	yes	string	string
PHP	yes	yes	string	string
PHP 5 (object-oriented)	no	no	string	string
Python	yes	yes	string	string
RPG	yes	yes	string, but must add x'00'	data
Ruby	no	no	string	string
Tcl	yes	yes	string	byte array

<sup>1.</sup> C language NULL string values and empty strings are considered equivalent.

<sup>2.</sup> NULL string values must not be used in the C++ binding.

<sup>3.</sup> Cobol programs must use abbreviated names for the PDFlib functions.

### 1.2 Option Lists

Option lists are a powerful yet easy method for controlling PDFlib API function calls. Instead of requiring a multitude of function parameters, many API methods support option lists, or *optlists* for short. These are strings which may contain an arbitrary number of options. Option lists support various data types and composite data like arrays. In most language bindings optlists can easily be constructed by concatenating the required keywords and values. C programmers may want to use the *sprintf()* function to construct optlists. Table 1.2 lists various examples.

Table 1.2 Examples for options

aution tuna	avanual.
option type	example
Float	opacityfill=0.75
Percentage	leading=150%
Boolean	<pre>embedding (equivalent to embedding=true)</pre>
Boolean	nokerning (equivalent to kerning=false)
String	<pre>password { secret string } (the string value contains three blanks)</pre>
String	<pre>password {weird\}string} (the string value contains a right brace)</pre>
Unichar	replacementchar=space (equivalent to replacementchar=0x20)
Keyword	blendmode=overlay
Rectangle	cropbox={ 0 0 500 600 }
List containing three numbers	dasharray={ 11 22 33 }
List containing two keywords	<pre>position { center bottom }</pre>
List containing a list	polylinelist={ {10 20 30 40 } }
Color	<pre>backgroundcolor={ cmyk 0 1 0 0 }</pre>
List containing a single action	<pre>action={ activate { 0 1 2 } }</pre>
List containing three actions	<pre>action={ keystroke=0 format=1 validate=2 }</pre>
Option list	<pre>metadata={ filename=info.xmp }</pre>
List containing one option list	<pre>fill={ { area=table fillcolor={rgb 1 0 0} } }</pre>
List containing two option lists	<pre>fill = { { area=rowodd fillcolor={rgb 0 1 0} }</pre>

**Option list syntax.** An optlist is a string containing one or more key/value pairs. Keys and values, as well as multiple key/value pairs can be separated by arbitrary whitespace characters (space, tab, carriage return, newline). Alternatively, keys can be separated from values by an equal sign '=':

key value key=value

If the value is a string containing whitespace characters or equal signs you must surround the string with braces:

```
key={ multiple words }
key={ value=containing=equal=signs }
```

Since option lists will be evaluated from left to right an option can be supplied multiply within the same list. In this case the last occurrence will overwrite earlier ones. In the following example the first option assignment will be overridden by the second, and key will have the value 2 after processing the option list:

```
key=1 key=2
```

Option lists support the following data types which are discussed in more detail below:

- ► Simple values: boolean, string, content/hypertext/name string, unichar, keyword, float, integer, handle
- ► Composite values: lists, rectangles, action lists, color

For options of type list the list must be surrounded by braces, and the elements of the list must be separated by whitespace:

```
key={ value1 value2 value3 }
```

If an option list contains multiple key/value pairs make sure to insert whitespace before opening braces and after closing braces (you can also use an equal character between the option name and the opening brace):

```
key1={ ...values... } key2={ ...values... }
```

Some options of type list accept the type *option list* or *list of option lists*. Options of type *option list* contain one or more subordinate options. Options of type *list of option lists* contain one or more nested option lists. When dealing with nested option lists it is important to specify the proper number of enclosing braces; see Table 1.2 for examples.

**Simple Values.** Simple values may use any of the following data types:

- ► Boolean: *true* or *false*; if the value of a boolean option is omitted, the value *true* is assumed. As a shorthand notation *noname* can be used instead of *name=false*.
- ➤ String: these are plain ASCII strings which are generally used for non-localizable keywords. Strings containing whitespace or '=' characters must be bracketed with { and }. An empty string can be constructed with { }. The characters { and } must be preceded by an additional \ character if they are supposed to be part of the string.
- Content strings, hypertext strings and name strings: these can hold Unicode content in various formats; for details on these string types and encoding choices for string options see the PDFlib Tutorial.
- ► Unichar: these are single Unicode values where several syntax variants are supported: decimal values (e.g. 173), hexadecimal values prefixed with x, X, ox, oX, or U+ (xAD, oxAD, U+ooAD), numerical references, character references, and glyph name references but without the '&' and ';' decoration (shy, #xAD, #173). Alternatively, literal characters can be supplied. Unichars must be in the range o-65535 (o-oxFFFF).
- ► Keyword: one of a predefined list of fixed keywords
- ► Float and integer: decimal floating point or integer numbers; point and comma can be used as decimal separators for floating point values. Integer values can start with *x*, *X*, *ox*, or *oX* to specify hexadecimal values. Some options (this is stated in the respective documentation) support percentages by adding a % character directly after the value.

► Handle: various types of object handles, e.g. font, image, or action handles. Technically these are integer values.

Depending on the type and interpretation of an option additional restrictions may apply. For example, integer or float options may be restricted to a certain range of values; handles must be valid for the corresponding type of object, etc. Conditions for options are documented in their respective function descriptions.

**List Values.** List values consist of multiple values, which may be simple values or list values in turn. Lists are bracketed with { and }.

**Rectangles.** A rectangle is a list of four float values specifying the coordinates of the lower left and upper right corners of a rectangle. The coordinate system for interpreting the rectangle coordinates (standard or user coordinate system) varies depending on the option, and is documented separately.

**Action Lists.** An action list specifies one or more actions. Each entry in the list consists of an event keyword (trigger) and a list of action handles which must have been created with *PDF\_create\_action()*. Actions will be performed in the listed order. The set of allowed events (e.g. *docopen*) and the type of actions (e.g. JavaScript) are documented separately for the respective options.

**Color.** A color option is a list consisting of a color space keyword and a list with a variable number of float values depending on the particular color space. Color space keywords are the same as for *PDF\_setcolor()* (see Section 6.1, »Setting Color and Color Space«, page 103). Table 1.3 contains specific descriptions and examples. As detailed in the respective function descriptions, a particular option list may only supply a subset of the keywords presented above.

Table 1.3 Keywords for the color data type in option lists

keyword	additional values	example
gray	single float value for the grayscale color space	{ gray 0.5 }
rgb	three float values for the RGB color space	{ rgb 1 0 0 }
cmyk	four float values for the CMYK color space	{ cmyk 0 1 0 0 }
lab	three float values for the Lab color space	{ lab 100 50 30 }
spot	spot color handle and a float specifying the tint value	{ spot 1 0.8 }
spotname	spot color name and a float specifying the tint value	{ spotname {PANTONE 281 U} 0.5 }
spotname	Similar to the simple form of spotname above, but a color value can be added to specify the alternate color for a custom spot color (i.e. a spot color name which is not known internally to PDFlib). If multiple options define the same custom spot color name all definitions must be consistent (i.e. define the same alternate color).	<pre>{ spotname {PDFlib Blue} 0.5       { lab 100 50 30 } }</pre>
iccbasedgray	single float value	{ iccbasedgray 0.5 }
iccbasedrgb	two float values	{ iccbasedrgb 1 0 0 }
iccbasedcmyk	three float values	{ iccbasedgray 0 1 0 0 }

Table 1.3 Keywords for the color data type in option lists

keyword	additional values	example
pattern	pattern handle	{ pattern 1 }
none	specifies the absence of color	none

### 1.3 Function Scopes

PDFlib applications must obey certain structural rules which are easy to understand. For example, you obviously begin a document before ending it. Since the PDFlib API is very closely modelled after the document/page paradigm, generating documents the »natural« way usually leads to well-formed PDFlib client programs.

PDFlib enforces correct ordering of function calls with a strict scoping system. The scope definitions can be found in Table 1.4. Figure 1.1 depicts the nesting of scopes. The function descriptions specify the allowed scope for each function. Calling a function outside of the allowed scopes will trigger a PDFlib exception. You can query the current scope with the *scope* parameter.

Table 1.4 Function scope definitions

scope name	definition
path	started by one of PDF_moveto(), PDF_circle(), PDF_arc(), PDF_arcn(), or PDF_rect(); terminated by any of the functions in Section 5.6, »Path Painting and Clipping«, page 97
page	between PDF_begin_page() and PDF_end_page() but outside of path scope
template	between PDF_begin_template_ext() and PDF_end_template(), but outside of path scope
pattern	between PDF_begin_pattern() and PDF_end_pattern(), but outside of path scope
font	between PDF_begin_font() and PDF_end_font(), but outside of glyph scope
glyph	between PDF_begin_glyph() and PDF_end_glyph(), but outside of path scope
document	between PDF_begin_document() and PDF_end_document(,) but outside of page, template, pattern, and font scope
object	in object-oriented language bindings: the lifetime of the pdflib object, but outside of document scope; in other bindings between PDF_new() and PDF_delete(), but outside of document scope
null	outside of object scope
any	when a function description mentions »any« scope it actually means any except null, since a PDFlib object doesn't even exist in null scope.

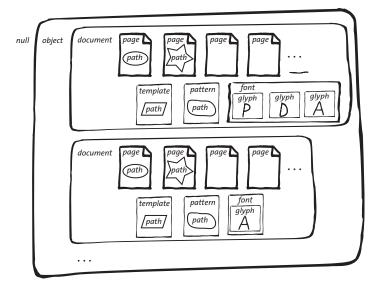


Fig. 1.1 Nesting of scopes

# 2 General Functions

### 2.1 Parameter Handling

PDFlib's operation can be controlled by a variety of global parameters. There are string parameters and numerical values for controlling PDFlib and the appearance of the PDF output. Four functions are available for setting and retrieving numerical and string parameters. At the beginning of each section the relevant parameter key names and values are described; a summary of all supported parameters is available in Appendix B, »List of all Parameters«.

These parameters will retain their settings across the life span of the PDFlib object, or until they are explicitly changed by the client. However, some parameters will explicitly be reset at the beginning of each page (this is mentioned in the respective descriptions).

C++ Java double get\_value(String key, double modifier)

Perl PHP float PDF get value(resource p, string key, float modifier)

C double PDF\_get\_value(PDF \*p, const char \*key, double modifier)

Get the value of some PDFlib parameter with numerical type.

**key** The name of the parameter to be queried.

*modifier* An optional modifier to be applied to the parameter. Whether a modifier is required and what it relates to is explained in the various parameter tables. If the modifier is unused it must be o. Many parameters require handles to be passed as modifier.

Returns The numerical value of the parameter.

Scope Depends on key.

C++ Java void set\_value(String key, double value)

Perl PHP PDF\_set\_value(resource p, string key, float value)

C void PDF\_set\_value(PDF \*p, const char \*key, double value)

Set the value of some PDFlib parameter with numerical type.

**key** The name of the parameter to be set.

value The new value of the parameter to be set.

Scope Depends on key.

C++ Java String get\_parameter(String key, double modifier)

Perl PHP string PDF\_get\_parameter(resource p, string key, float modifier)

C const char \* PDF\_get\_parameter(PDF \*p, const char \*key, double modifier)

Get the contents of some PDFlib parameter with string type.

**key** The name of the parameter to be queried.

*modifier* An optional modifier to be applied to the parameter. Whether a modifier is required and what it relates to is explained in the various parameter tables. If the modifier is unused it must be o. Returns The string value of the parameter as a hypertext string. The returned string can be used until the end of the surrounding document scope. If no information is available an empty string will be returned. Scope Depends on key. Bindings C and C++: C and C++ clients must not free the returned string. PDFlib manages all string resources internally. C++ Java void set\_parameter(String key, String value) Perl PHP PDF\_set\_parameter(resource p, string key, string value) C void PDF\_set\_parameter(PDF \*p, const char \*key, const char \*value) Set some PDFlib parameter with string type. key The name of the parameter to be set. value (Name string) The new value of the parameter to be set. Scope Depends on key.

## 2.2 Setup

Table 2.1 and Table 2.2 list relevant parameter and value key names for PDFlib setup (see Section 2.1, »Parameter Handling«, page 11).

Table 2.1 Setup-related keys for PDF\_get/set\_parameter()

nable 2.1. Set ap related keys for 1 D. get set garameter ()		
key	explanation	
any resource category name	Entries in any of the resource categories. PDF_get_parameter(): Modifier contains the index of the entry (starting with 1). If there are no more entries an empty string will be returned. See PDFlib Tutorial for a list of category names. Scope: any	
asciifile	(Only supported on iSeries and zSeries). Expect text files (PFA, AFM, UPR, encodings) in ASCII encoding. Default: true on iSeries; false on zSeries. Scope: any	
license <sup>1</sup>	Set the license key for PDFlib, PDFlib+PDI, or PPS. The key can be set (even multiply to accumulate keys) before the first call to PDF_begin_document(). Scope: object	
licensefile	Set the name of a file containing the license key. The license file can only be set once before the first call to PDF_begin_document(). Scope: object	
nodemo- stamp	If true, an exception will be thrown when no valid license key was found; if false, a demo stamp will be created on all pages. This option must be set before the first call to PDF_begin_document(). Default: false. Scope: object	
resourcefile	Relative or absolute file name of the PDFlib UPR resource file. The resource file will be loaded immediately. Existing resources will be kept; their values will be overridden by new ones if they are set again. Scope: any	
scope <sup>1</sup>	Name of the current scope (see Table 1.4). Scope: any	
SearchPath	(Not supported on MVS) Relative or absolute path name of a directory containing files to be read. The SearchPath can be set multiply; the entries will be accumulated and used in least-recently-set order. An empty string deletes all entries from the SearchPath list.  PDF_get_parameter(): Modifier contains the index of the entry (starting with 1). If there are no more entries an empty string will be returned. The returned string will be encoding in UTF-8. Scope: any	
string <sup>1</sup>	Return a string identified by the string index supplied in the modifier. The returned string is valid until the next call to any API function. Scope: any	
version <sup>1</sup>	Full PDFlib version string in the format <major>.<minor>.<revision>, possibly suffixed with additional qualifiers such as beta, rc, etc. Scope: any, null²</revision></minor></major>	

Table 2.2 Setup-related keys for PDF\_get/set\_value()

key	explanation
compress	Compression level from o=no compression, 1=best speed, etc. to 9=best compression. This parameter does not affect image data handled in passthrough mode. Default: 6. Scope: page, document
major minor revision <sup>1</sup>	Major, minor, or revision number of PDFlib, respectively. Scope: any, null <sup>2</sup>

Only for PDF\_get\_value()

<sup>1.</sup> Only for PDF\_get\_parameter() 2. May be called with a PDF \* argument of NULL or o

<sup>2.</sup> May be called with a PDF \* argument of NULL or o

Perl PHP resource PDF new()

C PDF \*PDF new(void)

Create a new PDFlib object.

Details This function creates a new PDFlib object, using PDFlib's internal default error handling and memory allocation routines.

A handle to a PDFlib object which is to be used in subsequent PDFlib calls. If this func-Returns tion doesn't succeed due to unavailable memory it will return NULL (in C) or throw an exception.

Scope null; this function starts object scope, and must always be paired with a matching PDF delete() call.

Bindings The data type used for the opaque PDFlib object handle varies among language bindings. This doesn't really affect PDFlib clients, since all they have to do is pass the PDF handle as the first argument to all functions.

> C: In order to load the PDFlib DLL dynamically at runtime use PDF new dl(). PDF new dl() will return a pointer to a PDFlib api structure filled with pointers to all PDFlib API functions. If the DLL cannot be loaded, or a mismatch of major or minor version number is detected, NULL will be returned.

> C++, Java, PHP 5: this function is not available since it is hidden in the PDFlib constructor.

C PDF \*PDF new2(void (\*errorhandler)(PDF \*p, int errortype, const char \*msq), void\* (\*allocproc)(PDF \*p, size t size, const char \*caller), void\* (\*reallocproc)(PDF \*p, void \*mem, size t size, const char \*caller), void (\*freeproc)(PDF \*p, void \*mem), void \*opaque)

Create a new PDFlib object with client-supplied error handling and memory allocation routines.

errorhandler Pointer to a user-supplied error-handling function. The error handler will be ignored in PDF\_TRY/PDF\_CATCH blocks.

*allocproc* Pointer to a user-supplied memory allocation function.

*reallocproc* Pointer to a user-supplied memory reallocation function.

**freeproc** Pointer to a user-supplied free function.

**opaque** Pointer to some user data which may be retrieved later with PDF qet opaque().

Returns A handle to a PDFlib object which is to be used in subsequent PDFlib calls. If this function doesn't succeed due to unavailable memory it will return NULL (in C) or throw an exception.

This function creates a new PDFlib object with client-supplied error handling and memory allocation routines. Unlike PDF new(), the caller may optionally supply own procedures for error handling and memory allocation. The function pointers for the error

handler, the memory procedures, or both may be NULL. PDFlib will use default routines in these cases. Either all three memory routines must be provided, or none.

null; this function starts object scope, and must always be paired with a matching PDF delete() call. No other PDFlib function with the same PDFlib object must be called after

calling this function.

C++: this function is indirectly available via the PDF constructor. Not all function arguments must be given since default values of NULL are supplied. All supplied functions must be »C« style functions, not C++ methods.

### Perl PHP PDF\_delete(resource p)

Bindings

C void PDF\_delete(PDF \*p)

Delete a PDFlib object and free all internal resources.

the complete sequence of PDF documents is done.

Details This function deletes a PDF object and frees all document-related PDFlib-internal resources. Although not necessarily required for single-document generation, deleting the PDF object is heavily recommended for all server applications when they are done producing PDF. This function must only be called once for a given PDF object. PDF delete() should also be called for cleanup when an exception occurred. PDF delete() itself is guaranteed to not throw any exception. If more than one PDF document will be generated it is not necessary to call PDF delete() after each document, but only when

*Scope* any; this function starts null scope, i.e. no more API function calls are allowed.

Bindings C: If the PDFlib DLL has been loaded dynamically at runtime with PDF new dl(), use *PDF delete dl()* to delete the PDFlib object.

C++: this function is indirectly available via the PDF destructor.

Java: this function is automatically called by the wrapper code. However, it can explicitly be called from client code in order to overcome shortcomings in Java's finalizer sys-

PHP: this function will automatically be called for the object-oriented PHP 5 interface when the PDFlib object goes out of scope.

### 2.3 Document Functions

C++ Java int begin\_document(String filename, String optlist)

Perl PHP int PDF begin document(resource p, string filename, string optlist)

C int PDF begin document(PDF \*p, const char \*filename, int len, const char \*optlist)

C++ void begin\_document\_callback(size\_t (\*writeproc) (PDF \*p, void \*data, size\_t size), string optlist)

C void PDF begin document callback(PDF \*p,

size\_t (\*writeproc) (PDF \*p, void \*data, size\_t size), const char \*optlist)

Create a new PDF document subject to various options.

**filename** (Name string, but Unicode file names are only supported on Windows) Absolute or relative name of the PDF output file to be generated. If *filename* is empty, the PDF document will be generated in memory instead of on file, and the generated PDF data must be fetched by the client with the PDF\_get\_buffer() function. The special file name »—« can be used for generating PDF on the stdout channel. On Windows it is OK to use UNC paths or mapped network drives.

*len* (C language binding only) Length of *filename* (in bytes) for UTF-16 strings. If *len=o* a null-terminated string must be provided.

**writeproc** (Only for C and C++) C callback function which will be called by PDFlib in order to submit (portions of) the generated PDF data.

optlist An option list specifying document options according to Table 2.3. Options specified in PDF\_end\_document() have precedence over identical options specified in PDF\_begin\_document(). The following options can be used: attachments, autoxmp, compatibility, destination, errorpolicy, flush, groups, hypertextencoding, inmemory, labels, lang, linearize, masterpassword, metadata, moddate, openmode, optimize, pagelayout, pdfa, pdfx, permissions, recordsize, search, tagged, tempdirname, tempfilenames, uri, userpassword, viewerpreferences

Returns -1 (in PHP: o) on error, and 1 otherwise. If *filename* is empty this function will always succeed, and never return the -1 (in PHP: o) error value.

Details This function creates a new PDF file using the supplied *filename*. PDFlib will attempt to open a file with the given name, and close the file when the PDF document is finished.

PDF\_begin\_document\_callback() opens a new PDF document in memory, without
writing to a disk file. The callback function supplied as writeproc must return the number of bytes written. If the return value doesn't match the size argument supplied by
PDFlib, an exception will be thrown. The frequency of writeproc calls is configurable
with the flush option.

*Scope object;* this function starts *document* scope if the file could successfully be opened, and must always be paired with a matching *PDF\_end\_document()* call.

Bindings C, C++, Java, JScript: take care of properly escaping the backslash path separator. For example, the following denotes a file on a network drive: \\\\malik\\rp\\foo.pdf.

PDF\_begin\_document\_callback() is only available in C and C++. The supplied writeproc must be a C-style function, not a C++ method.

C++ Java void end document(String optlist)

Perl PHP PDF end document(resource p, string optlist)

C void PDF end document(PDF \*p, const char \*optlist)

Close the generated PDF document and apply various options.

optlist An option list specifying document options according to Table 2.3. Options specified in PDF end document() have precedence over identical options specified in PDF begin document(). The following options can be used:

action, attachmentpassword, attachments, autoxmp, destination, destname, hypertextencoding, labels, metadata, moddate, openmode, pagelayout, search, uri, viewerpreferences

#### Details

This function finishes the generated PDF document, frees all document-related resources, and closes the output file if the PDF document has been opened with PDF begin document(). This function must be called when the client is done generating pages, regardless of the method used to open the PDF document.

When the document was generated in memory (as opposed to on file), the document buffer will still be kept after this function is called (so that it can be fetched with PDF get buffer()), and will be freed in the next call to PDF begin document(), or when the PDFlib object goes out of scope in PDF delete().

Scope document; this function terminates document scope, and must always be paired with a matching call to one of PDF begin document() or PDF begin document callback().

Table 2.3 Document options for PDF begin document() and PDF end document()

option	description
action <sup>1</sup>	(Action list; not allowed for PDF/A) List of document actions for one or more of the following events. Default: empty list.
	<b>open</b> Actions to be performed when the document is opened. Due to the execution order in Acrobat document-level JavaScript must not be used for open actions.
	didprint/didsave/willclose/willprint/willsave
	. (PDF 1.4) JavaScript actions to be performed after printing/after saving/before closing/before printing/ before saving the document.
attachment- password <sup>2</sup>	(String; PDF 1.6; will be ignored if userpassword or masterpassword are set) File attachments will be encrypted using the supplied string as password. The rest of the document will not be encrypted.
attachments	(List of option lists) Specifies document-level file attachments (as opposed to attachment annotations which are bound to a particular location on a page). It is ok to supply file attachments both in PDF_begin_document() and PDF_end_document(). Supported options:  filename (Name string; required) Name of the file. UTF-16 file names are supported.  description (Hypertext string; PDF 1.6) Descriptive text associated with the file.
autoxmp	(Boolean; will be forced to true in PDF/A mode) If true, PDFlib will create XMP document metadata from document info fields (see Section 12.2, »XMP Metadata«, page 163). Default: false
compatibility <sup>2</sup>	(Keyword) Set the document's PDF version to one of the strings 1.3, 1.4, 1.5, 1.6, or 1.7 for Acrobat 4, 5, 6, 7, or 8. This option will be ignored if one of the pdfx or pdfa options is used. Default: 1.6
destination	(Option list; will be ignored if an open action has been specified) An option list specifying the document open action according to Table 10.3.
destname <sup>1</sup>	(Hypertext string; will be ignored if the destination option has been specified) The name of a destination which has been defined with PDF_add_nameddest(), and will be used as the document open action.
errorpolicy <sup>2</sup>	(Keyword) Controls the behavior in case of an error (see Section 2.6, »Exception Handling«, page 30)

Table 2.3 Document options for PDF begin document() and PDF end document()

option	description	
flush²	(Keyword; only for PDF_begin_document_callback()) Set the flushing strategy. Default: page.  none flush only once at the end of the document  page flush at the end of each page  content flush after all fonts, images, file attachments, and pages  heavy always flush when the internal 64 KB document buffer is full	
groups <sup>2</sup>	(List of strings) Define the names and ordering of the page groups used in the document. Page groups keep pages together (useful e.g. for attaching page labels); pages can be assigned to one of the page groups defined in the document, and referenced within the respective group. If page groups are define for a document, all pages must be a assigned to a page group.	
hypertext- encoding	(Keyword) Specifies the encoding for the destname option (see PDFlib Tutorial). An empty string is equivelent to unicode. Default: value of the global hypertextencoding parameter.	
inmemory <sup>2</sup>	(Boolean; not for PDF_begin_document_callback()) If true and the linearize or optimize option is true as well, PDFlib will not create any tempory files for linearization, but will process the file in memory. This can result in tremendous performance gains on some systems (especially MVS), but requires memory twice the size of the document. If false, a temporary file will be created for linearization and optimization. Default: false	
labels	(List of option lists) A list containing one or more option lists according to Table 2.4 specifying symbolic page names. The page name will be displayed as a page label (instead of the page number) in Acrobat's status line. The combination of style/prefix/start values must be unique within a document. Default: none	
lang²	(String; required if tagged=true) Set the natural language of the document as a two-character ISO 639 language code (examples: DE, EN, FR, JA), optionally followed by a hyphen and a two-character ISO 3166 country code (examples: EN-US, EN-GB, ES-MX). Case is not significant.  The language specification can be overridden for individual items on all levels of the structure tree, but must be set initially for the document as a whole.	
linearize <sup>2</sup>	(Boolean; not for PDF_begin_document_callback()) If true, the output document will be linearized. On MVS systems this option cannot be combined with in-core generation (i.e. an empty filename). Default: false	
master- password <sup>2</sup>	(String; not for PDF/A and PDF/X) The master password for the document. If it is empty no master password will be applied. Default: empty	
metadata	(Option list; PDF 1.4) Supply document metadata (see Section 12.2, »XMP Metadata«, page 163)	
moddate	(Boolean) If true, the ModDate (modification date) document info key will be created for compliance with some preflight tools. Default: false	
openmode	(Keyword) Set the appearance when the document is opened. Default: bookmarks if the document contains any bookmarks, otherwise none.  none Open with no additional panel visible.  bookmarks Open with the bookmark panel visible.  thumbnails Open with the thumbnail panel visible.  fullscreen Open in fullscreen mode (does not work in the browser).  layers (PDF 1.5) Open with the layer panel visible.  attachments (PDF 1.6) Open with the attachments panel visible.	
optimize²	(Boolean) If true, the output document will be optimized in a separate pass after generating it. Optimization reduces file size by eliminating redundant duplicate objects. On MVS systems this option cannot be combined with in-core generation (i.e. an empty filename). Default: false	

Table 2.3 Document options for PDF begin document() and PDF end document()

Table 2.3 Docu	ent options for PDF_begin_document() and PDF_end_document()	
option	description	
pagelayout	Keyword) The page layout to be used when the document is opened. Default: default.  The default setting of the Acrobat viewer.  Display one page at a time.  Display the pages continously in one column.  Display the pages in two columns, odd pages on the left.  Display the pages in two columns, odd pages on the right  twopageleft (PDF 1.5) Display the pages two at a time, with odd-numbered pages on the right.  Weypageright (PDF 1.5) Display the pages two at a time, with odd-numbered pages on the right.	
pdfa²	Keyword) Set the PDF/A conformance level to one of PDF/A-1a:2005, PDF/A-1b:2005, or none. The value PDF/A-1a:2005, will automatically enable Tagged PDF mode. Default: none	
pdfx <sup>2</sup>	(Keyword) Set the PDF/X conformance level to one of PDF/X-1a:2001, PDF/X-1a:2003, PDF/X-2:2003, PDF/X-3:2002, PDF/X-3:2003, or none. Default: none	
permissions <sup>2</sup>	Keyword list; not for PDF/A and PDF/X) The access permission list for the output document. It contains any number of the following keywords (default: empty):  noprint Acrobat will prevent printing the file.  nohiresprint(PDF 1.4) Acrobat will prevent high-resolution printing. If noprint isn't set, printing is restricted to the "print as image" feature which prints a low-resolution rendition of the page.  nomodify Acrobat will prevent editing or cropping pages and creating or changing form fields.  noassemble (PDF 1.4; implies nomodify) Acrobat will prevent inserting, deleting, or rotating pages and creating bookmarks and thumbnails.  noannots Acrobat will prevent creating or changing annotations and form fields.  noforms (PDF 1.4; implies nomodify and noannots) Acrobat will prevent form field filling.  Acrobat will prevent copying and extracting text or graphics; the accessibility interface will be controlled by noaccessible.  noaccessible(PDF 1.4) Acrobat will prevent extracting text or graphics for accessibility purposes (such as a screenreader program).  plainmetadata  (PDF 1.5) Keep XMP document metadata unencrypted even for encrypted documents.	
recordsize <sup>2</sup>	(Integer; MVS only) The record size of the output file, and any temporary file which may have to be created for the linearize and optimize options. Default: o (unblocked output)	
search	Option list) Instruct Acrobat to attach a search index when opening the document. The following suboptions are supported:  filename (Name string; required) The name of a file containing a search index. The file name of the index may be relative to the document, but the user is responsible for supplying correct index file names.  Indextype (Name string) The type of the index; must be PDX for Acrobat. Default: PDX	
tagged <sup>2</sup>	Boolean; PDF 1.4) If true, generate Tagged PDF output. Proper structure information must be provided by the client in Tagged PDF mode (see Section 12.3, »Tagged PDF«, page 165). If the pdfa option has the value »PDF/A-1a:2005« this option will automatically be forced to true. Default: false	
tempdirname <sup>2</sup>	String; not for PDF_begin_document_callback()) Name of a directory where temporary files required for the linearize and optimize options will be created. If empty, PDFlib will generate temporary files in the current directory. This option will be ignored if the tempfilenames option has been supplied. Default: empty	

Table 2.3 Document options for PDF\_begin\_document() and PDF\_end\_document()

option	description
temp- filenames <sup>2</sup>	(List of two strings; only on MVS and for PDF_begin_document()) Full file names for two temporary files required for the linearize and optimize options. If empty, PDFlib will generate unique temporary file names. The user is responsible for deleting the temporary files after PDF_end_document(). If this option is supplied the filename parameter must not be empty. Default: empty
uri	(String) Set the document's base URL. This is useful when a document with relative Web links to other documents is moved to a different location. Setting the base URL to the »old« location makes sure that relative links will still work. Default: none
user- password <sup>2</sup>	(String; not for PDF/A and PDF/X) The user password for the document. If it is empty no user password will be applied. Default: empty
viewer- preferences	(Option list) Option list specifying various viewer preferences according to Table 2.5. Default: empty

Table 2.4 Suboptions for the labels option in PDF\_begin/end\_document() and label option in PDF\_begin/end\_page\_ext()

	ptions for the tabets option in 1 br_begin/ena_aocament() and tabet option in 1 br_begin/ena_page_ext			
option	description			
group	(String; only for PDF_begin_document(); required if the document uses page groups, but not allowed otherwise) The label will be applied to all pages in the specified group and all pages in all subsequent groups until a new label is applied. The group name must have been defined with the groups option in PDF_begin_document().			
hypertext- encoding	(Keyword) Specifies the encoding for the prefix option. An empty string is equivalent to unicode. Default: value of the global hypertextencoding parameter.			
pagenumber	(Integer; only for PDF_end_document(); required if the document does not use page groups, but not allowed otherwise) The label will be applied to the specified page and subsequent pages until a new label is applied.			
prefix	(Hypertext string) The label prefix for all labels in the range. Default: none			
start	(Integer >= 1) Numeric value for the first label in the range. Subsequent pages in the range will be numbered sequentially starting with this value. Default: 1			
style	(Keyword) The numbering style to be used. Default: none.  none no page number; labels will only consist of the prefix.  D decimal arabic numerals (1, 2, 3,)  R uppercase roman numerals (I, II, III,)  r lowercase roman numerals (i, ii, iii,)  A uppercase letters (A, B, C,, AA, BB, CC,)  a lowercase letters (a, b, c,, aa, bb, cc,)			

Only for PDF\_end\_document()
 Only for PDF\_begin\_document() and PDF\_begin\_document\_callback()

Table 2.5 Suboptions for the viewerpreferences option in PDF begin document() and PDF end document() option description (Boolean) Specifies whether to position the document's window in the center of the screen. Default: centerwindow direction (Keyword) The reading order of the document, which affects the scroll ordering in double-page view (default l2r): 12r Left to right rzl Right to left (including vertical writing systems) displaydoctitle (Boolean) Specifies whether to display the Title document info field in Acrobat's title bar (true) or the file name (false). Default: false fitwindow (Boolean) Specifies whether to resize the document's window to the size of the first page. Default: false hidemenubar (Boolean) Specifies whether to hide Acrobat's menu bar. Default: false hidetoolbar (Boolean) Specifies whether to hide Acrobat's tool bars. Acrobat 5 ignores this setting when viewing PDFs in a browser. Default: false hidewindowui (Boolean) Specifies whether to hide Acrobat's window controls. Default: false (Keyword; only relevant if the openmode option is set to fullscreen) Specifies how to display the docunonfullscreenment on exiting full-screen mode. Default: none. pagemode bookmarks display page and bookmark pane thumbnails display page and thumbnail pane layers display page and layer pane none display page only (Keyword; PDF 1.6) Page scaling option to be selected when a print dialog is presented for the document printscaling (default: appdefault): No page scaling; this may be useful for printing page contents at their exact sizes. appdefault Use the current print scaling as specified in Acrobat. (Keyword; PDF/X: only media and bleed are allowed) The type of the page boundary box representing the printarea printclip area of a page to be displayed or clipped when viewing the document on screen or printing it. Acrobat ig-

viewarea viewclip

nores this setting, but it may be useful for other applications. Default: crop.

art Use the ArtBox bleed Use the BleedBox crop Use the CropBox media Use the MediaBox trim Use the TrimBox

C++ const char \*get\_buffer(long \*size)

Java byte[] get\_buffer()

Perl PHP string PDF get buffer(resource p)

C const char \* PDF\_get\_buffer(PDF \*p, long \*size)

Get the contents of the PDF output buffer.

**size** (C and C++ language bindings only) C-style pointer to a memory location where the length of the returned data in bytes will be stored.

A buffer full of binary PDF data for consumption by the client. It returns a language-specific data type for binary data according to Table 1.1. The returned buffer must be used by the client before calling any other PDFlib function. Remember to copy the data if you want to use it while calling other PDFlib functions (in particular, before calling PDF\_create\_pvf() to create a PVF file containing the data).

retch the full or partial buffer containing the generated PDF data. If this function is called between page descriptions, it will return the PDF data generated so far. If generating PDF into memory, this function must at least be called after PDF\_end\_document(), and will return the remainder of the PDF document. It can be called earlier to fetch partial document data. If there is only a single call to this function which happens after PDF\_end\_document() the returned buffer is guaranteed to contain the complete PDF document in a contiguous buffer.

Since PDF output contains binary characters, client software must be prepared to accept non-printable characters including null values.

ope object, document (in other words: after PDF\_end\_page\_ext() and before PDF\_begin\_page\_ext(), or after PDF\_end\_document() and before PDF\_delete(). This function can only be used if an empty filename has been supplied to PDF\_begin\_document().

If the *linearize* option in *PDF\_begin\_document()* has been set to *true*, the scope is restricted to *object*, i.e. this function can only be called after *PDF\_end\_document()*.

Bindings C and C++: the size parameter is only used for C and C++ clients.

Other bindings: an object of appropriate length will be returned, and the *size* parameter must be omitted.

### 2.4 Page Functions

Table 2.6 and Table 2.7 list relevant parameter and value key names for this section (see Section 2.1, »Parameter Handling«, page 11).

Table 2.6 Page-related keys for PDF\_get/set\_parameter()

key	explanation
topdown	If true, the origin of the coordinate system at the beginning of a page, pattern, or template will be assumed in the top left corner of the page, and y coordinates will increase downwards; otherwise the default coordinate system will be used. See PDFlib Tutorial for details. Scope: document. Default: false

Table 2.7 Page-related keys for PDF\_get/set\_value()

key	explanation
pagewidth pageheight	Get the page size of the current page (dimensions of the MediaBox). Scope: page, path

C++ Java void begin\_page\_ext(double width, double height, String optlist)

Perl PHP PDF begin page ext(resource p, float width, float height, string optlist)

C void PDF\_begin\_page\_ext(PDF \*p, double width, double height, const char \*optlist)

Add a new page to the document and specify various options.

width, height The width and height parameters are the dimensions of the new page in points (or user units, if the userunit option has been specified). They can be overridden by the options with the same name (the dummy value o can be used for the parameters in this case). A list of commonly used page formats can be found in Table 2.8. See also Table 2.9 for more details (options width and height).

Table 2.8 Common standard page size dimensions in points<sup>1</sup>

format	width	height	format	width	height	format	width	height
ao	2380	3368	a4	595	842	letter	612	792
a1	1684	2380	a5	421	595	legal	612	1008
a2	1190	1684	a6	297	421	ledger	1224	792
аз	842	1190	a5	501	709	11X17	792	1224

<sup>1.</sup> More information about ISO, Japanese, and U.S. standard formats can be found at the following URLs: home.inter.net/eds/paper/papersize.html, www.cl.cam.ac.uk/~mgk25/iso-paper.html

**optlist** An option list according to Table 2.9. These options have lower priority than identical options specified in PDF\_end\_page\_ext(). The following options can be used: action, artbox, bleedbox, cropbox, defaultcmyk, defaultgray, defaultrgb, duration, group, height, label, mediabox, metadata, pagenumber, rotate, separationinfo, taborder, topdown, transition, trimbox, userunit, width

Details This function will reset all text, graphics, and color state parameters for the new page to their defaults.

Scope document; this function starts page scope, and must always be paired with a matching PDF\_end\_page\_ext() call.

C++ Java void end page ext(String optlist)

Perl PHP PDF\_end\_page\_ext(resource p, string optlist)

C void PDF\_end\_page\_ext(PDF \*p, const char \*optlist)

Finish a page and apply various options.

optlist An option list according to Table 2.9. Options specified in PDF end page ext() have priority over identical options specified in PDF begin page ext(). The following options can be used:

action, artbox, bleedbox, cropbox, defaultcmyk, defaultgray, defaultrgb, duration, group, height, label, mediabox, metadata, rotate, taborder, transition, trimbox, userunit, width

Scope page; this function terminates page scope, and must always be paired with a matching PDF begin page ext() call.

Table 2.9 Options for PDF begin page ext() and PDF end page ext()

option	description
action	(Action list) List of page actions for one or more of the following events (default: empty list):  open Actions to be performed when the page is opened.  close Actions to be performed when the page is closed.
artbox bleedbox cropbox	(Rectangle) Change the page box parameters for the current page. The coordinates are specified in the default coordinate system. Default: no box entries
defaultgray defaultrgb defaultcmyk	(ICC handle) Set a default gray, RGB, or CMYK color space for the page according to the supplied profile handle.
duration	(Float) Set the page display duration in seconds for the current page if openmode=fullscreen (see Table 2.3). Default: 1
group¹	(String; required if the document uses page groups, but not allowed otherwise) Name of the page group to which the page will belong. This name can be used to keep pages together in a page group and to address pages with PDF_resume_page(). The group name must have been defined with the groups option in PDF_begin_document().
height	(Float or keyword; not allowed if the topdown option or parameter is true) The dimensions of the new page in points (or user units, if the userunit option has been specified). In order to produce landscape pages use width > height or the rotate option. PDFlib uses width and height to construct the page's MediaBox, but the MediaBox can also explicitly be set using the mediabox option. The width and height options will override the parameters with the same name.  The following symbolic page size names can be used as keywords by appending .width or .height (e.g. a4.width, a4.height):  a0, a1, a2, a3, a4, a5, a6, b5, letter, legal, ledger, 11x17
label	(Option list) An option list according to Table 2.4 specifying symbolic page names. The page name will be displayed as a page label (instead of the page number) in Acrobat's status line. The specified numbering scheme will be used for the current and subsequent pages until it is changed again. The combination of style/prefix/start values must be unique within a document.

Table 2.9 Options for PDF\_begin\_page\_ext() and PDF\_end\_page\_ext()

Tubic 2.9 Optio	ons for the _begin_page_ext() and the _ena_page_ext()		
option	description		
mediabox	(Rectangle; not allowed if the topdown option or parameter is true) Change the MediaBox for the current page. The coordinates are specified in the default coordinate system. By default, the MediaBox will be created by using the width and height parameters. The mediabox option will override the width and height options and parameters.		
metadata	(Option list; PDF 1.4) Supply metadata for the page (see Section 12.2, »XMP Metadata«, page 163)		
pagenumber <sup>1</sup>	(Integer) If this option is specified with a value n, the page will be inserted before the existing page n within the page group specified in the group option (or the document if the document doesn't use page groups). If this option is not specified the page will be inserted at the end of the group.		
rotate	(Integer) The page rotation value. The rotation will affect page display, but does not modify the coordinate system. Possible values are 0, 90, 180, 270. Default: 0		
separation- info¹	(Option list) An option list containing color separation details for the current page. This will be ignored in Acrobat, but may be useful in third-party software for identifying and correctly previewing separated pages in a preseparated workflow:		
	pages (Integer; required for the first page of a set of separation pages, but not allowed for subsequent pages of the same set) The number of pages which belong to the same set of separation pages comprising the color data for a single composite page. All pages in the set must appear sequentially in the file.		
	<b>spotname</b> (String; required unless spotcolor has been supplied) The name of the colorant for the current page.		
	<b>spotcolor</b> (Spot color handle) A color handle describing the colorant for the current page.		
taborder	(Keyword; PDF 1.5) Keyword specifying the tab order for form fields and annotations on the page (Default: none):		
	<b>column</b> Annotations are visited column by column from top to bottom, where columns are ordered as specified by the direction suboption of the viewerpreferences option of PDF_begin/end_document().		
	none The tab order is unspecified.		
	<b>structure</b> Annotations are visited in the order in which they appear in the structure tree. The order for annotations that are not included in the structure tree is unspecified.		
	row Annotations are visited row by row starting at the topmost row, where the direction within a row is as specified by the direction suboption of the viewerpreferences option of PDF_begin/end_document().		
topdown <sup>1</sup>	(Boolean) If true, the origin of the coordinate system at the beginning of the page will be assumed in the top left corner of the page, and y coordinates will increase downwards; otherwise the default coordinate system will be used. Default: false		

Table 2.9 Options for PDF\_begin\_page\_ext() and PDF\_end\_page\_ext()

option	descriptio	n
transition	useful wh	) Set the page transition for the current page in order to achieve special effects which may be nen displaying the PDF in Acrobat's fullscreen mode as presentations if openmode=fullscreen 2.3). Default: replace
	split	Two lines sweeping across the screen reveal the page
	blinds	Multiple lines sweeping across the screen reveal the page
	box	A box reveals the page
	wipe	A single line sweeping across the screen reveals the page
	dissolve	The old page dissolves to reveal the page
	glitter	The dissolve effect moves from one screen edge to another
	replace	The old page is simply replaced by the new page
	fly	(PDF 1.5) The new page flies into the old page.
	push	(PDF 1.5) The new page pushes the old page off the screen
	cover	(PDF 1.5) The new page slides on to the screen and covers the old page.
	uncover	(PDF 1.5) The old page slides off the screen and uncovers the new page.
	fade	(PDF 1.5) The new page gradually becomes visible through the old one.
trimbox		e) Specify the TrimBox for the current page. The coordinates are specified in the default coordi em. Default: no TrimBox entry
userunit	one of the	keyword; PDF 1.6) A number in the range 175 000 specifying the size of a user unit in points, o e keywords mm, cm, or m which scales to the respective unit. User units don't change the actual tents; they are only a hint to Acrobat which is used when printing the page or using the mea- tools. Default: 1 (i.e. one unit is one point)
width	(Float or k	keyword; not allowed if the topdown option or parameter is true) See height option above.

Only for PDF\_begin\_page\_ext()

C++ Java void suspend\_page(String optlist)

Perl PHP PDF\_suspend\_page(resource p, string optlist)

C void PDF\_suspend\_page(PDF \*p, const char \*optlist)

Suspend the current page so that it can later be resumed.

*optlist* An option list for future use.

Details The full state of the current page (graphics, color, text, etc.) will be saved internally. It can later be resumed with PDF\_resume\_page() to add more content. Suspended pages

must be resumed before they can be closed.

Scope page; this function starts document scope, and must always be paired with a matching

*PDF resume page()* call. This function must not be used in Tagged PDF mode.

C++ Java void resume\_page(String optlist)

Perl PHP PDF\_resume\_page(resource p, string optlist)

C void PDF\_resume\_page(PDF \*p, const char \*optlist)

Resume a page to add more content to it.

*optlist* An option list according to Table 2.10. The following options can be used:

group, pagenumber

Details The page must have been suspended with PDF\_suspend\_page(). It will be opened again so that more content can be added. All suspended pages must be resumed before they can be closed, even if no more content has been added.

Scope document; this function starts page scope, and must always be paired with a matching PDF\_suspend\_page() call.

Table 2.10 Options for PDF\_resume\_page()

option	description
group	(String; required if the document uses page groups, but not allowed otherwise) Name of the page group of the resumed page. The group name must have been defined with the groups option in PDF_begin_document().
pagenumber	(Integer) If this option is supplied, the page with the specified number within the page group chosen in the group option (or in the document if the document doesn't use page groups) will be resumed. If this option is missing the last page in the group will be resumed.

### 2.5 PDFlib Virtual File System (PVF)

C++ void create pvf(string filename, const void \*data, size t size, string optlist)

void create pvf(String filename, byte[] data, String optlist)

Perl PHP PDF\_create\_pvf(resource p, string filename, string data, string optlist)

void PDF create pvf(PDF \*p,

const char \*filename, int len, const void \*data, size t size, const char \*optlist)

Create a named virtual read-only file from data provided in memory.

*filename* (Name string) The name of the virtual file. This is an arbitrary string which can later be used to refer to the virtual file in other PDFlib calls.

*len* (C language binding only) Length of *filename* (in bytes) for UTF-16 strings. If *len=o* a null-terminated string must be provided.

data A reference to the data for the virtual file. In C and C++ this is a pointer to a memory location. In Java this is a byte array. In Perl, Python, and PHP this is a string.

size (C and C++ only) The length in bytes of the memory block containing the data.

optlist An option list according to Table 2.11. The following options can be used: copy

Details The virtual file name can be supplied to any API function which uses input files (virtual files cannot be used for the generated PDF output; use an empty file name in PDF begin document() to achieve this). Some of these functions may set a lock on the virtual file until the data is no longer needed. Virtual files will be kept in memory until they are deleted explicitly with PDF delete pvf(), or automatically in PDF delete().

Each PDFlib object will maintain its own set of PVF files. Virtual files cannot be shared among different PDFlib objects, but they can be used for creating multiple documents with the same PDFlib object. Multiple threads working with separate PDFlib objects do not need to synchronize PVF use. If *filename* refers to an existing virtual file an exception will be thrown. This function does not check whether *filename* is already in use for a regular disk file.

Unless the *copy* option has been supplied, the caller must not modify or free (delete) the supplied data before a corresponding successful call to PDF delete pvf(). Not obeying to this rule will most likely result in a crash.

Scope any

Table 2.11 Options for PDF create pvf()

option	description
сору	(Boolean) PDFlib will immediately create an internal copy of the supplied data. In this case the caller may dispose of the supplied data immediately after this call. The copy option will automatically be set to true in the COM, .NET, and Java bindings (default for other bindings: false). In other language bindings the data will not be copied unless the copy option is supplied.

C++ Java int delete pvf(String filename)

Perl PHP int PDF delete pvf(resource p, string filename)

C int PDF delete pvf(PDF \*p, const char \*filename, int len)

Delete a named virtual file and free its data structures (but not the contents).

**filename** (Name string) The name of the virtual file as supplied to PDF create pvf().

*len* (C language binding only) Length of *filename* (in bytes) for UTF-16 strings. If *len=o* a null-terminated string must be provided.

Returns -1 (in PHP: 0) if the corresponding virtual file exists but is locked, and 1 otherwise.

Details If the file isn't locked, PDFlib will immediately delete the data structures associated with filename. If filename does not refer to a valid virtual file this function will silently do nothing. After successfully calling this function *filename* may be reused. All virtual files will automatically be deleted in PDF delete().

The detailed semantics depend on whether or not the copy option has been supplied to the corresponding call to PDF create pvf(): If the copy option has been supplied, both the administrative data structures for the file and the actual file contents (data) will be freed; otherwise, the contents will not be freed, since the client is supposed to do so.

Scope any

## 2.6 Exception Handling

Table 2.12 lists relevant parameter key names for this section (see Section 2.1, »Parameter Handling«, page 11).

Table 2.12 Exception-related keys for PDF get/set parameter()

	tion related helps for rest general parameter (r)
key	explanation
errorpolicy	(Keyword) Controls the behavior of various functions in case of an error. This setting can be overridden be the exroxpolicy option of many functions, and serves as default for the option with the same name. Supported keywords (default: legacy; scope: any):
	legacy The behavior of the functions is the same as in PDFlib 6 (controlled by various *warning parameters and options which are deprecated in PDFlib 7). This setting provides compatibility for applications which have been developed with PDFlib 6 or older.
	return If an error occurs the function will return. Functions which can return an error code (e.g. PD. load_image()) will return -1 (in PHP: o). Application developers must check the return value against -1 (in PHP: o) in order to detect error situations. In case of an error a detailed description of the problem can be queried with PDF_get_errmsg(). All *warning parameter. and options will be ignored. This setting is recommended for new applications, and for bringing existing applications up to date.
	<b>exception</b> If an error occurs, the function will throw an exception. The (partial) PDF output document will be unusable.
warning	Deprecated; warnings no longer trigger exceptions, but are only accessible via logging (see Section 2.7, »Logging«, page 32)

C++ Java int get\_errnum()

Perl PHP int PDF\_get\_errnum(resource p)

C int PDF\_get\_errnum(PDF \*p)

Get the number of the last thrown exception or the reason for a failed function call.

Returns The number of an exception, or the reason code of the most recently called function which failed with an error code.

Scope Between an exception thrown by PDFlib and the death of the PDFlib object. Alternatively, this function may be called after a function returned a -1 (in PHP: 0) error code, but before calling any other function except those listed in this section.

Bindings In C++, Java, and PHP 5 this function is also available as get\_errnum() in the PDFlibException object.

C++ Java String get\_errmsg()

Perl PHP string PDF\_get\_errmsg(resource p)

C const char \*PDF\_get\_errmsg(PDF \*p)

Get the text of the last thrown exception or the reason for a failed function call.

Returns Text containing the description of the last exception thrown, or the reason why the most recently called function failed with an error code.

Scope Between an exception thrown by PDFlib and the death of the PDFlib object. Alternatively, this function may be called after a function returned a -1 (in PHP: o) error code, but before calling any other function except those listed in this section.

Bindings In C++, Java, and PHP 5 this function is also available as get\_errmsg() in the PDFlibException object.

### C++ Java String get\_apiname()

Perl PHP string PDF\_get\_apiname(resource p)

C const char \*PDF\_get\_apiname(PDF \*p)

Get the name of the API function which threw the last exception or failed.

Returns The name of the function which threw an exception, or the name of the most recently called function which failed with an error code.

Scope Between an exception thrown by PDFlib and the death of the PDFlib object. Alternatively, this function may be called after a function returned a -1 (in PHP: o) error code, but before calling any other function except those listed in this section.

Bindings In C++, Java, and PHP 5 this function is also available as get\_apiname() in the PDFlibException object.

### C++ void \*get\_opaque()

C void \*PDF\_get\_opaque(PDF \*p)

Fetch the opaque application pointer stored in PDFlib.

Returns The opaque application pointer stored in PDFlib which has been supplied in the call to PDF new2().

Details PDFlib never touches the opaque pointer, but supplies it unchanged to the client. This may be used in multi-threaded applications for storing private thread-specific data within the PDFlib object. It is especially useful for thread-specific exception handling.

Scope any

Bindings Only available in the C and C++ bindings.

### 2.7 Logging

The logging feature can be used to trace API calls. The contents of the log file may be useful for debugging purposes, or may be requested by PDFlib GmbH support. Table 2.13 lists the parameter key names for the logging feature (see Section 2.1, »Parameter Handling«, page 11).

Table 2.13 Logging-related keys for PDF\_set\_parameter()

key	explanation
logging	Option list with logging options according to Table 2.14
logmsg	String which will be copied to the log file

The logging options can be supplied in the following ways:

- ► As an option list for the *logging* option of *PDF\_set\_parameter()*, e.g.:
  - p.set\_parameter("logging", "filename=debug.log remove")
- ► In an environment variable called *PDFLIBLOGGING*. Doing so will activate the log output starting with the very first call to one of the API functions.

Table 2.14 Options for the logging parameter

key	explanation		
(empty list)	Enable log output		
disable	(Boolean) Disable logging output		
enable	(Boolean) Enable logging output		
filename	(String) Name of the log file (stdout and stderr will be recognized as special names). Output will be appended to any existing contents. Default: pdflog on MVS  PDFlib.log on Mac and iSeries \PDFlib.log on Windows /tmp/PDFlib.log on all other systems  The log file name can alternatively be supplied in an environment variable called PDFLIBLOGFILE.		
flush	(Boolean) If true, the log file will be closed after each output, and reopened for the next output to make sure that the output will actually be flushed. This may be useful when chasing program crashes where the log file is truncated, but significantly slows down processing. If false, the log file will be opened only once. Default: true		
remove	(Boolean) If true, an existing log file will be deleted before writing new output. Default: false		
stringlimit	(Integer) Limit for the number of characters per line, or o for unlimited. Default: o		

Table 2.14 Options for the logging parameter

nuble 2.14 Options for the logging purumeter							
key	explanatio	explanation					
classes	(Option list) List containing options of type integer, where each option describes a logging class are corresponding value describes the granularity level. Level o disables a logging class, positive number able a class. Increasing levels provide more and more detailed output. The following options are preferable: {api=1 warning=1}):						
	api	Log all API calls with their function parameters and results. If api=2 a timestamp will be created in front of all API trace lines.					
	filesearch	Log all attempts related to locating files via SearchPath or PVF.					
	resource	Log all attempts at locating resources via Windows registry, UPR definitions as well as the results of the resource search.					
	user	User-specified logging output supplied with the logmsg parameter.					
	warning	Log all PDFlib warnings, i.e. error conditions which can be ignored or fixed internally. If warning=2 messages from functions which do not throw any exception, but hook up the message text for retrieval via PDF_get_errmsg(), and the reason for all failed attempts at opening a file (searching for a file in searchpath) will also be logged.					

# **3 Text Functions**

### 3.1 Font Handling

Table 3.1 and Table 3.2 list relevant parameter and value key names for this section (see Section 2.1, »Parameter Handling«, page 11).

Table 3.1 Font-related keys for PDF get/set parameter()

#### key and explanation

#### Encoding, FontAFM, FontPFM, FontOutline, HostFont

The corresponding resource file line as it would appear for the respective category in a UPR file. Multiple calls add new entries to the internal list. (See also resourcefile in Table 2.1.) Scope: any

#### fontwarning

Deprecated, use errorpolicy

ascenderfaked, capheightfaked, descenderfaked, fontencoding, fontname, fontstyle, xheightfaked Deprecated, use PDF\_info\_font().

#### autocidfont, autosubsetting, unicodemap

Deprecated, use the corresponding option in PDF load font().

Table 3.2 Font-related keys for PDF\_get/set\_value()

#### key and explanation

fontmaxcode, capheight, ascender, descender, xheight, monospace

Deprecated, use PDF\_info\_font().

#### subsetlimit, subsetminsize

Deprecated, use the corresponding option in PDF load font().

C++ Java int load\_font(String fontname, String encoding, String optlist)

#### Perl PHP

int PDF\_load\_font(resource p, string fontname, string encoding, string optlist)

Search for a font and prepare it for later use.

**fontname** (Name string) The real or alias name of the font. It will be used to find font data. Case is significant.

C int PDF\_load\_font(PDF \*p, const char \*fontname, int len, const char \*encoding, const char \*optlist)

*len* (C language binding only) Length of *fontname* in bytes for UTF-16 strings. If *len* = 0 a null-terminated string must be provided.

**encoding** The encoding to be used with the font (case is significant):

- ► unicode for Unicode-based addressing;
- ► one of the predefined 8-bit encodings winansi, macroman, macroman apple, ebcdic, ebcdic\_37, pdfdoc, iso8859-X, cpXXXX, or U+XXXX;
- host or auto for an automatically selected encoding;
- ► the name of a user-defined encoding loaded from file or defined via PDF encoding set char();

- ► cp932, cp936, cp949, or cp950 for CJK codepages (on Windows the system code pages will be used; on all other systems the corresponding CMaps must be available);
- qlyphid for glyph id addressing;
- ► builtin to select the font's internal encoding (mostly for symbolic fonts);
- ► the name of a standard CMap;
- ► Identity-H or Identity-V for CID addressing with standard CJK fonts and OpenType CID fonts; 2 bytes in native byte ordering must be supplied per glyph; these encodings are mainly useful for creating CJK character collection tables;
- an encoding name known to the operating system (not available on all platforms).

The encoding must be compatible with the chosen font. Table 3.3 details the allowed combinations of encodings and font types.

Table 3.3 Allowed encodings for different font types

font format	unicode	8-bit encodings	CMaps, cp936 etc.¹	builtin	glyphid
PostScript Type 1	yes²	yes	-	yes	-
Type 3	yes²	yes	-	-	-
Western OpenType with PostScript outlines (SID)	yes <sup>3</sup>	yes³	-	yes	yes <sup>3</sup>
TrueType and OpenType with TrueType outlines	yes³	yes³	yes <sup>3, 4</sup>	Symbol fonts only	yes³
CJK OpenType with PostScript outlines (CID)	yes	-	yes	-	yes
Standard CJK font without embedding	yes	-	yes <sup>5</sup>	-	-

<sup>1.</sup> The font must support the selected CMap or codepage, otherwise it will be rejected. CMap access must be configured since CMaps are required for text output.

*optlist* An option list according to Table 3.4. The following options can be used: autocidfont, autosubsetting, capheight, descender, embedding, errorpolicy, fontstyle, keepnative, kerning, linegap, metadata, monospace, replacementchar, subsetlimit, subsetminsize, subsetting, unicodemap, vertical, xheight

Returns A font handle for later use with PDF info font(), text output functions, and the font option of various functions. By default, this function returns an error code of -1 (in PHP: o) if the requested font/encoding combination cannot be loaded, and does not throw an exception. However, this behavior can be changed with the errorpolicy parameter or option. If the function returns -1 (in PHP: o) you can request the reason of the failure with PDF get errmsg().

The returned number doesn't have any significance to the user other than serving as a font handle. For example, requesting the same font/encoding combination in different documents may result in different font handles.

Details This function prepares a font for later use. The metrics will be loaded from memory, from the system (for host fonts), or from a (virtual or disk-based) metrics file. If the requested font/encoding combination cannot be used due to a configuration problem (e.g. a font, metrics, or encoding file could not be found, or a mismatch was detected), an

<sup>2.</sup> A maximum of 256 different glyphs can be addressed.

<sup>3.</sup> The font will be embedded by default, but font embedding can be prevented by setting embedding=false.

<sup>4.</sup> The font cannot be used in form fields.

<sup>5.</sup> Standard CJK font with non-Unicode CMap can be used in Textflow if keepnative=false, and can be used in form fields if keepnative=true. Standard CJK fonts with non-Unicode CMap can not be used both in Textflow and form fields.

error code will be returned or an exception raised (subject to *errorpolicy*). Otherwise, the value returned by this function can be used as font handle when calling other font-related functions.

When calling this function again with the same font name the same font handle as in the first call will be returned unless a different *encoding* parameter has been supplied, or one of the *fontstyle*, *monospace*, or *vertical* options is different.

Conflicting options: when a font is loaded (directly via PDF\_load\_font() or indirectly via PDF\_add/create\_textflow() or PDF\_fill\_textblock()) without embedding, kerning, or subsetting, these options will be ignored when the same font is loaded again later.

Scope font, document, page, path, pattern, template, glyph

Params See Table 3.1 and Table 3.2.

Table 3.4 Options for PDF\_load\_font()

Table 3.4 Options for PDF_load_font()		
option	description	
ascender	(Integer between -2048 and 2048) Force the corresponding typographic property to the specified value. This will override any values found in the font, and is especially useful if the font does not contain any such information (e.g. Type 3 fonts). Default: the value in the font if present, or an estimated value otherwise (which can be queried with PDF_info_font())	
autocidfont	(Boolean) If true, TrueType fonts with 8-bit encoding except winansi, macroman, builtin, and OpenType fonts without glyph names will automatically be stored as CID fonts. This avoids problems with certain non-accessible glyphs outside winansi encoding. Default: true	
auto- subsetting	(Boolean) Dynamically decide whether or not the font will be subset, subject to the subsetlimit and subsetminsize options and the actual usage of glyphs. This option will be ignored if the subsetting option has been supplied. Default: true	
capheight	(Integer between -2048 and 2048) See ascender above.	
descender	(Integer between -2048 and 2048) See ascender above.	
embedding	(Boolean; must be true for PDF/A and PDF/X) Controls whether or not the font will be embedded. If a font is to be embedded, the font outline file must be available in addition to the metrics information (this is irrelevant for TrueType and OpenType fonts), and the actual font outline definition will be included in the PDF output. If a font is not embedded, only general information about the font is included in the PDF output.  Default: generally false, but true for TrueType/OpenType fonts with encoding=unicode and other encodings which result in conversion to a CID font (see Table 3.3). Although PDFlib will automatically embed such fonts, font embedding can be prevented by setting embedding to false. In this case the font must be installed on the system where the PDF documents are viewed or printed.	
errorpolicy	This option does not have any effect on Type 3 fonts.  (Keyword) Controls the behavior in case of an error (see Section 2.6, »Exception Handling«, page 30)	
fontstyle	(Keyword) Controls the creation of artificial font styles. Possible keywords are normal, bold, italic, bold-italic. For TrueType (not TTC) and OpenType fonts which are not embedded the artificial font style will be created by Acrobat, otherwise by PDFlib (using the same emboldening method as in the fakebold parameter or option). In the latter case the slanting angle can be controlled with the italicangle parameter or option. If this option is applied to one of the core fonts, the appropriate bold, italic, or bolditalic font variant will be chosen instead of creating an artificial font style. If no such font is available (e.g. applying bold to Times-Bold), the option will be ignored. Default: normal	
fontwarning	Deprecated, use errorpolicy	

Table 3.4 Options for PDF\_load\_font()

option	description
keepnative	(Boolean; only relevant for standard CJK fonts with a non-Unicode CMap; will be ignored for other fonts; will be forced to false if embedding=true) If false, text in this font will be converted to Unicode (using glyphid addressing and Identity-H encoding) when creating PDF output. This does not affect the text supplied to API functions which must still match the selected CMap (e.g. Shift-JIS). However, the font can be used in Textflow and all simple text output functions (but not in form fields). If true, text in this font will be written to the PDF output in its native format according to the specified CMap. The font can be used in form fields and all simple text output functions, but not in Textflow. Default: true if embedding=false, and false if embedding=true
kerning	(Boolean) Controls whether or not kerning values will be read from the font. Default: false
linegap	(Integer between -2048 and 2048) See ascender above.
metadata	(Option list; PDF 1.4) Supply metadata for the font (see Section 12.2, »XMP Metadata«, page 163)
monospace	(Integer between 1 and 2048; not for PDF/A) Forces all glyphs in the font to use the specified width (in the font coordinate system: 1000 units equal the font size). For Type 3 fonts all glyph widths which are different from 0 will be modified. This option is only recommended for standard CJK fonts, and not supported for core fonts; it will be ignored if the font is embedded. Default: absent (metrics from the font will be used)
replace- mentchar	(Unichar; only relevant if glyphcheck=replace) Glyphs which are not available in the selected font and which cannot be substituted will be replaced with the specified Unicode value (or the specified code in case of builtin encoding). U+0000 can be used to specify the font's »missing glyph« symbol. Default: no replacement character
subsetlimit	(Float or percentage; will be ignored for Type 3 fonts) Automatic font subsetting will be disabled if the percentage of glyphs used in the document related to the total number of glyphs in the font exceeds the provided percentage. Default: 100%
subsetminsize	(Float; will be ignored for Type 3 fonts) Automatic font subsetting will be disabled if the size of the original font file is less than the provided value in KB. Default: 50
subsetting	(Boolean) Controls whether or not the font will be subset. Subsetting for Type 3 fonts requires a two-pass definition of the font (see PDFlib Tutorial), and the subsetting option must be provided in the first call to PDF_load_font(). Default: false
unicodemap	(Boolean; must not be set to false for pdfa=PDF/A-1a:2005) Controls the generation of ToUnicode CMaps. This option will be ignored in Tagged PDF mode. Default: true
vertical	(Boolean; only for TrueType and OpenType fonts; will be ignored if a predefined CMap is specified, and will be forced to true if the font name starts with @) If true, the font will be prepared for vertical writing mode.
xheight	(Integer between -2048 and 2048) See ascender above.

C++ Java double info\_font(int font, String keyword, String optlist) Perl PHP float PDF\_info\_font(resource p, int font, string keyword, string optlist)

C double PDF\_info\_font(PDF \*p, int font, const char \*keyword, const char \*optlist)

Query detailed information about a loaded font.

font A font handle returned by PDF\_load\_font().

**keyword** A keyword specifying the requested information according to Table 3.5.

*optlist* An option list according to Table 3.5. The following options can be used:

ascender, capheight, cidfont, code, descender, encoding, fontfile, fontname, fontstyle, glyphid, glyphname, hostfont, italicangle, kerningpairs, linegap, maxcode, metricsfile, numcids, numglyphs, replacementchar, standardfont, supplement, symbolfont, unicode, unicodefont, vertical, weight, willembed, willsubset, xheight

Returns The value of some font property as requested by keyword and in some cases auxiliary options. For unspecified combinations of keyword and options -1 will be returned. Some keywords will return a string indirectly by returning its string index. The corresponding string can be retrieved via PDF\_get\_parameter() and the string parameter (see Table 2.1).

Scope any except object

Table 3.5 Keywords and options for PDF\_info\_font()

Tuble 3.5 Keyv	oras ana options for PDF_info_font( )	
keyword	explanation	
ascender	Metrics value for the ascender. Supported options (default: fontsize=1000):  faked (Boolean) 1 if the value had to be estimated because it was not available in the font or metrics file, otherwise o  fontsize (Float) Value will be scaled to the specified font size	
capheight	Metrics value for the capheight. See ascender.	
cidfont	1 if the font will be embedded as a CID font, otherwise o	
code	(Only for fonts with 8-bit encoding) Number in the range o255 specifying an encoding slot characterized by one of the following options, or -1 if no such slot could be found:  unicode (Unichar) Unicode character  glyphname (String) Slot with the specified glyph name	
descender	Metrics value for the descender. See ascender.	
encoding	String index of the name of the font's encoding or CMap. Supported options (default: actual):  api (Boolean) If true, the encoding name as specified in the API  actual (Boolean) If true, the name of the actual encoding used for the font	
fontfile	String index of the path name for the font outline file, or -1 if unavailable	
fontname	String index of the font name, or -1 if unavailable. Supported options (default: acrobat):  api (Boolean) If true, the font name as specified in the API  full (Boolean) If true, the /FontName entry in the PDF font descriptor  acrobat (Boolean) If true, the font name as displayed in Acrobat	
fontstyle	String index for the value of the fontstyle option (normal, bold, italic, or bolditalic). Supported option:  faked 1 if fontstyle will be realized by PDFlib, o if fontstyle will be realized by Acrobat	
glyphid	(For fonts with 8-bit encoding, Symbol fonts with encoding=builtin, and fonts with encoding=unicode) Number in the range o65535 specifying the font-internal glyph id (GID) characterized by one of the following options, or -1 if no such glyph could be found:  code (Number in the range o255; only for fonts with 8-bit encoding and Symbol fonts with encoding=builtin) Encoding slot  unicode (Unichar; only for fonts with encoding=unicode) Slot with the specified Unicode character	

Table 3.5 Keywords and options for PDF\_info\_font()

. w. 5	oras ana options for 1.51_mgo_ona()	
keyword	explanation	
glyphname	(For all fonts except Symbol fonts with encoding=builtin and fonts with a standard CMap) String index of the name of the glyph specified by one of the following options, or -1 if no such glyph could be found:  code (Number in the range o255; only for fonts with 8-bit encoding) Encoding slot  glyphid (Number in the range o65535; only for TT/OT fonts with encoding=unicode and fonts with encoding=glyphid) Internal glyph id  unicode¹ (Unichar) Slot with the specified Unicode character	
hostfont	1 if the font is a host font, 0 otherwise	
italicangle	Italic angle of the font (/ItalicAngle in the PDF font descriptor)	
kerningpairs	Number of kerning pairs in the font	
linegap	Metrics value for the linegap. See ascender.	
maxcode	Highest code value for the font's encoding	
metricsfile	String index of the path name for the font metrics file (AFM or PFM), or -1 if unavailable	
numcids	Number of CIDs if the font uses a standard CMap, otherwise -1	
numglyphs	Number of glyphs in the font	
replacement char	Unicode value (for Unicode-compatible fonts) or code value (for Symbol fonts) of the replacement chara- ter of the font	
standardfont	t 1 if the font is a PDF core font or a standard CJK font, otherwise o	
supplement	Supplement number of the character collection for fonts with a standard CJK CMap, otherwise o	
symbolfont	1 if the font is a symbolic font, 0 otherwise (symbol flag in the PDF font descriptor; decision is based on font data)	
unicode	(For all fonts except Symbol fonts with encoding=builtin) Unicode UTF-32 value for the glyph specified by one of the following options, or -1 if no Unicode value could be found:  cid (Number; only for fonts with a standard CMap) CID value of the glyph  code (Number in the range o255; only for fonts with 8-bit encoding) Encoding slot  glyphid (Number in the range o65535; only for TT/OT fonts with encoding=unicode and fonts with encoding=glyphid) Internal glyph id  glyphname¹ (String; only for fonts with 8-bit encoding) Name of the glyph for which to determine a Unicode value	
unicodefont	1 if the font was loaded with an encoding that allows Unicode text (builtin, glyphid, and non-Unicode CMaps do not allow Unicode text), otherwise o	
vertical	1 if the font is for vertical writing mode, otherwise o	
weight	Font weight in the range 100900; 400=normal, 700=bold	
willembed	ı if the font will be embedded (via the embedding option or forced font embedding), otherwise o	
willsubset	1 if a font subset will be created (if $autosubsetting=true$ , the $subsetlimit$ must be reached for subsetting to be activated), otherwise o	
xheight	Metrics value for the xheight. See ascender.	
. The keyword gl	yphname and option unicode (and vice versa) can be used to determine the relationship of glyph names and Unicode	

<sup>1.</sup> The keyword glyphname and option unicode (and vice versa) can be used to determine the relationship of glyph names and Unicode values for fonts with an 8-bit encoding. However, this combination can also be used to determine these mappings based on PDFlib's internal mapping tables independently from any specific 8-bit encoding. For this scenario a font handle for a font without any 8-bit encoding must be supplied.

# 3.2 Type 3 Font Definition

C++ Java void begin\_font(String fontname,

double a, double b, double c, double d, double e, double f, String optlist)

Perl PHP PDF begin font(resource p, string fontname,

float a, float b, float c, float d, float e, float f, string optlist)

C void PDF begin font(PDF \*p, char \*fontname, int reserved,

double a, double b, double c, double d, double e, double f, const char \*optlist)

Start a Type 3 font definition.

**fontname** (Name string) The name under which the font will be registered, and can later be used with PDF load font().

**reserved** (C language binding only) Reserved, must be o.

**a**, **b**, **c**, **d**, **e**, **f** (Will be ignored in the second pass of the font definition for Type 3 font subsets) The elements of the font matrix. This matrix defines the coordinate system in which the glyphs will be drawn. The six values make up a matrix in the same way as in PostScript and PDF (see references). In order to avoid degenerate transformations,  $a^*d$  must not be equal to  $b^*c$ . A typical font matrix for a 1000 x 1000 coordinate system is [0.001, 0, 0, 0.001, 0, 0].

optlist (Ignored in the second pass for subset fonts) An option list according to Table3.6. The following options can be used: colorized, familyname, stretch, weight, widthsonly

Details This function will reset all text, graphics, and color state parameters to their defaults.

The font may contain an arbitrary number of glyphs, but only 256 glyphs can be accessed via an encoding. The font can be used until the end of the current document scope.

Scope document, page; this function starts font scope, and must always be paired with a matching PDF\_end\_font() call. For the second pass of subsetted fonts only document scope is allowed.

Table 3.6 Options for PDF begin font()

- ,	, <u> </u>	
option	description	
colorized	(Boolean) If true, the font may explicitly specify the color of individual characters. If false, all characters will be drawn with the current color (at the time the font is used, not when it is defined), and the glyph definitions must not contain any color operators or images other than masks. Default: false	
familyname <sup>1</sup>	(String; PDF 1.5) Name of the font family	
stretch <sup>1</sup>	(Keyword; PDF 1.5) The font stretch value. Keywords: ultracondensed, extracondensed, condensed, semicondensed, normal, semiexpanded, expanded, extraexpanded, ultraexpanded. Default: normal	
weight <sup>1</sup>	(Integer or keyword; PDF 1.5) The font weight. Possible numbers or equivalent keywords are 100=thin, 200=extralight, 300=light, 400=normal, 500=medium, 600=semibold, 700=bold, 800=extrabold, 900=black. Default: normal	
widthsonly	(Boolean) If true, only the metrics of the font and glyphs will be defined. API function calls between PDF_begin_glyph() and PDF_end_glyph() will be ignored. The actual glyph outlines must be defined in a second step in a separate font scope and loop over all glyphs. This enables PDFlib to perform subsetting on Type 3 fonts; because glyph definitions will be ignored in the first pass client applications can supply the same glyph definitions in both passes. Default: false	

1. These options are strongly recommended when creating Tagged PDF, and will be ignored otherwise.

C++ Java void end font()

Perl PHP PDF end font(resource p)

C void PDF\_end\_font(PDF \*p)

Terminate a Type 3 font definition.

Scope font; this function terminates font scope, and must always be paired with a matching PDF begin font() call.

C++ Java void begin\_glyph(String glyphname, double wx, double llx, double lly, double urx, double ury) Perl PHP PDF\_begin\_glyph(resource p, string glyphname, float wx, float llx, float lly, float urx, float ury) C void PDF begin glyph(PDF \*p,

char \*qlyphname, double wx, double llx, double lly, double urx, double ury)

Start a glyph definition for a Type 3 font.

glyphname The name of the glyph. This name must be used in any encoding which will be used with the font. Glyph names within a font must be unique.

wx (Will be ignored in the second pass of the font definition for Type 3 font subsets) The width of the glyph in the glyph coordinate system, as specified by the font's matrix.

*llx*, *lly*, *urx*, *ury* (Will be ignored in the second pass of the font definition for Type 3 font subsets) If the font's colorized option is false (which is default), the coordinates of the lower left and upper right corners of the glyph's bounding box. The bounding box values must be correct in order to avoid problems with PostScript printing. If the font's colorized option is true, all four values must be o.

Details The glyphs in a font can be defined using text, graphics, and image functions. Images, however, can only be used if the font's colorized option is true, or the image has been opened with the *mask* option. It is strongly suggested to use the inline image feature for defining bitmaps in Type 3 fonts.

Since the complete graphics state of the surrounding page will be inherited for the glyph definition when the *colorized* option is *true*, the glyph definition should explicitly set any aspect of the graphics state which is relevant for the glyph definition (e.g. linewidth).

Scope page, font; this function starts qlyph scope, and must always be paired with a matching PDF end glyph() call. If widthsonly=true in PDF begin font() all API function calls between PDF begin glyph() and PDF end glyph() will be ignored.

C++ Java	void end_glyph()
Perl PHP	PDF_end_glyph(resource p)
c	void PDF_end_glyph(PDF *p)

Terminate a glyph definition for a Type 3 font.

*Scope glyph*; this function terminates *glyph* scope, and must always be paired with a matching PDF\_begin\_glyph() call.

# 3.3 Encoding Definition

C++ Java

C++ Java void encoding\_set\_char(String encoding, int slot, String glyphname, int uv)

Perl PHP PDF\_encoding\_set\_char(resource p, string encoding, int slot, string glyphname, int uv)

C void PDF\_encoding\_set\_char(PDF \*p, const char \*encoding, int slot, const char \*glyphname, int uv)

Add a glyph name and/or Unicode value to a custom 8-bit encoding.

**encoding** The name of the encoding. This is the name which must be used with PDF\_load\_font(). The encoding name must be different from any built-in encoding and all previously used encodings.

**slot** The position of the character to be defined, with  $o \le slot \le 255$ . A particular slot must only be filled once within a given encoding.

glyphname The character's name.

uv The character's Unicode value.

Details

This function is only required for specialized applications which must work with non-standard 8-bit encodings. It can be called multiply to define up to 256 character slots in an encoding. More characters may be added to a particular encoding until it has been used for the first time; otherwise an exception will be raised. Not all code points must be specified; undefined slots will be filled with .notdef and U+0000.

There are three possible combinations of glyph name and Unicode value:

- ► *glyphname* supplied, *uv=o*: this parallels an encoding file without Unicode values;
- ► uv supplied, but no glyphname supplied: this parallels a codepage file;
- ► *glyphname* and *uv* supplied: this parallels an encoding file with Unicode values.

The defined encoding can be used until the end of the current *object* scope.

Scope

object, document, page, pattern, template, path, font, glyph

# 3.4 Simple Text Output

Note All text supplied to the functions in this section must match the encoding selected with PDF\_ load\_font() and the specified textformat. Due to restrictions in Acrobat, text strings must not exceed 32 KB in length.

Table 3.7 and Table 3.8 lists relevant parameters and values for this section (see Section 2.1, »Parameter Handling«, page 11).

Table 3.7 Text-related keys for PDF get/set parameter()

iuble 3.7 Text-related keys for FDF_get/set_parameter()		
key	explanation	
autospace	If true and the current font is Unicode-compatible, PDFlib will automatically add a space character (0x20) after each text output generated with a show operation. This may be useful for generating Tagged PDF. Note that adding spaces changes the current text position after the show operation. Default false. Scope: any	
charref	If true, enable substitution of numeric and character entity references and glyph name references. Do fault: false	
escape- sequence	If true, enable substitution of escape sequences in content strings, hypertext strings, and name strings. Default: false	
fakebold	If true, simulate bold font by triple overprinting. It is strongly recommended to use bold font variat for emphasis; this parameter will create text output which is inferior to real bold text, and may inh text extraction. Default: false	
glyphcheck	k The default glyph checking policy (see Table 4.1). Default: replace. Scope: any	
glyphwarning	ing Deprecated, use errorpolicy	
kerning	If true, enable kerning for fonts which have been opened with the kerning option; disable if false. fault: true. Scope: any	
textformat	(Only for non Unicode-compatible language bindings) The format in which the text output functions expect the client-supplied strings. Possible values are bytes, utf8, ebcdicutf8 (only on iSeries and zSeries), utf16, utf16le, utf16be, and auto. Default: auto. Scope: any	
overlineged, or a new page is startedstrikeoutfalse at the beginning of eatrueunderline/overlin		It underline, overline, and strikeout modes, which are retained until they are explicitly chan- ew page is started. Theses modes can be set independently from each other, and are reset to the beginning of each page. Default: false. Scope: page, pattern, template, glyph underline/overline/strikeout text do not underline/overline/strikeout text

Table 3.8 Text-related keys for PDF\_get/set\_value()

key	explanation
charspacing	Character spacing, i.e. the shift of the current point after placing individual characters in a string. It is specified in units of the user coordinate system, and is reset to the default of o at the beginning and end of each page. In order to spread characters apart use positive values for horizontal writing mode, and negative values for vertical writing mode. Scope: page, pattern, template, glyph, document
font <sup>1</sup>	Identifier of the current font which has been set with PDF_setfont(), or -1 (in PHP: o) if no font is set. Scope: page, pattern, template, glyph
fontsize <sup>1</sup>	Size of the current font which must have been previously set with PDF_setfont(). Scope: page, pattern, template, glyph

Table 3.8 Text-related keys for PDF get/set value()

iable 3.8 lext-	related keys for PDF_get/set_value( )	
key	explanation	
horizscaling	Horizontal text scaling to the given percentage (must be different from o). Text scaling shrinks or expands the text by a given percentage. It is set to the default of 100 at the beginning and end of each page. Text scaling always relates to the horizontal coordinate. Scope: page, pattern, template, glyph, document	
italicangle	The italic (slant) angle of text in degrees (between -90° and 90°). Negative values can be used to simulate italic text when only a regular font is available, especially for CJK fonts . Default: o (this parameter will be reset at the beginning and end of each page). Scope: page, pattern, template, glyph, document	
leading	Leading, which is the distance between baselines of adjacent lines of text. The leading is used for PDF_continue_text(). It is set to the value of the font size when a new font is selected using PDF_setfont(). Setting the leading equal to the font size results in dense line spacing (leading = 0 will result in overprinting lines). However, ascenders and descenders of adjacent lines will generally not overlap. Scope: page, pattern, template, glyph	
textrendering	Current text rendering mode. It is set to the default of o at the beginning of each page. Scope: page, pattern, template, glyph. Supported text rendering modes:  o fill text  stroke text (outline)  fill and stroke text  invisible text  fill text and add it to the clipping path  stroke text and add it to the clipping path  fill and stroke text and add it to the clipping path  add text to the clipping path	
textrise	Text rise parameter, which specifies the distance between the desired text position and the default base-line. Positive values of text rise move the text up. The text rise always relates to the vertical coordinate. This may be useful for superscripts and subscripts. The text rise is set to the default value of o at the beginning of each page. Scope: page, pattern, template, glyph	
textx¹ texty¹	x or y coordinate of the current text position. Default: o. Scope: page, pattern, template, glyph	
underline- position	Position of the stroked line for underlined text, relative to the baseline (as a fraction of the font size). The value 1000000 can be supplied to set a font-specific value which will be retrieved from the font metrics or outline file. Default: 1000000	
underline- width	Absolute line width for underlined text. The value o can be supplied to set a font-specific value which will be retrieved from the font metrics or outline file. Default: o	
wordspacing	Word spacing, i.e. the shift of the current point after placing individual words in a line. In other words, the current point is moved horizontally after each space character (U+0020). The spacing value is given in text space units, and is reset to the default of o at the beginning and end of each page. Scope: page, pattern, template, glyph, document	

Only for PDF\_get\_value()

C++ Java void PDF setfont(int font, double fontsize) Perl PHP PDF setfont(resource p, int font, float fontsize) C void PDF setfont(PDF \*p, int font, double fontsize) Set the current font in the specified size. **font** A font handle returned by PDF load font(). fontsize Size of the font, measured in units of the current user coordinate system. The font size must not be o; a negative font size will result in mirrored text relative to the current transformation matrix. Details The font must be set on each page before calling any of the simple text output functions. Font settings will not be retained across pages. The current font can be changed an arbitrary number of times per page. In all text formatting functions (see Chapter 4, »Formatting Functions«, page 53), the font can be specified using the font and fontsize options. Scope page, pattern, template, glyph *Params* This function automatically sets the *leading* parameter to *fontsize*. C++ Java void set\_text\_pos(double x, double y) Perl PHP PDF set text pos(resource p, float x, float y) C void PDF\_set\_text\_pos(PDF \*p, double x, double y) Set the position for text output on the page. **x**, **y** The current text position to be set. The text position is set to the default value of (o, o) at the beginning of each page. The current point for graphics output and the current text position are maintained separately. Scope page, pattern, template, glyph Params See Table 3.7 and Table 3.8. C++ Java void show(String text) Perl PHP PDF\_show(resource p, string text) C void PDF show(PDF \*p, const char \*text) C void PDF show2(PDF \*p, const char \*text, int len)

Print text in the current font and size at the current text position.

**text** (Content string) The text to be printed. In C text must not contain null characters when using PDF\_show(), since it is assumed to be null-terminated; use PDF\_show2() for strings which may contain null characters.

**len** (Only for  $PDF\_show2()$ ) Length of text (in bytes) for UTF-16 strings. If len = o a null-terminated string must be provided.

Details The font must have been set before with PDF setfont(). The current text position is moved to the end of the printed text. Scope page, pattern, template, glyph Params See Table 3.7 and Table 3.8. Bindings PDF show2() is only available in C since in all other bindings arbitrary string contents can be supplied with PDF show(). C++ Java void xshow(String text, const double \*xadvancelist) C void PDF xshow(PDF \*p, const char \*text, int len, const double \*xadvancelist) Print text in the current font and size, using individual horizontal positions. text (Content string) The text to be printed. *len* (Only for the C language binding) Length of *text* (in bytes) for UTF-16 strings. If *len* = *o* a null-terminated string must be provided. **xadvancelist** An array of x advance values for the glyphs in text. Each value specifies the relative horizontal displacement (in user coordinates) after a glyph has been placed. The array length must be equal to the number of glyphs in text (not necessarily equal to len, which is the the number of bytes!). Details The font must have been set before with PDF setfont(). Scope page, pattern, template, glyph Params See Table 3.7 and Table 3.8. Bindings Only available in the C and C++ language bindings. Other bindings can use the xadvance*list* option in *PDF fit textline()* to achieve the same functionality. C++ Java void show xy(String text, double x, double y) Perl PHP PDF show xy(resource p, string text, float x, float y) C void PDF show xy(PDF \*p, const char \*text, double x, double y) C void PDF\_show\_xy2(PDF \*p, const char \*text, int len, double x, double y) Print text in the current font. text (Content string) The text to be printed. In C text must not contain null characters when using PDF show xy(), since it is assumed to be null-terminated; use PDF show xy2() for strings which may contain null characters. **x**, **y** The position in the user coordinate system where the text will be printed. len (Only for PDF show xy2()) Length of text (in bytes) for UTF-16 strings. If len = o a null-terminated string must be provided. Details The font must have been set before with PDF setfont(). The current text position is moved to the end of the printed text. Scope page, pattern, template, glyph Params See Table 3.7 and Table 3.8.

Bindings PDF\_show\_xy2() is only available in C since in all other bindings arbitrary string contents can be supplied with PDF show xy().

C++ Java void continue text(String text)

Perl PHP PDF\_continue\_text(resource p, string text)

C void PDF continue text(PDF \*p, const char \*text)

C void PDF\_continue\_text2(PDF \*p, const char \*text, int len)

Print text at the next line.

**text** (Content string) The text to be printed. If this is an empty string, the text position will be moved to the next line anyway. In C text must not contain null characters when using PDF\_continue\_text(), since it is assumed to be null-terminated; use PDF\_continue\_text2() for strings which may contain null characters.

len (Only for PDF\_continue\_text2()) Length of text (in bytes) for UTF-16 strings. If len = o
a null-terminated string must be provided as in PDF\_continue\_text().

Details The positioning of text (x and y position) and the spacing between lines is determined by the *leading* parameter and the most recent call to *PDF\_fit\_textline()*, *PDF\_show\_xy()* or *PDF\_set\_text\_pos()*. The current point will be moved to the end of the printed text; the x position for subsequent calls of this function will not be changed.

*Scope* page, pattern, template, glyph; this function should not be used in vertical writing mode.

Params See Table 3.7 and Table 3.8.

Bindings PDF\_continue\_text2() is only available in C since in all other bindings arbitrary string contents can be supplied with PDF continue text().

C++ Java double stringwidth(String text, int font, double fontsize)

Perl PHP float PDF\_stringwidth(resource p, string text, int font, float fontsize)

C double PDF stringwidth(PDF \*p, const char \*text, int font, double fontsize)

C double PDF stringwidth2(PDF \*p, const char \*text, int len, int font, double fontsize)

Calculate the width of text in an arbitrary font.

**text** (Content string) The text for which the width will be queried. In C *text* must not contain null characters when using *PDF\_stringwidth()*, since it is assumed to be null-terminated; use *PDF\_stringwidth2()* for strings which may contain null characters.

**len** (Only for  $PDF\_stringwidth2()$ ) Length of text (in bytes) for UTF-16 strings. If len = o a null-terminated string must be provided.

**font** A font handle returned by PDF\_load\_font().

**fontsize** Size of the font, measured in units of the user coordinate system (see PDF\_setfont()).

Returns The width of text in a font which has been selected with PDF\_load\_font() and the supplied fontsize. The returned width value may be negative (e.g. when negative horizontal scaling has been set). In vertical writing mode the width of the widest glyph will be returned (use PDF\_info\_textline()) to determine the actual height of the text).

 Details	The width calculation takes the current values of the following text parameters into account: <i>horizscaling, kerning, charspacing,</i> and <i>wordspacing.</i>
 Scope	font, page, pattern, template, path, glyph, document
Params	See Table 3.7 and Table 3.8.
Bindings	PDF_stringwidth2() is only available in C since in all other bindings arbitrary string contents can be supplied with PDF_stringwidth().

### 3.5 Unicode Conversion Functions

These functions may be useful for Unicode string conversion. They are provided for the benefit of users working with language environments that are not Unicode-aware.

C++ string utf16\_to\_utf8(string utf16string)

Perl PHP string PDF\_utf16\_to\_utf8(resource p, string utf16string)

C const char \*PDF\_utf16\_to\_utf8(PDF \*p, const char \*utf16string, int len, int \*size)

Convert a string from UTF-16 format to UTF-8.

**utf16string** The string to be converted. A Byte Order Mark (BOM) in the string will be interpreted. If it is missing the platform's native byte ordering is assumed.

len (C language binding only) Length of utf16string in bytes.

**size** (C language binding only) C-style pointer to a memory location where the length of the returned string (in bytes) will be stored. If the pointer is NULL it will be ignored.

Returns

The converted UTF-8 string. The generated UTF-8 string will start with the UTF-8 BOM (\xEF\xBB\xBF). On EBCDIC platforms the conversion result including the BOM will finally be converted to EBCDIC. The returned string is valid until the next call to any PDFlib function, or until an exception is thrown. Clients must copy the string if they need it longer. The memory used for the converted string will be managed by PDFlib.

Scope any

Bindings This function is not available in Unicode-capable language bindings.

C++ string utf8 to utf16(string utf8string, string ordering)

Perl PHP string PDF\_utf8\_to\_utf16(resource p, string utf8string, string ordering)

C const char \*PDF\_utf8\_to\_utf16(PDF \*p, const char \*utf8string, const char \*ordering, int \*size)

Convert a string from UTF-8 format to UTF-16.

**utf8string** The string to be converted, which must contain a valid UTF-8 sequence (on EBCDIC platforms it must be encoded in EBCDIC). If a Byte Order Mark (BOM) is present, it will be removed.

*ordering* Specifies the byte ordering of the result string:

- *utf16* or an empty string: the converted string will not have any BOM, and will be stored in the platform's native byte order.
- ► *utf16le*: the converted string will be formatted in little endian format, and will be prefixed with the little-endian BOM (\xFF\xFE).
- ► *utf16be*: the converted string will be formatted in big endian format, and will be prefixed with the big-endian BOM (\xFE\xFF).

*size* (C language binding only) C-style pointer to a memory location where the length of the returned string (in bytes) will be stored.

Returns

The converted UTF-16 string. The returned string is valid until the next call to any PDFlib function, or until an exception is thrown. Clients must copy the string if they need it longer. The memory used for the converted string will be managed by PDFlib.

Scope any

Bindings This function is not available in Unicode-capable language bindings.

C++ string utf32 to utf16(string utf32string, string ordering)

Perl PHP string PDF\_utf32\_to\_utf16(resource p, string utf32string, string ordering)

C const char \*PDF\_utf32\_to\_utf16(PDF \*p, const char \*utf32string, int len, const char \*ordering, int \*size)

Convert a string from UTF-32 format to UTF-16.

utf32string The string to be converted, which must contain a valid UTF-32 sequence (on EBCDIC platforms it must be encoded in EBCDIC). If a Byte Order Mark (BOM) is present, it will be interpreted

(C language binding only) Length of utf32string in bytes.

*ordering* Specifies the byte ordering of the result string:

- ▶ utf16 or an empty string: the converted string will not have any BOM, and will be stored in the platform's native byte order.
- ► utfi6le: the converted string will be formatted in little endian format, and will be prefixed with the little-endian BOM (xFFxFE).
- ► utf16be: the converted string will be formatted in big endian format, and will be prefixed with the big-endian BOM (xFExFF).

size (C language binding only) C-style pointer to a memory location where the length of the returned string (in bytes) will be stored.

Returns The converted UTF-16 string. The returned string is valid until the next call to any PDFlib function other than PDF utf16 to utf16(), PDF utf8 to utf16(), and PDF utf32 to utf16(), or until an exception is thrown. Clients must copy the string if they need it longer. The memory used for the converted string will be managed by PDFlib.

Scope any

*Bindings* This function is not available in Unicode-capable language bindings.

# 4 Formatting Functions

# 4.1 Single-Line Text with Textlines

C++ Java void fit\_textline(String text, double x, double y, String optlist)

Perl PHP PDF fit textline(resource p, string text, float x, float y, string optlist)

C void PDF fit textline(PDF\*p, const char \*text, int len, double x, double y, const char \*optlist)

Place a single line of text at position (x, y) subject to various options.

*text* (Content string) The text to be printed.

*len* (C language binding only) Length of *text* (in bytes) for UTF-16 strings. If *len* = 0 a null-terminated string must be provided.

**x**, **y** The coordinates of the reference point in the user coordinate system where the text will be placed, subject to various options.

optlist An option list specifying options according to Table 4.1. The following options can be used:

- ► Font-related options: *encoding*, *font*, *fontname*, *fontsize* Both of the options fontname and encoding (corresponding to the same-named parameters of PDF load font()) can be used to select a font. Alternatively, the font option can be used to supply a font handle which has been created with an earlier call to PDF load font(). If font is specified, the fontname and encoding options will be ignored. The *fontsize* option is required.
- ► All options for PDF load font() (see Table 3.4). These options will only be used if both the *fontname* and *encoding* options are supplied (but not with the *font* option): ascender, autocidfont, autosubsetting, capheight, descender, embedding, fontstyle, keepnative, kerning, linegap, metadata, monospace, replacementchar, subsetlimit, subsetminsize, subsetting, unicodemap, vertical, xheight
- ► Formatting: alignchar, boxsize, fitmethod, leader, margin, orientate, position, rotate, stamp, xadvancelist
- ► Appearance: charref, charspacing, dasharray, escapesequence, fakebold, fillcolor, glyphcheck, horizscaling, italicangle, kerning, matchbox, overline, showborder, shrinklimit, strikeout, strokecolor, strokewidth, textformat, textrendering, textrise, underline, underlineposition, underlinewidth, wordspacing

Details The current text and graphics state parameters will be used to control the appearance of the text output unless they are explicitly overridden by options. On the other hand, the current text and graphics state will not be modified by this function (in particular, the current font will be unaffected). However, the textx/texty parameters will be adjusted to point to the end of the generated text output.

Scope page, pattern, template, glyph; this function should not be used in vertical writing mode.

Params See Table 3.7 and Table 3.8.

Table 4.1 Options for PDF fit textline() and PDF info textline()

Table 4.1 Option	ns for PDF_fit_textline() and PDF_info_textline()	
key	explanation	
alignchar	(Unichar or keyword) If the specified character is found in the text, its lower left corner will be aligned at the reference point. For horizontal text with orientate=north or south the first value supplied in the position option defines the position. For horizontal text with orientate=west or east the second value supplied in the position option defines the position. This option will be ignored if the specified alignment character is not present in the text. The value o and the keyword none suppress alignment characters. The specified fitmethod will be applied, although the text cannot be placed within the fitbox because of the forced positioning of alignchar. Default: none	
boxsize	(List of floats) Two values specifying the width and height of a box, relative to which the text will be placed and possibly scaled. The lower left corner of the box coincides with the reference point $(x, y)$ . Pling the text and fitting it into the box is controlled by the position and fitmethod options. If widtheonly the height is considered; If height=0, only the width is considered. In these cases the text will be placed relative to the vertical line from $(x, y)$ to $(x, y)$ to $(x)$ , respectively. Default: $\{0 \ 0\}$	
charref	$(Boolean)\ If\ true,\ enable\ substitution\ of\ numeric\ and\ character\ entity\ references\ and\ glyph\ name\ references.$ Default:\ the\ global\ charref\ parameter	
charspacing	(Float or percentage) The character spacing (see Table 3.8). Percentages are based on $fontsize$ . Default for PDF_add/create_textflow(): o	
dasharray	(List of two floats) The lengths of dashes and gaps for stroked (outline) text and decoration. Default for PDF_add/create_textflow(): $\{0\ 0\}$ (i.e. a solid line)	
encoding	(String; must be used with the fontname option; will be ignored if font is specified) Encoding name	
errorpolicy	(Keyword) Controls the behavior in case of an error (see Section 2.6, »Exception Handling«, page 30)	
escape- sequence	(Boolean) If true, enable substitution of escape sequences in content strings, hypertext strings, and name strings. Default: the global escapesequence parameter	
fakebold	If txue, simulate bold font by triple overprinting. It is strongly recommended to use bold font variations for emphasis; this option will create text output which is inferior to real bold text, and may inhibit text extraction. Default¹: $false$	
fillcolor	(Color) Fill color of the text. Default for PDF_fit_textline( ): the corresponding parameter in the current graphics state. Default for PDF_add/create_textflow( ): $\{gray\ 0\}$	
fitmethod	<ul> <li>(Keyword) Specifies the method used to fit the text into the specified box. This option will be ignored if no box has been specified. Default: nofit. Supported keywords:</li> <li>nofit Position the text only, without any scaling or clipping.</li> <li>clip Position the text, and clip it at the edges of the box.</li> <li>meet Position the text according to the position option, and scale it such that it entirely fits into the box while preserving its aspect ratio. Generally at least two edges of the text will meet the corresponding edges of the box.</li> <li>auto This method tries to fit the text into the box automatically. In detail: Same as nofit if the text fits into the box. Otherwise a scaling factor is calculated such that the text fits into the box. If this factor is larger than the shrinklimit option the text is distorted to fit into the box, otherwise the meet method is applied.</li> <li>slice Position the text according to the position option, and scale it such that it entirely covers the box, while preserving the aspect ratio and making sure that at least one dimension of the text is fully contained in the box. Generally parts of the text's other dimension will extend beyond the box, and will therefore be clipped.</li> <li>entire Position the text according to the position option, and scale it such that it entirely covers the box. Generally this method will distort the text. The scale option will be ignored.</li> </ul>	
font	(Font handle) A font handle returned by PDF_load_font(). Default: the current font	
,	the second of th	

Table 4.1 Options for PDF_fit_textline() and PDF_info_textline()		
key	explanation	
fontname	(Name string; must be used with the encoding option; will be ignored if font is specified) Name of fon	
fontsize	(Float, percentage or option list; required if the font option is provided) Size of the font, measured in units of the current user coordinate system. In PDF_fit_textline() percentages relate to the box width (for orientate=north and south) or height (for orientate=east and west). With Textflows percentages relate to the size of the preceding text. Default: the current font size.	
	If an option list is provided it must contain a keyword and a number. The keyword describes the desired font metric, and the number contains the desired size value:	
	ascender The number will be interpreted as ascender height.	
	bodyheight The number will be interpreted as minimum distance between baselines, i.e. descenders and ascenders of adjacent lines may exactly touch if this value is used as leading. This is the default behavior if no keyword is provided.	
	capheight The number will be interpreted as capital letter height.	
	xheight The number will be interpreted as lowercase letter height.	
glyphcheck	(Keyword) Specifies the glyph checking policy: what happens if text contains codes which cannot be mapped to a glyph in the selected font. Default¹: replace. Supported keywords:	
	none No checking	
	error An exception will be thrown for unavailable glyphs. A detailed error message can be retrieved with PDF_get_errmsg().	
	<b>replace</b> PDFlib will try to replace unavailable glyphs with appropriate replacement glyphs; ligatures will be decomposed. If a suitable replacement is not available, the glyph will be replaced with replacementchar.	
glyphwarning	Deprecated, use errorpolicy	
horizscaling	(Float or percentage; must be different from 0) The horizontal text scaling (see Table 3.8). Default¹ for PDF_add/create_textflow(): 100	
italicangle	(Float) Specifies the italic (slant) angle of text in degrees. Default¹ for PDF_add/create_textflow( ): o	
kerning	(Boolean) Kerning behavior (see Table 3.7). Default: the global kerning parameter	

Table 4.1 Op	ions for PDF_fit_textline() and PDF_info_textline()			
key	explanation			
leader	(Option list; vinserted repeating legistry)  alignment (Continue)  legistry  it  Success  gr  ju  legistry  it  cecss  gr  fulled  encoding (Somethicolor)  font (Font)	atedly be one or two ft border ader bet will be u upported enter rid  stify  ft  tring; ma folor) Col ont hance	nored if boxsize is not specified) Specifies filler text (e.g. dot leaders) which will be etween the border of the text box and the text (default: no leader): so keywords) The first keyword specifies the alignment of the leader between the rof the fitbox and the textline; the second keyword specifies the alignment of the ween the textline and the right border of the fitbox. If only one keyword is specified used for the leader between the textline and the right border of the fitbox. If keywords (default: {none grid}):  The leader is justified between the textline and the border of the fitbox.  PDFlib snaps the position of the leader text to the next multiple of one half of the width of the leader text to the left or right of the textline. This may result in a gap between the textline and the leader text which spans at most 50% of the width of the leader is justified between the textline and the border of the fitbox by applying a suitable character spacing.  The leader is repeated starting from the left border of the fitbox or the end of the textline, respectively. This may result in a gap at the start of the textline or the right border of the fitbox, respectively.  No leader  The leader is repeated starting from the right border of the fitbox or the beginning of the textline, respectively. This may result in a gap at the end of the textline or the left border of the fitbox, respectively.  ust be used with fontname; will be ignored if font is specified) Encoding name lor of the leader. Default: color of the text line dile) Handle for the font to be used for the leader. Default: font of the text line ing; must be used with encoding; will be ignored if font is specified) Name of the	
	fontsize (F. text (C yposition (F. nt	nt for th loat or o content s loat or k umerical	ne leader Sption list) Size of the leader. Default: font size of the textline Sption list) Size of the leader. Default: font size of the textline Specifies the vertical position of the leader relative to the baseline as a Specifies the vertical position of the leader relative to the baseline as a Specifies the vertical position of the leader relative to the baseline as a Specifies of the keywords fontsize, ascender, xheight, baseline, Specifies, textrise. Default: baseline Specifies of PDF_load_font() can be supplied.	
locallink	Deprecated; ι	ise the n	natchbox feature to create links in the text (see Section 4.4, »Matchboxes«, page 81	
margin		(List of floats) One or two float values describing additional horizontal and vertical extensions of the texbox. Default: o		
matchbox	(Option list) (	Option lis	st with matchbox details according to Table 4.13	
orientate	(Keyword) Specifies the desired orientation of the text when it is placed. Default: north.  north upright east pointing to the right south upside down west pointing to the left			
overline	(Boolean) Overline mode (see Table 3.7). Default¹ for PDF_add/create_textflow( ): false			

Position   Clist of floats or keywords   Alignment control: one or two values specifying the position of the reference point (x, y) within the text's bounding box, with {o o} being the lower left corner of the text box, and {no no o} the upper right corner. If the boxsize option has been specified, the position option also specifies the positioning of the target box. The values are expressed as percentages of the text width and height. If both percentages are equal it is sufficient to specify a single float value.  The keywords left, center, right (in x direction) or bottom, center, top (in y direction) can be used as equivalents for the values 0, 50, and 100. If only one keyword has been specified, the corresponding keyword for the other direction will be added. Default: {left bottom}. Examples:  {0 50} or {left center} results in centered text {100 50} or {right center} results in centered text {100 50} or {right center} results in right-justified text  rotate  (Float) Rotate the coordinate system, using the reference point as center and the specified value as rotation angle in degrees. This results in the box and the text being rotated. The rotation will be reset when the text has been placed. Default: o  showborder  (Boolean) If true, the border of the fitbox will be stroked (using the current graphics state). If a stamp is created, the bounding box of the stamp will also be stroked. This may be useful for development and debugging. Default: false  shrinklimit  (Float or percentage) The lower limit of the shrinkage factor which will be applied to fit text with fitmethod-auto. Default: 0.75  stamp  (Keyword; will be ignored if boxsize is not specified) This option can be used to create a diagonal stamp within the box specified in the boxsize option. The text comprising the stamp will be as large as possible. The options position, fitmethod, and orientate (only north and south) will be honored when placing the stamp text in the box. Default: none.
point (x, y) within the text's bounding box, with {o o} being the lower left corner of the text box, and {too too} the upper right corner. If the boxsize option has been specified, the position option also specifies the positioning of the target box. The values are expressed as percentages of the text width and height. If both percentages are equal it is sufficient to specify a single float value.  The keywords left, center, right (in x direction) or bottom, center, top (in y direction) can be used as equivalents for the values o, 50, and 100. If only one keyword has been specified, the corresponding keyword for the other direction will be added. Default: {left bottom}. Examples:  {0 50} or {left center} left-justified text {50 50} or {center} results in centered text {100 50} or {right center} results in right-justified text  (Float) Rotate the coordinate system, using the reference point as center and the specified value as rotation angle in degrees. This results in the box and the text being rotated. The rotation will be reset when the text has been placed. Default: o  showborder (Boolean) If true, the border of the fitbox will be stroked (using the current graphics state). If a stamp is created, the bounding box of the stamp will also be stroked. This may be useful for development and debugging. Default: false  shrinklimit (Float or percentage) The lower limit of the shrinkage factor which will be applied to fit text with fitmethod-auto. Default: 0.75  stamp (Keyword; will be ignored if boxsize is not specified) This option can be used to create a diagonal stamp within the box specified in the boxsize option. The text comprising the stamp will be as large as possible. The options position, fitmethod, and orientate (only north and south) will be honored when placing the stamp text in the box. Default: none.
tion angle in degrees. This results in the box and the text being rotated. The rotation will be reset when the text has been placed. Default: o  showborder  (Boolean) If true, the border of the fitbox will be stroked (using the current graphics state). If a stamp is created, the bounding box of the stamp will also be stroked. This may be useful for development and debugging. Default: false  shrinklimit  (Float or percentage) The lower limit of the shrinkage factor which will be applied to fit text with fitmethod=auto. Default: 0.75  stamp  (Keyword; will be ignored if boxsize is not specified) This option can be used to create a diagonal stamp within the box specified in the boxsize option. The text comprising the stamp will be as large as possible. The options position, fitmethod, and orientate (only north and south) will be honored when placing the stamp text in the box. Default: none.  Ilzur The stamp will run diagonally from the lower left corner to the upper right corner.  ulzir The stamp will run diagonally from the upper left corner to the lower right corner.  none No stamp will be created.  strikeout  (Boolean) Strikeout mode (see Table 3.7). Default¹ for PDF_add/create_textflow(): false  strokecolor  (Color) Stroke color of the text. Default¹ for PDF_add/create_textflow(): fgray 0}  strokewidth  (Float, percentage, or keyword) Line width for stroked text (absolute value or relative to the fontsize).
created, the bounding box of the stamp will also be stroked. This may be useful for development and debugging. Default: false  shrinklimit (Float or percentage) The lower limit of the shrinkage factor which will be applied to fit text with fitmethod=auto. Default: 0.75  stamp (Keyword; will be ignored if boxsize is not specified) This option can be used to create a diagonal stamp within the box specified in the boxsize option. The text comprising the stamp will be as large as possible. The options position, fitmethod, and orientate (only north and south) will be honored when placing the stamp text in the box. Default: none.  Ilzur The stamp will run diagonally from the lower left corner to the upper right corner.  ulzir The stamp will run diagonally from the upper left corner to the lower right corner.  none No stamp will be created.  strikeout (Boolean) Strikeout mode (see Table 3.7). Default¹ for PDF_add/create_textflow(): false  strokecolor (Color) Stroke color of the text. Default¹ for PDF_add/create_textflow(): {gray 0}  strokewidth (Float, percentage, or keyword) Line width for stroked text (absolute value or relative to the fontsize).
stamp  (Keyword; will be ignored if boxsize is not specified) This option can be used to create a diagonal stamp within the box specified in the boxsize option. The text comprising the stamp will be as large as possible. The options position, fitmethod, and orientate (only north and south) will be honored when placing the stamp text in the box. Default: none.    Ilzur
within the box specified in the boxsize option. The text comprising the stamp will be as large as possible. The options position, fitmethod, and orientate (only north and south) will be honored when placing the stamp text in the box. Default: none.  Ilzur The stamp will run diagonally from the lower left corner to the upper right corner.  ulzlr The stamp will run diagonally from the upper left corner to the lower right corner.  none No stamp will be created.  strikeout (Boolean) Strikeout mode (see Table 3.7). Default¹ for PDF_add/create_textflow(): false  strokecolor (Color) Stroke color of the text. Default¹ for PDF_add/create_textflow(): {gray 0}  strokewidth (Float, percentage, or keyword) Line width for stroked text (absolute value or relative to the fontsize).
strokecolor       (Color) Stroke color of the text. Default¹ for PDF_add/create_textflow(): {gray 0}         strokewidth       (Float, percentage, or keyword) Line width for stroked text (absolute value or relative to the fontsize).
strokewidth (Float, percentage, or keyword) Line width for stroked text (absolute value or relative to the fontsize).
<b>textformat</b> (Keyword; only for non Unicode compatible language bindings) Format used to interpret the supplied text. Default: the global textformat parameter.
<b>textrendering</b> (Integer) Text rendering mode (see Table 3.8). Default <sup>1</sup> for PDF_add/create_textflow(): 0
<b>textrise</b> (Float or percentage) Text rise mode (see Table 3.8). Percentages are based on fontsize. Default <sup>1</sup> for PDF_ add/create_textflow(): o
underline (Boolean) Underline mode (see Table 3.7). Default¹ for PDF_add/create_textflow(): false
underline- position  (Float, percentage, or keyword) Position of the stroked line for underlined text relative to the baseline (absolute values or relative to the fontsize; a typical value is -10%). The keyword auto specifies a font-specific value which will be retrieved from the font metrics or outline file. Default: auto
-gi imae imae a construction of outline given beganning
underline- width  (Float, percentage, or keyword) Line width for underlined text (absolute value or relative to the fontsize; a typical value is 5%). The keyword auto or the value o specifies a font-specific value which will be retrieved from the font metrics or outline file. Default: auto

Table 4.1 Options for PDF fit textline() and PDF info\_textline()

key	explanation
wordspacing	(Float or percentage) Word spacing (see Table 3.8). Percentages are based on fontsize. Default <sup>1</sup> for PDF_add/create_textflow(): o
xadvancelist	(List of floats) Specifies the advance width of all glyphs in the text in user coordinates. The length of the list must be less or equal than the number of glyphs in the text. The xadvance values will be used instead of the standard glyph widths. Other effects, such as kerning and character spacing, are unaffected.

<sup>1.</sup> Default for PDF\_fit\_textline(): the corresponding parameter in the current graphics state

C++ Java double info\_textline(String text, String keyword, String optlist)

Perl PHP float PDF\_info\_textline(resource p, string text, string keyword, string optlist)

C double PDF\_info\_textline(PDF \*p, const char \*text, int len, const char \*keyword, const char \*optlist)

Perform textline formatting and query the resulting metrics.

*text* (Content string) The contents of the textline.

*len* (C language binding only) The length of text in bytes, or o for null-terminated strings.

**keyword** A keyword specifying the requested information according to Table 4.2.

**optlist** An option list specifying textline options according to Table 4.1. Options which are not relevant for calculating the size of the text will silently be ignored.

*Returns* The value of some text metric value as requested by *keyword*.

Details This function will perform all calculations required for placing the text according to the supplied options, but will not actually create any output on the page. The text reference position is assumed to be {o o}.

Scope any except object

Table 4.2 Keywords for PDF\_info\_textline()

	<del></del>
keyword	explanation
angle	Rotation angle of the baseline in degree, i.e. the text rotation
ascender capheight descender	Corresponding typographic value in user coordinates
endx, endy	x/y coordinates of the text end position in the user coordinate system
height	Height of the text string according to the boxheight specification of the matchbox
perpendiculardir	Unit vector perpendicular to writing dir; for standard horizontal text this would be (0, 1), for vertical text (1, 0)
scalex, scaley	Horizontal and vertical scaling factors. If these are different from 1 the text had to be scaled to fit into the box.
startx, starty	x/y coordinates of the text start position in the user coordinate system
unmappedglyphs	Number of glyphs in the text which could not be mapped

Table 4.2 Keywords for PDF\_info\_textline()

keyword	explanation
width	Width of the text string (in horizontal writing mode) or width of the widest glyph (in vertical writing mode)
writingdirx writingdiry	x/y coordinates of the writing direction (direction of inline text progression), i.e. unit vector from (startx, starty) to (endx, endy). For standard horizontal text this would be $(1, 0)$ , for vertical text $(0, -1)$
xheight	Corresponding typographic value in user coordinates

### 4.2 Multi-Line Text with Textflows

C++ Java int add\_textflow(int textflow, String text, String optlist)

Perl PHP

int PDF\_add\_textflow(resource p, int textflow, string text, string optlist)

C int PDF\_add\_textflow(PDF \*p, int textflow, const char \*text, int len, const char \*optlist)

Create a Textflow object, or add text and explicit options to an existing Textflow.

textflow Textflow handle returned by an earlier call to PDF create textflow() or PDF add textflow(), or -1 (in PHP: 0) to create a new Textflow.

text (Content string) The contents of the Textflow. The text may not contain any inline options.

(C language binding only) The length of text in bytes, or o for null-terminated strings.

optlist An option list specifying Textflow options according to Table 4.1 and Table 4.3. The following options can be used:

- ► General: errorpolicy
- ► Font-related options: *encoding*, *font*, *fontname*, *fontsize* Both of the options fontname and encoding (corresponding to the same-named parameters of PDF load font()) can be used to select a font. Alternatively, the font option can be used to supply a font handle which has been created with an earlier call to PDF load font(). If font is specified, the fontname and encoding options will be ignored. The fontsize option is required. If fontsize is specified as a percentage, it will be interpreted as a percentage of the previous fontsize; the initial value is 1.
- ► All options for PDF load font() (see Table 3.4). These options will only be used if both the *fontname* and *encoding* options are supplied (but not with the *font* option): ascender, autocidfont, autosubsetting, capheight, descender, embedding, fontstyle, keepnative, kerning, linegap, metadata, monospace, replacementchar, subsetlimit, subsetminsize, subsetting, unicodemap, vertical, xheight
- ► The following appearance options for *PDF* fit textline() (see Table 4.1): charref, charspacing, dasharray, escapesequence, fakebold, fillcolor, font, fontsize, glyphcheck, horizscaling, italicangle, kerning, matchbox, overline, strikeout, strokecolor, strokewidth, textformat, textrendering, textrise, underline, underlineposition, underlinewidth, wordspacing
- ► Text semantics: charclass, charmapping, hyphenchar, tabalignchar
- Text formatting: alignment, avoidemptybegin, fixedleading, hortabsize, hortabmethod, lastalignment, leader, leading, leftindent, minlinecount, parindent, rightindent, ruler, tabalianment
- Options for controlling the line breaking algorithm: adjustmethod, avoidbreak, maxspacing, minspacing, nofitlimit, shrinklimit, spreadlimit
- ► Options which work as commands: comment, mark, nextline, nextparagraph, resetfont, return, space

Returns

A Textflow handle which can be used in calls to PDF add textflow(), PDF fit textflow(), PDF\_info\_textflow(), and PDF\_delete\_textflow(). The handle is valid until the end of the enclosing *document* scope, or until *PDF\_delete\_textflow()* is called with this handle.

If the *textflow* parameter is -1, a new Textflow will be created and the corresponding handle will be returned. Otherwise the handle supplied in the *textflow* parameter will be returned. By default, this function returns -1 (in PHP: 0) in case of an error. However, this behavior can be changed with the *errorpolicy* parameter or option. In case of an error the handle supplied in the *textflow* parameter can no longer be used in subsequent function calls (except in *PDF delete textflow()* if it was different from -1).

Details

This function processes the supplied text and creates an internal data structure from it. It determines text portions (e.g. words) which will later be used by the formatter, processes inline option lists, converts the text to Unicode if possible, determines potential line breaks, and calculates the width of text portions based on font and text options.

As opposed to PDF\_create\_textflow(), which expects all text contents and options in a single call, this function is useful for supplying the text contents and options for a Textflow in separate calls. It will add the supplied text and optlist to a new or existing Textflow. Options specified in optlist will be evaluated before processing text. Both text and optlist may be empty.

If textflow=-1 this function is almost equivalent to PDF\_create\_textflow(). However, unlike PDF\_create\_textflow() this function will not search for inline options in text. It is therefore not necessary to redefine the start character for inline option lists or to specify the length of the text with an inline option (not even for non-Unicode text and UTF-16 text).

This function does not create any output in the generated PDF document, but only prepares the text. Use PDF\_fit\_textflow() to create output with the preprocessed Text-flow handle.

By default, a new line will be forced by the characters U+000B (VT), U+2028 (LS), U+000A (LF), U+000D (CR), CRLF, U+0085 (NEL), U+2029 (PS), and U+000C (FF) in Unicode-compatible fonts. All of these except VT and LS force a new paragraph (which means that the *parindent* option will be effective). FF immediately stops the process of fitting text to the current fitbox (the function *PDF\_fit\_textflow()* will be exited with a return string of *nextpage*).

A horizontal tab character (HT) sets a new start position for subsequent text. The details of this are controlled by the *hortabmethod* and *hortabsize* options.

Soft hyphen characters (SHY) will be replaced with the character specified in the *hyphenchar* option if there is a line break after the soft hyphen.

Vertical writing mode is not supported.

Scope any except object

Table 4.3 Options for PDF create textflow(), PDF add textflow(), and inline options in PDF create textflow()

Table 4.3 Option	ns for PDF_	create_textflow(), PDF_add_textflow(), and inline options in PDF_create_textflow()	
option	explanati	ion	
adjustmethod	(Keyword) Method used to adjust a line when a text portion doesn't fit into a line after compressing or expanding the distance between words subject to the limits specified by the minspacing and maxspacing options. Default: auto.		
	auto	The following methods are applied in order: shrink, spread, nofit, split.	
	clip	Same as nofit, except that the long part at the right edge of the fitbox (taking into account the rightindent option) will be clipped.	
	nofit	The last word will be moved to the next line provided the remaining (short) line will not be shorter than the percentage specified in the nofitlimit option. Even justified paragraphs may look slightly ragged.	
	shrink	If a word doesn't fit in the line the text will be compressed subject to shrinklimit. If it still doesn't fit the nofit method will be applied.	
	split	The last word will not be moved to the next line, but will forcefully be split after the last character in the box. For text fonts a hyphen character will be inserted, but not for symbol fonts or if hyphenchar=none.	
	spread	The last word will be moved to the next line and the remaining (short) line will be justified by increasing the distance between characters in a word, subject to spreadlimit. If justification still cannot be achieved the nofit method will be applied.	
alignment	(Keyword) Specifies formatting for lines in a paragraph. Default: left.		
	left	Left-aligned, starting at leftindent+parindent (for the first line of a paragraph) and at leftindent (all other lines)	
	center	Centered between leftindent and rightindent	
	right	Right-aligned, ending at rightindent	
	justify	Left- and right-aligned	
avoidbreak <sup>1</sup>	(Boolean) If true, try to avoid any line breaks until avoidbreak is reset to false. In other words, the text will be treated as in a non-Unicode compatible font. The splitting procedure is not affected by this option. Default: false		
avoid- emptybegin	(Boolean) If true, empty lines at the beginning of a fitbox will be deleted. Default: false		
charclass¹	char or a	irs, where the first element in each pair is a keyword, and the second element is either a unilist of unichars) The specified unichars will be classified by the specified keyword to determine reaking behaviour of those character(s):  behave like a letter (e.g. a B)  behave like a punctuation character (e.g. + / ; : )  behave like an open parenthesis (e.g. [)  behave like a close parenthesis (e.g. ])	
	default	reset all character classes to PDFlib's builtin defaults	
	•	charclass={ close » open « letter={/: =} punct & }	
	,		

Table 4.3 Option	ions for PDF_create_textflow(), PDF_add_textflow(), and inline options in PDF_create_textflow()		
option	explanation		
charmapping <sup>1</sup>	(List of pairs, where each pair either contains two unichars or a unichar and a list of unichar and integer) Replace individual characters with one or more instances of another character. The option list contains one or more pairs of Unichars. The first character in each pair will be replaced with the second character. Instead of one-to-one mapping the second element in each pair may be an option list containing a unichar and a count:		
	count > o The replacement character will be repeated count times.		
	count < o A sequence of multiple instances of the character will be reduced to the absolute value of the specified number.		
	count = o The character will be deleted.		
	<pre>Examples: charmapping={ hortab space CRLF space LF space CR space } charmapping={ shy {shy 0} } charmapping={ hortab {space 4} }</pre>		
comment	(String) Arbitrary text which will be ignored; useful for commenting option lists or macros		
encoding	(String; must be used with the fontname option; will be ignored if font is specified) Encoding name		
errorpolicy	(Keyword) Controls the behavior in case of an error (see Section 2.6, »Exception Handling«, page 30)		
fixedleading	(Boolean) If true, the first leading value found in each line will be used. Otherwise the maximum of all leading values in the line will be used. Default: false		
fontname	(Name string; must be used with the encoding option; will be ignored if font is specified) Name of the font; remember to put { and } around font names which contain space characters.		
hortabsize <sup>1</sup>	(Float or percentage) Width of a horizontal tab $^2$ . The interpretation depends on the hortabmethod option. Default: 7.5%		
hortabmethod <sup>1</sup>	(Keyword) Treatment of horizontal tabs in the text. If the calculated position is to the left of the current text position, the tab will be ignored. Default: relative.		
	relative The position will be advanced by the amount specified in hortabsize.		
	<b>typewriter</b> The position will be advanced to the next multiple of hortabsize.		
	ruler The position will be advanced to the n-th tab value in the ruler option, where n is the number of tabs found in the line so far. If n is larger than the number of tab positions the relative method will be applied.		
hyphenchar <sup>1</sup>	(Unichar or keyword) Character which replaces a soft hyphen at line breaks. The value o and the keyword none completely suppress hyphens. Default: U+00AD (soft hyphen) if available in the font, U+002D (hyphen-minus) otherwise		
lastalignment	(Keyword) Formatting for the last line in a paragraph. All keywords of the alignment option are supported, plus the following (default: auto):		
	auto Use the value of the alignment option unless it is justify. In the latter case left will be used.		

Table 4.3 Options for PDF create textflow(), PDF add textflow(), and inline options in PDF create textflow()

Table 4.3 Optio	ns for PDF_create_textflow(), PDF_add_textflow(), and inline options in PDF_create_textflow()		
option	explanation		
leader	(Option list) Specifies filler text (e.g. dot leaders) which will be inserted repeatedly. Leaders will be inserted until the next tab position, or the end of the line if no tab is available. Leaders never span more than one line (default: no leader):  alignment (Keyword) Alignment of the leader (default: grid):  center  The leader is centered between the last text fragment (or the start of the line if there is no text) and the tab position (or the end of the line if there is no tab).  grid  PDFlib will snap the position of the first leader character to the next multiple of one half of the width of the leader text. This may result in a gap between the text and the leader of at most 50% of the width of the leader.  justify  The leader is justified between the last text fragment (or the start of the line if there is no text) and the tab position (or the end of the line if there is no tab) by applying a suitable character spacing.  left  The leader starts immediately after the last text fragment (or the start of the line if there is no text).  The leader stops immediately before the tab position (or the end of the line if there is no tab).  The following suboptions of the leader option in PDF_fit_textline() are also supported (see Table 4.1): encoding, fillcolor, font, fontname, fontsize, text, yposition.		
leading	(Float or percentage) Distance between adjacent text baselines <sup>3</sup> . The actual value will be determined as follows: if there are option lists at the beginning of a line, the leading will be determined by the last relevant option (font, fontsize, leading, etc.). If there are additional option lists on the same line, any options relevant for leading will only be taken into account if fixedleading=false. If there are no option lists in the line at all, the previous leading value will be taken into account. Default: 100%		
leftindent	(Float or percentage) Left indent of text lines². If leftindent is specified within a line and the resulting position is to the left of the current text position, this option will be ignored for this line. Default: o		
mark	(Integer) Store the supplied number internally as a mark. The mark which has been stored least recently can later be retrieved with PDF_info_textflow(). This may be useful for determining which portions of text have already been placed on the page.		
matchbox	(Option list) Option list with matchbox details according to Table 4.13		
maxspacing <sup>1</sup> minspacing <sup>1</sup>	(Float or percentage) Maximum or minimum distance between words (in user coordinates, or as a percentage of the width of the space character). The calculated word spacing is limited by the provided values (but the wordspacing option will still be added). Defaults: minspacing=50%, maxspacing=500%		
minlinecount	(Integer) Minimum number of lines in the last paragraph in the fitbox. If there are fewer lines they will be placed in the next fitbox. The value 2 can be used to prevent single lines of a paragraph at the end of a fitbox (»orphans«). Default: 1		
nextline nextparagraph	(Boolean) Force a new line or paragraph, even in fonts which are not Unicode-compatible.		
nofitlimit	(Float or percentage) Lower limit for the length of a line with the nofit method <sup>2</sup> . Default: 75%.		
parindent	(Float or percentage) Left indent of the first line of a paragraph². The amount will be added to leftindent. Specifying this option within a line will act like a tab. Default: o		
resetfont	(Boolean) Reset font and fontsize to their previous values. This may be useful to reset the font after inserts, such as italic text. The font option has precedence over this option. This command only makes sense after the second setting of any font-related parameters, and will be ignored otherwise.		
return	(String; must not start with an underscore _ character) Exit PDF_create_textflow() or PDF_add_textflow() with the supplied string as return value.		
rightindent	(Float or percentage) Right indent of all text lines². Default: 0		

Table 4.3 Options for PDF\_create\_textflow(), PDF\_add\_textflow(), and inline options in PDF\_create\_textflow()

option	explanation		
ruler¹	(List of floats or percentages) List of absolute tab positions for hortabmethod=ruler². The list may contain up to 32 non-negative entries in ascending order. Default: integer multiples of hortabsize		
shrinklimit	(Percentage) Lower limit for compressing text with adjustmethod=shrink; the calculated shrinking factor is limited by the provided value, but will be multiplied with the horizscaling option. Default: 85%		
space	(Float or percentage) The text position will be advanced by the provided value <sup>3</sup> . This also works in fonts which are not Unicode-compatible.		
spreadlimit <sup>1</sup>	(Float or percentage) Upper limit for the distance between characters for the spread method <sup>3</sup> ; the calculated distance will be added to the value of the charspacing option. Default: o		
tabalignchar <sup>1</sup>	(Unichar) Character at which decimal tabs will be aligned. Default: U+002E '.'		
tabalignment <sup>1</sup>	(List of keywords) Alignment for tab stops. Each entry in the list defines the alignment for the corresponding entry in the ruler option. Default: left.  center Text will be centered at the tab position.  decimal The first instance of tabalignchar will be left-aligned at the tab position. If no tabalignchar is found, right alignment will be used instead.  left Text will be left-aligned at the tab position.  right Text will be right-aligned at the tab position.		

textwarning Deprecated, use errorpolicy

3. In user coordinates, or as a percentage of the font size

**Macros for Textflow options.** Option lists for Textflows (either in the *optlist* parameter of *PDF\_create\_textflow()* or *PDF\_add\_textflow()*, or inline in the text supplied to *PDF\_create\_textflow()*) may contain macro definitions and macro calls according to Table 4.4. Macros may be useful for having a central definition of multiply used option values, such as font names, indentation amounts, etc. Before parsing an option list each contained macros will be substituted with the contents of the corresponding option list provided in the macro definition. The resulting option list will then be parsed. The following example demonstrates a macro definition for two macros:

```
<macro {
     comment { The following macros are used as paragraph styles }
     H1 {fontname=Helvetica-Bold encoding=winansi fontsize=14 }
     body {fontname=Helvetica encoding=winansi fontsize=12 }
}>
```

These macros could be used as follows in an option list:

```
<&H1>Chapter 1
<&body>This chapter talks about...
```

The following rules apply to macro definition and use:

- ► Macros may be nested to an arbitrary depth (macro definitions may contain calls to other macros).
- Macros can not be used in the same option list where they are defined. In PDF\_create\_ textflow() a new inline option list which uses the macro can be started immediately after the end of the inline option list in which the macro is defined. When using PDF

<sup>1.</sup> This option does not affect text in fonts which are not Unicode-compatible.

<sup>2.</sup> In user coordinates, or as a percentage of the width of the fitbox

add textflow() one function call is required to define the macro, and another one to use it (since PDF add textflow() accepts only a single option list at a time).

- ► Macro names are case-insensitive.
- Undefined macros will result in an exception.
- Macros can be redefined at any time.

Table 4.4 Option list macro definitions and calls for PDF add/create textflow() and PDF fit textflow()

option	explanation		
comment	(String) Arbitrary text which will be ignored; useful for commenting macros		
macro	(List of pairs) Each pair describes the name and definition of a macro as follows:  name (string) The name of the macro which can later be used for macro calls. Macros which have already been defined can be redefined later. The special name comment will be ignored.  suboptlist An option list which will literally replace the macro name when the macro is called. Leading and trailing whitespace will be ignored.		
&name	The macro with the specified name will be expanded, and the macro name (including the & character) will be replaced by the macro's contents, i.e. the suboptlist which has been defined for the macro (without the surrounding braces). The macro name is terminated by whitespace, {, }, =, or &. Therefore, these characters can not be used as part of a macro name.  Nested macros will be expanded without any nesting limit. Macros contained in string options will also be expanded. Macro substitution must result in a valid option list.		

C++ Java int create\_textflow(String text, String optlist)

Perl PHP int PDF\_create\_textflow(resource p, string text, string optlist)

C int PDF create textflow(PDF \*p, const char \*text, int len, const char \*optlist)

Create a Textflow object from text contents, inline options, and explicit options.

text (Content string) The contents of the Textflow. It may contain text in various encodings, macros (see »Macros for Textflow options«, page 65), and inline option lists according to Table 4.3 and Table 4.5 (see also »Inline option lists for Textflows«, page 67). If text is an empty string, a valid Textflow handle will be returned nevertheless.

len (Clanguage binding only) The length of text in bytes, or o for null-terminated strings.

optlist An option list specifying Textflow options. Options specified in the optlist parameter will be evaluated before those in inline option lists in text so that inline options have precedence over options provided in the optlist parameter. The following options can be used:

- All options of PDF add textflow() (see option list of PDF add textflow() and Table 4.3)
- ► Options for controlling inline option list processing according to Table 4.5: begoptlistchar, endoptlistchar, fixedtextformat, textlen

Returns A Textflow handle which can be used in calls to PDF add textflow(), PDF fit textflow(), PDF info textflow(), and PDF delete textflow(). The handle is valid until the end of the enclosing document scope, or until PDF delete textflow() is called with this handle.By default this function returns -1 (in PHP: o) in case of an error. However, this behavior can be changed with the *errorpolicy* parameter or option.

Details This function accepts options and text to be prepared for Textflow. Unlike PDF\_add\_textflow() the text may contain inline options. Searching for inline option lists can be disabled for parts or all of the text by supplying the textlen option in the optlist parameter (see »Inline option lists for Textflows«, page 67).

This function does not create any output in the generated PDF document, but only prepares the text according to the supplied options. Use PDF\_fit\_textflow() to create output with the resulting Textflow handle.

See the *Details* section of *PDF\_add\_textflow()* for more information regarding special characters, line breaking, etc.

#### Scope any except object

Table 4.5 Additional options for inline option list processing in PDF create textflow()

	. , , , , , , , , , , , , , , , , , , ,
option	explanation
begoptlistchar	(Unichar or keyword) Character which starts inline option lists. Replacing the default character may be useful if this character appears in the text literally (see »Inline option lists for Textflows«, page 67). If textlen is not specified, the begoptlistchar character in the text must be encoded in the same text format and encoding as the preceding text. This means that the Unicode value of begoptlistchar must be chosen such that it is contained in the encoding of the preceding text. The keyword none can be used to completely disable the search for option lists. Default: U+003C (<)
endoptlistchar	(Unichar; U+007D')' is not allowed) Character which terminates inline option lists. Default: U+003F (>)
fixedtextformat	(Boolean; will be ignored in Unicode-aware language bindings; this option doesn't make sense in inline option lists, and can only be used in the optlist parameter) If true, all text fragments and inline options lists will use the same textformat, which must be one of utf8, utf16, utf16be, or utf16le. This is useful if text and inline options come from the same source.  If false, inline option lists including the delimiters must be encoded in textformat=bytes, regardless of the format used for the actual text. This allows the combination e.g. of UTF-16 text with ASCII-encoded inline option lists (the text may come from a Unicode database, while inline options are constructed as ASCII text within the application). Default: false
textlen	(Integer or keyword; required for text in fonts which are not Unicode-compatible, or for text fragments with fixedtextformat=false and textformat=utf16xx in non-Unicode aware languages) Number of bytes or (in Unicode-aware languages) characters before the next inline option list (see »Inline option lists for Textflows«, page 67). The characters are counted before character references are resolved, e.g. <textlen=8>①&lt;&gt;. The keyword all specifies all of the remaining text. Default: the text will be searched for the next occurrence of begoptlistchar.</textlen=8>

**Inline option lists for Textflows.** The content provided in the *text* parameter of *PDF\_create\_textflow()* (but not *PDF\_add\_textflow()*) may include an arbitrary number of option lists (inline options) specifying Textflow options according to Table 4.3. All of these options can alternatively be provided in the *optlist* parameter of *PDF\_create\_textflow()* and *PDF\_add\_textflow()*. The same option can be specified multiply in a single option list; in this case only the last occurrence of an option will be taken into account.

Inline option lists must be enclosed with the characters specified in the *begoptlist-char* and *endoptlistchar* options (by default: < and >). Obviously, conflicts could arise if the character used for starting inline option lists must also be used in the actual text. There are several methods to resolve this conflict, depending on whether or not the text contains any inline option lists. Remember that *PDF\_add\_textflow()* completely separates text and options, so the conflict doesn't arise there.

If the text does not contain any inline options lists you can completely disable the search for inline option lists by one of the following methods:

- ► Set begoptlistchar=none in the optlist parameter of PDF create textflow().
- ► Set the textlen option in the optlist parameter of PDF create textflow() to the length of the full text.

If the text actually contains inline option lists you can avoid the conflict between text contents and the begoptlistchar for starting an inline option list by using one of the following methods:

► Replace all occurrences of the < character in the text with the corresponding numeric or character entity reference (< or &lt;) and start inline option lists with the literal < character:

A<B<fontname=Helvetica encoding=winansi>

► Set the begoptlistchar option in the optlist parameter of PDF create textflow() or an inline option list to a character which is not used in the text (e.g. \$), and use this character to start inline option lists:

<begoptlistchar=\$>A<B\$fontname=Helvetica encoding=winansi>

► Specify the length of the next text fragment (until the start of the next inline option list) in the preceding inline option list using the *textlen* option:

<textlen=3>A<B<fontname=Helvetica encoding=winansi>

Note If an inline option list is provided immediately after another option list, they are assumed to enclose a text fragment of zero length. This is important when supplying the textlen option in the first option list.

C++ Java String fit textflow(int textflow, double llx, double lly, double urx, double ury, String optlist) Perl PHP string PDF fit\_textflow(resource p, int textflow, float llx, float lly, float urx, float ury, string optlist) C const char \*PDF fit textflow(PDF \*p,

int textflow, double llx, double lly, double urx, double ury, const char \*optlist)

Format the next portion of a Textflow into a rectangular area.

**textflow** A Textflow handle returned by a call to PDF create textflow() or PDF add textflow().

*llx*, *lly*, *urx*, *ury* x and y coordinates of the lower left and upper right corners of the target rectangle (the fitbox) in user coordinates. The corners can also be specified in reverse order. Shapes other than a rectangle can be filled with the wrap option.

optlist An option list specifying processing options according to Table 4.6. The following options can be used:

blind, featherlimit, firstlinedist, fitmethod, fontscale, keep, lastlinedist, linespreadlimit, maxlines, minfontsize, orientate, rewind, rotate, showborder, showtabs, verticalaliqn, wrap

Returns A string which specifies the reason for returning from the function:

- stop: all text in the Textflow has been processed.
- nextpage: Waiting for the next page (caused by a form feed character U+000C). Another call to PDF fit textflow() is required for processing the remaining text.
- boxfull: No more space is available in the fitbox, or the maximum number of lines (as specified via the maxlines option) has been placed in the fitbox, or fitmethod=auto

- and *minfontsize* has been specified but the text didn't fit into the fitbox. Another call to *PDF* fit textflow() is required for processing the remaining text.
- ► \_boxempty: The box doesn't contain any text at all after processing. This may happen if the size of the fitbox is too small to hold any text. No more calls to PDF\_fit\_textflow() with the same fitbox should be issued in order to avoid infinite loops.
- ► Any other string: The string supplied to the *return* command in an inline option list.

If there are multiple simultaneous reasons for returning, the first in the list (from top to bottom) will be reported. The returned string is valid until the next call to this function.

The current text and graphics states do not influence the text output created by this function (this is different from PDF\_fit\_textline()). Use fillcolor, strokecolor and other appearance options (see Table 4.1) in PDF\_create\_textflow() or PDF\_add\_textflow() to control the appearance of the text. After returning from this function the text state will be unchanged. However, the textx/texty parameters will be adjusted to point to the end of the generated text output (unless the blind option has been set to true).

Scope page, pattern, template, glyph

Table 4.6 Options for PDF fit textflow()

iable 4.6 Opti	ons for PDF_	Jit_textJiow()	
option	explanation		
blind	(Boolean) If true, no output will be generated, but all calculations will be performed and the formatting results can be checked with PDF_info_textflow(). Default: false		
firstlinedist	(Float, percentage, or keyword) Distance between the top of the fitbox and the baseline for the first line of text, specified in user coordinates, as a percentage of the relevant font size (the first font size in the lining if fixedleading=true, and the maximum of all font sizes in the line otherwise), or as a keyword. Default leading.		
	leading	The leading value determined for the first line; typical diacritical characters such as À will touch the top of the fitbox.	
	ascender	The ascender value determined for the first line; typical characters with larger ascenders, such as d and h will touch the top of the fitbox.	
	capheight	The capheight value determined for the first line; typical capital uppercase characters such as H will touch the top of the fitbox.	
	xheight	The xheight value determined for the first line; typical lowercase characters such as x will touch the top of the fitbox.	
	,	ading=false the maximum of all leading, ascender, xheight, or capheight values found in ne will be used.	
fitmethod	(Keyword)	Specifies the method used to fit the text into the fitbox. Default: clip	
	auto	PDF_fit_textflow() will repeatedly be called in blind mode with reduced font size and other font-related options (see fontscale) until the text fits into the fitbox (but see also option minfontsize)	
	clip	The text will be truncated at the bottom of the fitbox.	
	nofit	The text can extend beyond the bottom of the fitbox.	
fontscale	(Float or percentage) Values of fontsize and absolute values (but not percentages) of leading, minspacing, maxspacing, spreadlimit, and space will be multiplied with the supplied scaling factor or percentage. Default: 1 if rewind=0, otherwise the value supplied with the corresponding call to PDF_fit_textflow().		

Table 4.6 Options for PDF fit textflow()

iabie 4.6 Opti	ions for PDF_fit_textflow()		
option	explanation		
lastlinedist	(Float, percentage, or keyword; will be ignored for fitmethod=nofit) Minimum distance between the baseline for the last line of text and the bottom of the fitbox, specified in user coordinates, as a percentage of the font size (the first font size in the line if fixedleading=true, and the maximum of all font sizes in the line otherwise), or as a keyword. Default: o, i.e. the bottom of the fitbox will be used as baseline, and typical descenders will extend below the fitbox. The following keyword can be used:  descender The descender value determined for the last line; typical characters with descenders, such as g and j will touch the bottom of the fitbox.  If fixedleading=false the maximum of all descender values found in the last line will be used.		
linespread- limit	(Float or percentage; only for verticalalign=justify) Maximum amount in user coordinates or as percentage of the leading for increasing the leading for vertical justification. Default: 200%		
maxlines	(Integer or keyword) Maximum number of lines in the fitbox, or the keyword auto which means that as many lines as possible will be placed in the fitbox. When the maximum number of lines has been placed PDF_fit_textflow() will return the string _boxfull. Default: auto		
minfontsize	(Float or percentage) Minimum font size allowed when text is scaled down to fit into the fitbox, especially for fitmethod=auto. The limit is specified in user coordinates or as a percentage of the height of the fitbox. If the limit is and the text still does not fit the string _boxfull will be returned. Default: 0.1%		
orientate	(Keyword) Specifies the desired orientation of the text when it is placed. Default: north.  north upright east pointing to the right south upside down west pointing to the left		
rewind	<ul> <li>(Integer: -2, -1, o, or 1) State of the supplied Textflow is reset to the state before some other call to PDF_fit_textflow() with the same Textflow handle. Default: o.</li> <li>Rewind to the state before the first call to PDF_fit_textflow().</li> <li>Don't reset the Textflow.</li> <li>Rewind to the state before the last call to PDF_fit_textflow().</li> <li>Rewind to the state before the second last call to PDF_fit_textflow().</li> </ul>		
rotate	(Float) Rotate the coordinate system, using the lower left corner of the fitbox as center and the specified value as rotation angle in degrees. This results in the fitbox and the text being rotated. The rotation will be reset when the text has been placed. Default: o		
showborder	(Boolean) If true, the border of the fitbox will be stroked (using the current graphics state). This may be useful for development and debugging. Default: false		
showtabs	(Keyword) Tab stops and left indents will be visualized with vertical lines as a debugging aid. The lines will be drawn according to the graphics state which was active before calling PDF_fit_textflow() (default: none):  none no lines will be drawn fitbox lines will be drawn over the full height of the fitbox validarea lines will be drawn only in vertical area where they are valid		

Table 4.6 Options for PDF\_fit\_textflow()

, , , , , , , , , , , , , , , , , , , ,					
option	explanation				
verticalalign	(Keyword) Vertical alignment of the text in the fitbox; the firstlinedist and lastlinedist options will be taken into account as appropriate (default: top):				
	top	Formatting will start at the first line, and continue downwards. If the text doesn't fill the fitbox there may be whitespace below the text.			
	center	The text will be vertically centered in the fitbox. If the text doesn't fill the fitbox there may be whitespace both above and below the text.			
	bottom	Formatting will start at the last line, and continue upwards. If the text doesn't fill the fitbox there may be whitespace above the text.			
	justify	The text will be aligned with top and bottom of the fitbox. In order to achieve this the leading will be increased up to the limit specified by linespreadlimit. The height of the first line will only be increased if firstlinedist=leading.			
wrap	(Option list according to Table 4.7) The text will run around the areas specified with the suboptions listed in Table 4.7. This can be used to place graphics within the Textflow and wrap the text around it, or to fill arbitrary shapes with text. The fitbox will be filled according to the even-odd-rule, starting at the border of the fitbox.				
		t, the specified areas will not contain any text (except where they overlap), i.e. the text is around the shapes. This can be used to place graphics inside the shape.			
	Using the addfitbox option the opposite effect can be achieved: the specified areas will be filled with text, and the outside area between the fitbox and the shape will remain empty. This can be used to fill arbitrary shapes (and not only rectangles) with text.				
	Absolute coordinate values will be interpreted in the user coordinate system; percentages will be interpreted in the fitbox coordinate system, i.e. the lower left corner of the fitbox is (0, 0) and the upper right corner is (100, 100). Up to 32 values can be supplied as percentage. Examples:  Exclude the upper right quarter of the fitbox: wrap={ boxes={{50% 50% 100% 100%}} }  Fill a triangular shape: wrap={ addfitbox polygons={{50% 80% 30% 40% 70% 40% 50% 80%}} }  Exclude the area of an image with a matchbox called image1: wrap={ usematchboxes={{ image1 }}}				

Table 4.7 Suboptions for the wrap option of PDF\_fit\_textflow()

rubic 4.7 superfuents of the mark option of the Justice 4.7			
option	explanation		
addfitbox	(Boolean) The fitbox will be added to the wrap area. As a result, the shapes specified with other wrapping options will be filled with text instead of wrapping the text around the shapes. Default: false		
boxes	(List of rectangles) One or more rectangles.		
lineheight	(List with two elements, each being a positive float or a keyword) Defines the vertical extent of the text line to be used for calculating the intersection with wrap elements. Two keywords/floats specify the extent above and below the text baseline. Supported keywords:  none (no extent), xheight, descender, capheight, ascender, fontsize, leading, textrise  Default: {ascender descender}		
usematch- boxes	(List of string lists) The first element in each list is a name string which specifies a matchbox. The second element is either an integer specifying the number of the desired rectangle, or the keyword all to specify all rectangles referring to the selected matchbox. If the second element is missing, it defaults to all. The bounding box of each rectangle will be used as shape for text wrapping.		
offset	(Float or percentage) Horizontal distance between the text and the contour of the wrap area, supplied in user coordinates or as a percentage of the width of the fitbox. This can be used to horizontally extend the wrap area. Default: o		
polygons	(List of polylines) One or more polylines (not necessarily closed). Textflow uses the ascender and descender as vertical extent of a text line.		

C++ Java double info\_textflow(int textflow, String keyword)

Perl PHP float PDF\_info\_textflow(resource p, int textflow, string keyword)

C double PDF info textflow(PDF \*p, int textflow, const char \*keyword)

Query the current state of a Textflow after a call to PDF fit textflow().

**textflow** A Textflow handle returned by a call to PDF\_add/create\_textflow() or PDF\_fill\_textblock() with the textflowhandle option.

**keyword** A keyword specifying the requested information according to Table 4.8.

Returns The value of some Textflow parameter as requested by keyword. This function returns correct geometry information even in blind mode (unlike the textx/texty parameters).

Scope any except object

Table 4.8 Keywords for PDF\_info\_textflow()

Table 4.0 Reywords je	n Pr_mye_textyle n()
keyword	explanation
boxlinecount	Number of lines in the last fitbox
firstparalinecount	Number of lines in the first paragraph of the fitbox
firstlinedist	Distance between the first text baseline and the fictitious baseline above (if fitmethod=top this will be the upper border of fitbox)
lastmark	Number of the last mark found in the processed part of the Textflow in the last fitbox (marks can be set with the mark option)
lastlinedist	Distance between the the last text baseline and the fictitious baseline below, assuming unmodified leading (if fitmethod=bottom this will be the lower border of the fitbox)
leading	The current value of the $leading\ option$ , as determined by the text and options within the Text-flow
lastparalinecount	Number of lines in the last paragraph of the fitbox
leftlinex <sup>1</sup> , leftliney <sup>1</sup>	The ${\it x}$ and ${\it y}$ coordinates of the line with the leftmost start in the most recently filled fitbox, in current user coordinates
maxlinelength	Length of the longest text line in the most recently filled fitbox
maxliney <sup>1</sup>	The y coordinate of the baseline of the longest text line in the most recently filled fitbox, in current user coordinates
minlinelength	Length of the shortest text line in the most recently filled fitbox
minliney <sup>1</sup>	The y coordinate of the baseline of the shortest text line in the most recently filled fitbox, in current user coordinates
remainchars	(Deprecated) Number of characters not yet processed. This count does not include the number of characters in inline option lists and character references. The value may be unreliable because of various text substitution processes (e.g. CR/NL combinations).
returnreason	String index (see Table 2.1) for the return reason of the most recent direct or indirect call to PDF_fit_textflow(). The string will be one of the return strings of PDF_fit_textflow(). This is useful for querying the result of indirect Textflow calls issued internally by PDF_fill_textblock().
rightlinex <sup>1</sup> , rightliney <sup>1</sup>	The x and y coordinates of the line with the rightmost end in the most recently filled fitbox, in current user coordinates

Table 4.8 Keywords for PDF\_info\_textflow()

keyword	explanation
split	Specifies whether text splitting occurred in the last fixbox:  No text line had to be split.  At least one text line had to be split.
textendx, textendy	The x or y coordinate of the current text position after the most recently filled fitbox in current user coordinates
textheight	Height of the bounding box of the whole text (taking firstlinedist and lastlinedist into account) in current user coordinates
textwidth	Width of the bounding box of the whole text in current user coordinates
used	Percentage of text (o100) which has been placed so far
x1, y1, , x4, y4	Coordinates of the bounding box of the whole text (taking firstlinedist and lastlinedist into account) in current user coordinates

<sup>1.</sup> If rotate is different from 0 this value refers to the rotated system.

### C++ Java void delete\_textflow(int textflow)

Perl PHP PDF\_delete\_textflow(resource p, int textflow)

C void PDF\_delete\_textflow(PDF \*p, int textflow)

Delete a Textflow and all associated data structures.

textflow A Textflow handle returned by a call to PDF\_create\_textflow() or PDF\_add\_ textflow().

Textflows which have not been deleted with this function will be deleted automatically at the end of the enclosing document scope. However, failing to call PDF\_delete\_ textflow() may significantly slow down the application if many Textflows are generated.

Scope any

### 4.3 Table Formatting

C++ Java int add table cell(int table, int column, int row, string text, string optlist)

Perl PHP int PDF add table cell(resource p, int table, int column, int row, string text, string optlist)

C int PDF add table cell(PDF \*p,

int table, int column, int row, const char \*text, int len, const char \*optlist)

Add a cell to a new or existing table.

table A valid table handle retrieved with another call to PDF add table cell(), or -1 (in PHP: o) for the first call. The table handle must not yet have been used in a call to PDF fit table(), i.e. all table contents must be defined before placing the table on the page.

column, row Number of the column and row containing the cell. If the cell spans multiple columns and/or rows the numbers of the leftmost column and the topmost row must be supplied. The first column/row has number 1.

text (Content string) Text for filling the cell. If text is not empty it will be used for filling the cell with PDF fit textline().

*len* (C language binding only) Length of *text* (in bytes) for UTF-16 strings. If *len* = 0 a null-terminated string must be provided.

*optlist* An option list specifying table cell formatting details according to Table 4.9. The following options can be used:

- ► General: *errorpolicy*
- Column and row definition: colwidth, colscalegroup, minrowheight, return, rowheight, rowjoingroup, rowscalegroup
- ► Cell definition: checkwordsplitting, colspan, margin, marginleft, marginbottom, marginright, margintop, matchbox, rowspan
- ► Cell contents: fittextline, textflow, fittextflow, image, fitimage, pdipage, fitpdipage

A table handle which can be used in subsequent table-related calls. The return value must be checked for -1 (in PHP: o) which signals an error. In case of an error only the last cell definition will be discarded; no contents will be added to the table, but the table handle is still valid. The returned table handle can not be reused across multiple PDF output documents.

Details A table cell can be filled with images, imported PDF pages, Textflows, or textlines. Multiple content types can be specified for a particular cell in a single function call.

Column widths must be supplied uniformly either in user coordinates, or as percentages. PDFlib will calculate unspecified column widths based on the width of the table's first fitbox: all columns with unspecified widths will have the same widths, so that the table completely spans the fitbox's width. Exception: if a column contains one or more textlines (not Textflows), PDFlib will use the maximum of the text widths in a column as the width of that column.

For vertical text the width of the widest character will be used as column width. For text orientated to west or east twice the text height will be used. The text height is the height of textline matchbox; the default matchbox extends from baseline to capheight.

Row heights will be calculated analogously to column widths. If a row contains only Textflow cells, the default calculation of the row height may lead to undesired results

because the height could be too large. This can be avoided by specifying a minimum row height using the *rowheight* option (PDFlib will adjust the row height to the Textflow anyway). A similar recommendation holds for columns which contain only Textflow oriented to the west or east.

#### Scope any except object

To

Table 4.9 Opti	Table 4.9 Options for PDF_add_table_cell()		
key	explanation		
checkword- splitting	(Boolean) If true, the table formatter will check whether Textflow cells require at least one forced word break. If so, the cell width will be increased in an attempt to avoid word breaks. It is strongly recommended to set adjustmethod=nofit in PDF_add/create_textflow(). With the default of adjustmethod=auto the Textflow could be shrunk in undesired ways (subject to the shrinklimit option). Since in the adjustmethod=auto case the table formatter has to determine the Textflow state without any word breaks iteratively, runtime could dramatically increase if adjustmethod=auto. Default: true		
colscale- group <sup>1</sup>	(String) Name of a column group to which the column will be added. All columns in a group will be scaled uniformly if one of the columns in the group must be enlarged to completely hold long text. If a cell spans multiple columns the affected columns form a scale group automatically.		
colspan	(Integer) Number of columns spanned by the cell. Default: 1		
colwidth <sup>1</sup>	(Float or percentage) Width of the column specified in the column parameter, specified in user coordinates², or as a percentage of the width of the table's first fitbox (see PDF_fit_table()). If percentages are used this option is required, and all column widths must be specified as percentages.		
errorpolicy	(Keyword) Controls the behavior in case of an error (see Section 2.6, »Exception Handling«, page 30)		
fitimage	(Option list; only relevant for images) Option list for PDF_fit_image(). This option list will be applied to place the supplied image in the cell. The lower left corner of the inner cell box will be used as the reference point.  Default: boxsize={ <width> <height>} fitmethod=meet position=center, where <width> and <height> are the calculated width and height of the inner cell box. This calculated option list will be prepended to the user-specified option list. The box size will be calculated automatically; any boxsize option in the supplied option list will be ignored.</height></width></height></width>		
fitpdipage	(Option list; only relevant for PDI pages) Option list for PDF_fit_pdi_page(). This option list will applied to place the supplied page in the cell. The lower left corner of the inner cell box will be used as the reference point.  Default: boxsize={ <width> <height>} fitmethod=meet position=center, where <width> and <height> are the calculated width and height of the inner cell box. This calculated option list will be prepended to the user-specified option list. The box size will be calculated automatically and will be ignored in the supplied option list.</height></width></height></width>		
fittextflow	(Option list; only relevant for Textflows) Option list for PDF_fit_textflow(). This option list will be applied to place the supplied Textflow in the cell. The inner cell box will be used as fitbox.  Default: verticalalign=center lastlinedist=descender. This option list will be prepended to the user-specified option list.		
fittextline	(Option list; only relevant for textlines) Option list for PDF_fit_textline(). This option list will be applied to fit the supplied text into the cell. The lower left corner of the inner cell box will be used as the reference point. Options which have not been specified will be replaced with the respective defaults; the current text state is not taken into account.  Default: boxsize={ <width> <height>} fitmethod=nofit position=center, where <width> and <height> are the calculated width and height of the inner cell box. This calculated option list will be prepended to the supplied option list. The box size will be calculated automatically; any boxsize option in the supplied option list will be ignored.</height></width></height></width>		
image	(Image handle) The image associated with the handle will be placed in the inner cell box.		

Table 4.9 Options for PDF add table cell()

key	explanation
margin marginleft marginbottom marginright margintop	(Float or percentage) Left/bottom/right/top cell margins in user coordinates (must be greater than or equal to 0) or as a percentage of the cell width or height (must be less than 100%). The specified margins define the inner cell box which serves as the fitbox for the cell contents. Default for margin: 0; Default for all others: margin
matchbox	(Option list) Option list with matchbox details according to Table 4.13.
minrow- height¹	(Float or percentage) If a row cannot completely be placed in a table instance, this option specifies whether the row can be split and how small the fragments can get. The minimum fragment size can be specified in user coordinates or as a percentage of the row height. Default: 100%, i.e. no splitting
pdipage	$(\textit{Page handle}) \ \textit{The imported PDF page associated with the handle will be placed in the inner cell box. Default: none}$
return¹	(String) PDF_fit_table() will stop after placing the specified row, and will return the specified string. The string must not start with an underscore character '_'. If the specified row is part of a join group it must be the last row of the group; otherwise an error will occur.
rowheight <sup>1</sup>	(Float or percentage) Height of the row specified in the row parameter, specified in user coordinates <sup>2</sup> , or as a percentage of the height of the table's first fitbox (see PDF_fit_table()). If percentages are used this option is required, and all row heights must be specified as percentages.
rowscale- group <sup>1</sup>	(String) Name of a row group to which the row will be added. All rows in a group will be scaled uniformly if one of the rows in the group must be enlarged to completely hold long text. If a cell spans multiple rows the affected rows form a scale group automatically.
rowjoin- group¹	(String) Name of a row group to which the row will be added. All rows in the group will be kept together in a table instance. The rows in a group must be numbered consecutively. If a cell spans multiple rows the affected rows do not automatically form a join group.
rowspan	(Integer) Number of rows spanned by the cell. Default: 1
textflow	(Textflow handle) The Textflow associated with the handle will be placed in the inner cell box. A Textflow handle can only be used once in a table, and must not be used outside that table. Default: none

- 1. The last specification of this option is dominant; earlier specifications for the same row or column will be ignored.
- 2. More precisely, the coordinate system which is in effect when PDF\_fit\_table() is called for placing the first table instance.

C++ Java String fit\_table(int table, double llx, double lly, double urx, double ury, String optlist)

Perl PHP string PDF\_fit\_table(resource p, int table, float llx, float lly, float urx, float ury, string optlist)

C const char \*PDF fit table(PDF \*p,

int table, double llx, double lly, double urx, double ury, const char \*optlist)

Fully or partially place a table on the page.

*table* A valid table handle retrieved with a call to PDF add table cell().

*Ilx, Ily, urx, ury* Coordinates of the lower left and upper right corners of the target rectangle for the table instance (the fitbox) in user coordinates. The corners can also be specified in reverse order.

*optlist* An option list specifying filling details according to Table 4.10. The following options can be used:

- ► General options: blind, errorpolicy, horshrinklimit, rewind, vertshrinklimit
- ► Table contents: fill, header, footer, stroke

► Visualization aids for development and debugging: *debugshow, showborder, show-cells, showqrid* 

#### Returns

A string which specifies the reason for returning from the function:

- ► \_stop: all rows in the table have been processed.
- \_boxfull: there are still rows to be placed, but not enough space is available in the table's fitbox; another call to PDF\_fit\_table() is required for processing the remaining rows.
- *error*: an error occurred; call *PDF get errmsq()* to obtain details about the problem.
- ► Any other string: the string supplied to the *return* option in a call to *PDF\_add\_table\_cell()*.

#### Details

Place the table on the page. The table cells must have been filled with prior calls to *PDF\_add\_table\_cell()*. If the full table doesn't fit on the page, a table instance is placed; one or more instances can be placed with subsequent calls to this function depending on the return value. The contents of a table cell will be placed in the following order:

- ► Shading: the areas specified with the *fill* option will be filled in the following order: table, colother, colodd, coleven, col#, collast, rowother, rowodd, roweven, row#, rowlast, header, footer.
- ► Matchbox shading: single cell areas which are defined by a *matchbox* definition.
- ► Contents: the specified cell contents will be placed in the following order: image, imported PDF page, Textflow, textline.
- ► Matchbox ruling: single cell areas which are defined by a *matchbox* definition.
- ► Ruling: the lines specified with the *stroke* option will be stroked with *linecap=project-ing* and *linejoin=miter* in the following order: *other*, *horother*, *hor#*, *horlast*, *vertother*, *vert#*, *vertlast*, *frame*. Cells which span multiple rows or columns will not be disturbed by strokes. Similarly, lines will not be stroked around cells with a *matchbox* which specifies border decoration (unless the matchbox uses the inner cell box). The table border lines *verto*, *horo*, *vertN*, *and horN* will be suppressed if *frame* is specified.
- ► Named matchboxes: these can be filled with other elements like annotations, form fields, images etc. outside of the table functions.

#### Scope page, pattern, template, glyph

Table 4.10 Options for PDF\_fit\_table()

key	explanation
blind	(Boolean) If true, all calculations will be performed, but no output will be created. Default: false
debugshow	(Boolean) If true, all errors for tables which are too high, too wide, or where the cells get too small will be suppressed and logged instead. The resulting table instance will be created as a debugging aid although the table is damaged. Default: false
errorpolicy	(Keyword) Controls the behavior in case of an error (see Section 2.6, »Exception Handling«, page 30)

тавте 4.10 Орт	tions for PDF_fit_table()
key	explanation
fill	(List of option lists) This option can be used to fill rows or columns with color (the matchbox option can be used to fill single cells with color, see Section 4.4, »Matchboxes«, page 81). The following suboptions are supported:
	area (Keyword) Table area(s) to be filled: col# column number # in the table collast last column coleven all columns with even numbers (according to col in PDF_add_table_cell()) colodd all columns with odd numbers colother all other columns row# row number # in the table rowlast last body row in the table instance roweven all rows with even numbers (according to row in PDF_add_table_cell()) rowodd all rows with odd numbers header all rows in the header group footer all rows in the footer group rowother all other body rows table complete table area (i.e. all rows in the table)  fillcolor (Color; required) Color for the fill area  Examples: fill all rows in the table with red: fill = { {area=table fillcolor={rgb 1 0 0}} } fill odd-numbered rows with green and even-numbered rows with red: fill = { {area=rowodd fillcolor={rgb 0 1 0}} } }
footer	(Integer) Number of final (footer) rows in the table definition which will be repeated at the bottom of the table instance. Default: o (no footer rows)
header	(Integer) Number of initial (header) rows in the table definition which will be repeated at the top of the table instance. Default: o (no header rows)
horshrinklimit	(Float or percentage) Lower limit for the horizontal shrinking factor which will be used when the table is shrunk to fit in the table's fitbox (if a percentage is supplied) or the absolute difference between the table width and the width of the fitbox (if a float is supplied). Default: 50%
rewind	(Integer: -1, o, or 1) State of the table is reset to the state before some other call to PDF_fit_table(). Currently the following values are supported. Default: o.  Rewind to the state before the first call to PDF_fit_table().  Don't reset the table.  Rewind to the state before the last call to PDF_fit_table().
showborder	(Boolean) If true, the outer border of the table will be stroked using the current graphics state. Default: false
showcells	(Boolean) If true, the border of each inner cell box will be stroked using the current graphics state. Default: false
showgrid	(Boolean) If $true$ , the vertical and horizontal boundary of all columns and rows will be stroked. Default: false

Table 4.10 Options for PDF fit table()

Table 4.10 Opti	able 4.10 Options for PDF_fit_table()		
key	explanation		
stroke	(List of option lists) This option can be used to create stroked lines at the cell borders. The following suboptions are supported:  line (Keyword) Table line(s) to be stroked:  vert# vertical line at the right border of column number #; vert0 is the left table border  vertfirst first vertical line (equivalent to vert0)  vertlast last vertical line		
	vertother all other vertical lines hor# horizontal line at the bottom of row number # in the table; xow0 is the top border horfirst first horizontal line in the table instance horother all other horizontal lines horlast last horizontal line in the table instance frame outer border of the table other all unspecified lines		
	linewidth (Float) Line width, where o means no line. Default: 1		
	strokecolor (Color) Line color. Default: black		
	<pre>dasharray (List of floats) o-8 values for defining a dash pattern (see PDF_setdashpattern()). Default: {}</pre>		
	dashphase (Float) Distance into the dash pattern at which to start the dash (see PDF_setdashpattern( )).  Default: o		
	Examples: stroke all lines with black and linewidth 1: stroke = {line=other} stroke the outer border lines with linewidth 0.5: stroke = { {line=frame linewidth=0.5} } stroke the outer border lines with linewidth 0.5, and all other lines with linewidth 0.1: stroke = { {line=frame linewidth=0.5} {line=other linewidth=0.1} }		
vertshrink- limit	(Float or percentage) The lower limit for the vertical shrinking factor which will be used when the table is shrunk to fit the table's fitbox (if a percentage is supplied) or the absolute difference between the height of the table instance and the height of the fitbox (if a float is supplied). Default: 90%		

C++ Java double info\_table(int table, String keyword)

Perl PHP float PDF\_info\_table(resource p, int table, string keyword)

C double PDF\_info\_table(PDF \*p, int table, const char \*keyword)

Retrieve table information related to the most recently placed table instance.

table A valid table handle retrieved with a call to PDF add table cell(). The table handle must already have been used in at least one call to PDF fit table() since the returned values are meaningful only after placing a table instance on the page.

**keyword** A keyword specifying the requested information according to Table 4.11.

Returns The value of some table parameter as requested by keyword. This function returns correct geometry information even in blind mode.

Scope any except object

Table 4.11 Keywords for PDF\_info\_table()

keyword	explanation
firstbodyrow	Number of the first body row in the most recently placed table instance
height	Height of the table instance

Table 4.11 Keywords for PDF\_info\_table()

keyword	explanation
horboxgap	Difference between the width of the table instance and the width of the fitbox. If the table had to be shrunk the value will specify the deviation from the width of the fitbox (i.e. a negative value).
horshrinking	Horizontal shrinking factor as a percentage of the calculated table width. If the table had to be shrunk horizontally the value will specify the shrinking percentage, ortherwise it will be 100.
lastbodyrow	Number of the last body row in the most recently placed table instance
returnreason	String index of the return reason
rowcount	Number of rows in the most recently placed table instance (including headers and footers)
rowsplit	ı if the last row had to be split, o otherwise
vertboxgap	Difference between the height of the most recently generated table instance and the height of the fitbox. If the table had to be shrunk, the value will specify the deviation from the height of the fitbox (i.e. a negative value).
vert- shrinking	Vertical shrinking factor as a percentage of the calculated table height. If the table had to be shrunk vertically the value will specify the shrinking percentage, ortherwise it will be 100.
width	Width of the table instance
x1, y1, , x4, y4	$Coordinates\ of\ the\ corners\ of\ the\ table\ instance\ in\ user\ coordinates,\ counterclockwise\ starting\ at\ the\ lower\ left\ corner$
xvertline#	x coordinate of the vertical line with number #. xvertline0 is the left table border.
yhorline#	x coordinate of the horizontal line with number #. yhorline0 is the top table border.

C++ Java void delete\_table(int table, String optlist)

Perl PHP PDF\_delete\_table(resource p, int table, string optlist)

C void PDF\_delete\_table(PDF \*p, int table, const char \*optlist)

Delete a table and all associated data structures.

table A valid table handle retrieved with a call to PDF add table cell().

optlist An option list specifying cleanup options according to Table 4.12.

Details Tables which have not been deleted with this function will be deleted automatically at the end of the enclosing document scope.

Scope any

Table 4.12 Options for PDF\_delete\_table()

key	explanation
keephandles	(Boolean) If false, all handles supplied to the textflow, image, and pdipage options of PDF_add_table_cell() will automatically be deleted. Default: false

### 4.4 Matchboxes

Matchboxes are not defined with a dedicated function, but with the *matchbox* option in the function call which creates the actual element:

- ► text lines: PDF\_fit\_textline(), PDF\_fill\_textblock() with the textflow property set to false
- ► Textflow fragments: PDF\_create\_textflow(), PDF\_add\_textflow(), PDF\_fill\_textblock() with the textflow property set to true
- ▶ imported PDF pages: PDF\_fit\_pdi\_page(), PDF\_fill\_pdf\_block()
- ► images and templates: PDF fit image(), PDF fill image block()
- ► table cells: PDF\_add\_table\_cell()

Matchboxes are defined with the *matchbox* option of these functions. It expects an option list which supports the suboptions listed in Table 4.13. Details of the rectangles corresponding to a matchbox can be queried with *PDF\_info\_matchbox()*.

Table 4.13 Suboptions for the matchbox option of various functions

.2 , 3	
option	explanation
fillcolor	(Color) Fill color for the rectangle. Default: none
strokecolor	(Color) Stroke color for the rectangle's border. Default: black
borderwidth	(Float) Line width for the rectangle's border. Default: o
boxheight	(List with two elements, each being a positive float or a keyword; only for textline and Textflow) Defines the vertical extent of the text box. Two values can be specified numerically or via keywords for the extent above and below the baseline:  none (no extent), xheight, descender, capheight, ascender, fontsize, leading, textrise  Textflow: the values corresponding to the text at the beginning of the matchbox will be used. Default: {capheight none}
boxwidth	(Float; only for Textflow) Width of the matchbox. If this option is supplied, horizontal space of the specified width will be inserted between the matchbox option and the next text fragment or the matchbox end specification. This may be useful to reserve space for inserting an image, template, or PDF page in the Textflow. Default: 0
clipping	(List of 4 floats or 4 percentages; only for images and imported PDF pages; will be ignored if the innerbox option has been specified) Coordinates of the lower left and upper right corner of a rectangle within the image or page specifying which part should be displayed. With images, the clipping rectangle can be specified in pixels or as a percentage of the width/height. With PDF pages, the clipping rectangle can be specified in default units or as a percentage of the width/height of the page's crop box. Default: {0% 0% 100%}
dasharray	(Float list) List of o-8 values for defining a dash pattern for the rectangle border in user coordinates (see PDF_setdashpattern()). Default: {}
dashphase	(Float) Distance into the dash pattern at which to start the dash for the rectangle's border (see PDF_setdashpattern()). Default: 0
drawleft drawbottom drawright drawtop	(Boolean) If true, the corresponding border of the rectangle will be drawn. Default: true
end	(Boolean; only for Textflow) Specifies the end of the matchbox. If true, all other matchbox options will be ignored. Matchboxes in Textflows cannot be nested. The width of a Textflow matchbox is defined by the option boxwidth (if specified) and the extent of the text enclosed in the options matchbox and matchbox end. If the end option has not been specified, the matchbox will end after the last character in the Textflow.

Table 4.13 Suboptions for the matchbox option of various functions

option	explanation
innerbox	(Boolean; only for table cells, and TIFF and JPEG images) Table cells: If true, the cell box will be reduced by the margins defined for the cell; otherwise the full cell box will be used.
	TIFF and JPEG images: If the image contains a clipping path the bounding box of the clipping path will be used instead of the full image.  Default: false
linecap	(Integer or keyword) Shape at the end of a path (see PDF_setlinecap()); must be o, 1, or 2, or one of the corresponding keywords butt, round, or projecting. Default: butt
linejoin	(Integer or keyword) Shape at the corners of paths (see PDF_setlinejoin()); must be 0, 1, or 2, or one of the corresponding keywords miter, round, or bevel. Default: miter
margin	(Float or percentage) Additional margin for the matchbox rectangle, specified in user coordinates (must be greater than or equal to 0) or as a percentage of the rectangle width or height (must be less than 100%). Default: 0
name	(Name string) Name of the matchbox which can be used in PDF_info_matchbox(). If the name has already been assigned to a matchbox, another rectangle for this name will be created. Matchbox names can be used until the end of the current page. Default: no name
offsetleft offsetbottom offsetright offsettop	(Float or percentage) User-defined offset from the left/right/bottom/top edge of the calculated initial rectangle and the desired box. The values are specified in user coordinates or as a percentage of the rectangle's width (for offsetleft/offsetright) or height (for offsetbottom/offsettop). Negative values are allowed, and can be used to extend the matchbox. Default of offsetleft/offsetbottom: margin; Default of offsetright/offsettop: -margin
openrect	(Boolean; only for Textflow and table cells) Textflow: if a matchbox rectangle is split to the next line, the right border of the first rectangle and the left border of the second rectangle will not be drawn. Table cells: If a table row is split to the next table instance the bottom border of the first part and the top border of the second part will not be drawn. Default: false
create- wrapbox	(Boolean; only for Textflow) The rectangle(s) comprising the matchbox will be inserted as wrap boxes in the Textflow after they have been calculated. The subsequent lines after the line containing the matchbox will be wrapped around the rectangle(s). Default: false

C++ Java double info\_matchbox(String boxname, int num, String keyword)

Perl PHP float PDF info matchbox(resource p, string boxname, int num, string keyword)

C double PDF info matchbox(PDF \*p,const char \*boxname, int len, int num, const char \*keyword)

Query information about a matchbox on the current page.

**boxname** (Name string) Name of the matchbox. The name must have been defined with the *name* suboption of the *matchbox* option when the matchbox was defined.

**len** (C language binding only) Length of *name* in bytes for UTF-16 strings. If len = o a null-terminated string must be provided.

*num* Number of the requested matchbox rectangle (the first has number 1).

**keyword** A keyword specifying the requested information according to Table 4.14.

Returns The value of some matchbox parameter as requested by *keyword*. If a matchbox with the specified name or number does not exist on the current page all keywords will return the value o.

Scope page, pattern, template, glpyh, path, font

Table 4.14 Keywords for PDF\_info\_matchbox()

keyword	explanation
count	(The num parameter will be ignored) Number of rectangles
exists	1 if the rectangle exists, 0 otherwise
height	Height of the rectangle in user coordinates
width	Width of the rectangle in user coordinates
x1, y1, , x4, y4	Position of the i-th rectangle corner (i=1, 2, 3, 4) in user coordinates. In the coordinate system of the respective fit element (image, text, etc.), x1, y1 correspond to the upper left, x2, y2 to the lower left, x3, y3 to the lower right and x4, y4 to the upper right corner

# 5 Graphics Functions

### 5.1 Graphics State

All graphics state parameters are restored to their default values at the beginning of a page. The default values are documented in the respective function descriptions. Functions related to the text state are listed in Chapter 3, »Text Functions«, page 35.

Note None of the graphics state functions must be used in path scope.

C++ Java void setdash(double b, double w)

Perl PHP PDF setdash(resource p, float b, float w)

C void PDF\_setdash(PDF \*p, double b, double w)

Set the current dash pattern.

**b**, **w** The number of alternating black and white units. **b** and **w** must be non-negative numbers.

Details In order to produce a solid line, set b=w=o. The dash parameter is set to solid at the beginning of each page.

Scope page, pattern, template, glyph

C++ Java void setdashpattern(String optlist)

Perl PHP PDF setdashpattern(resource p, string optlist)

C void PDF\_setdashpattern(PDF \*p, const char \*optlist)

Set a dash pattern defined by an option list.

optlist An option list according to Table 5.1. An empty list will generate a solid line. The following options can be used:

dasharray, dashphase

Table 5.1 Options for PDF setdashpattern()

option	description
dasharray	(List of floats) List of 2-8 alternating values for the lengths of dashes and gaps for stroked paths (measured in the user coordinate system). The array values must be greater than zero. They will be cyclically reused until the complete path is stroked.
dashphase	(Float) Distance into the dash pattern at which to start the dash. Default: o

Details The dash parameter is set to a solid line at the beginning of each page.

Scope page, pattern, template, glyph

C++ Java void setflat(double flatness)

Perl PHP PDF\_setflat(resource p, float flatness)

C void PDF setflat(PDF \*p, double flatness)

Set the *flatness* tolerance.

*flatness* A positive number which describes the maximum distance (in device pixels) between the path and an approximation constructed from straight line segments.

Details The flatness tolerance is set to the default value of 1 at the beginning of each page.

Scope page, pattern, template, glyph

C++ Java void setlinejoin(int linejoin)

Perl PHP PDF setlinejoin(resource p, int linejoin)

C void PDF\_setlinejoin(PDF \*p, int linejoin)

Set the linejoin style.

*linejoin* Specifies the shape at the corners of paths that are stroked, see Table 5.2.

*Details* The *linejoin* style is set to the default value of o at the beginning of each page.

Scope page, pattern, template, glyph

Table 5.2 Values of the linejoin style

### value description (from the PDF reference)

examples

 Miter joins: the outer edges of the strokes for the two segments are continued until they meet. If the extension projects too far, as determined by the miter limit, a bevel join is used instead.



1 Round joins: a circular arc with a diameter equal to the line width is drawn around the point where the segments meet and filled in, producing a rounded corner.



Bevel joins: the two path segments are drawn with butt end caps (see the discussion of the linecap parameter), and the resulting notch beyond the ends of the segments is filled in with a triangle.



C++ Java void setlinecap(int linecap)

Perl PHP PDF\_setlinecap(resource p, int linecap)

C void PDF\_setlinecap(PDF \*p, int linecap)

Set the *linecap* parameter.

*linecap* Controls the shape at the end of a path with respect to stroking, see Table 5.3.

*Details* The *linecap* parameter is set to the default value of o at the beginning of each page.

Scope page, pattern, template, glyph

Table 5.3 Values of the linecap parameter

#### value description (from the PDF reference)

examples

o Butt end caps: the stroke is squared off at the endpoint of the path.



1 Round end caps: a semicircular arc with a diameter equal to the line width is drawn around the endpoint and filled in.



2 Projecting square end caps: the stroke extends beyond the end of the line by a distance which is half the line width and is squared off.



C++ Java void setmiterlimit(double miter)

Perl PHP PDF\_setmiterlimit(resource p, float miter)

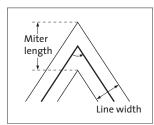
C void PDF\_setmiterlimit(PDF \*p, double miter)

Set the miter limit.

*miter* A value greater than or equal to 1 which controls the spike produced by miter joins.

Details If the linejoin style is set to o (miter join), two line segments joining at a small angle will result in a sharp spike. This spike will be replaced by a straight end (i.e. the miter join).

spike will be replaced by a straight end (i.e. the miter join will be changed to a bevel join) when the ratio of the miter



length and the line width exceeds the miter limit. The miter limit is set to the default value of 10 at the beginning of each page. This corresponds to an angle of roughly 11.5 degrees.

Scope page, pattern, template, glyph

C++ Java void setlinewidth(double width)

Perl PHP PDF setlinewidth(resource p, float width)

C void PDF\_setlinewidth(PDF \*p, double width)

Set the current line width.

width The line width in units of the current user coordinate system.

Details The width parameter is set to the default value of 1 at the beginning of each page.

Scope page, pattern, template, glyph

C++ Java void initgraphics()

Perl PHP PDF initgraphics(resource p)

C void PDF initgraphics(PDF \*p)

Reset all color and graphics state parameters to their defaults.

Details The fill and stroke colors, line width, line cap style, line join style, miter limit, dash pattern, and flatness tolerance settings, and the coordinate system (but not the text state

parameters) are reset to their respective defaults. The current clipping path is not affected. This function may be useful in situations where the program flow doesn't allow for easy use of PDF\_save()/PDF\_restore(). Scope page, pattern, template, glyph

### 5.2 Saving and Restoring Graphics States

C++ Java void save() Perl PHP PDF save(resource p) C void PDF\_save(PDF \*p) Save the current graphics state to a stack. The graphics state contains parameters that control all types of graphics objects. Saving the graphics state is not required by PDF; it is only necessary if the application wishes to return to some specific graphics state later (e.g. a custom coordinate system) without setting all relevant parameters explicitly again. The following items are subject to save/ ► graphics parameters which have been set with the corresponding functions: clipping path, coordinate system, current point, flatness tolerance, line cap style, dash pattern, line join style, line width, miter limit; ► color parameters: fill and stroke colors; graphics parameters which have been set with explicit graphics states in PDF\_set\_ gstate() (see Section 5.4, »Explicit Graphics States«, page 92); ► text position and the following text-related parameters: *charspacing*, *wordspacing*, horizscaling, italicangle, leading, font, fontsize, textrendering, textrise. Pairs of PDF save() and PDF restore() may be nested. Although the PDF specification doesn't limit the nesting level of save/restore pairs, applications must keep the nesting level below 26 in order to avoid printing problems caused by restrictions in the Post-Script output produced by PDF viewers, and to allow for additional save levels required by PDFlib internally. page, pattern, template, glyph; must always be paired with a matching PDF restore() call. PDF save() and PDF restore() calls must be balanced on each page, pattern, template, and glyph description. Params Most text-related parameters are affected by save/restore; see list above. The following parameters are not subject to save/restore: fillrule, kerning, underline, overline, strikeout. C++ Java void restore() Perl PHP PDF\_restore(resource p) C void PDF restore(PDF \*p) Restore the most recently saved graphics state from the stack. Details The corresponding graphics state must have been saved on the same page, pattern, or page, pattern, template, glyph; must always be paired with a matching PDF save() call. Scope PDF save() and PDF restore() calls must be balanced on each page, pattern, template, and glyph description.

## 5.3 Coordinate System Transformations

All transformation functions (PDF\_translate(), PDF\_scale(), PDF\_rotate(), PDF\_skew(), PDF\_concat(), PDF\_setmatrix(), and PDF\_initgraphics()) change the coordinate system used for drawing subsequent objects. They do not affect existing objects on the page at all.

C++ Java void translate(double tx, double ty)

Perl PHP PDF\_translate(resource p, float tx, float ty)

C void PDF\_translate(PDF \*p, double tx, double ty)

Translate the origin of the coordinate system.

*tx*, *ty* The new origin of the coordinate system is the point (*tx*, *ty*), measured in the old coordinate system.

Scope page, pattern, template, glyph

C++ Java void scale(double sx, double sy)

Perl PHP PDF\_scale(resource p, float sx, float sy)

C void PDF scale(PDF \*p, double sx, double sy)

Scale the coordinate system.

*sx*, *sy* Scaling factors in *x* and *y* direction.

Details This function scales the coordinate system by sx and sy. It may also be used for achieving a reflection (mirroring) by using a negative scaling factor. One unit in the x direction in the new coordinate system equals sx units in the x direction in the old coordinate system; analogous for y coordinates.

Scope page, pattern, template, glyph

C++ Java void rotate(double phi)

Perl PHP PDF\_rotate(resource p, float phi)

C void PDF\_rotate(PDF \*p, double phi)

Rotate the coordinate system.

**phi** The rotation angle in degrees.

Details Angles are measured counterclockwise from the positive x axis of the current coordinate system. The new coordinate axes result from rotating the old coordinate axes by *phi* degrees.

Scope page, pattern, template, glyph

C++ Java void skew(double alpha, double beta) Perl PHP PDF skew(resource p, float alpha, float beta) C void PDF skew(PDF \*p, double alpha, double beta) Skew the coordinate system. *alpha*, *beta* Skewing angles in *x* and *y* direction in degrees. Skewing (or shearing) distorts the coordinate system by the given angles in x and y direction. alpha is measured counterclockwise from the positive x axis of the current coordinate system, beta is measured clockwise from the positive y axis. Both angles must be in the range -360° < alpha, beta < 360°, and must be different from -270°, -90°, 90°, and 270°. Scope page, pattern, template, glyph C++ Java void concat(double a, double b, double c, double d, double e, double f) Perl PHP PDF concat(resource p, float a, float b, float c, float d, float e, float f) C void PDF\_concat(PDF \*p, double a, double b, double c, double d, double e, double f) Apply a transformation matrix to the current coordinate system. a, b, c, d, e, f Elements of a transformation matrix. The six values make up a matrix in the same way as in PostScript and PDF (see references). In order to avoid degenerate transformations,  $a^*d$  must not be equal to  $b^*c$ . Details This function applies a matrix to the current coordinate system. It allows for the most general form of transformations. Unless you are familiar with the use of transformation matrices, the use of PDF\_translate(), PDF\_scale(), PDF\_rotate(), and PDF\_skew() is suggested instead of this function. The coordinate system is reset to the default coordinate system (i.e. the current transformation matrix is the identity matrix [1, 0, 0, 1, 0, 0]) at the beginning of each page. Scope page, pattern, template, glyph C++ Java void setmatrix(double a, double b, double c, double d, double e, double f) Perl PHP PDF\_setmatrix(resource p, float a, float b, float c, float d, float e, float f) C void PDF\_setmatrix(PDF \*p, double a, double b, double c, double d, double e, double f) Explicitly set the current transformation matrix. **a, b, c, d, e, f** See PDF concat(). Details This function is similar to PDF concat(). However, it disposes of the current transformation matrix, and completely replaces it with the new matrix. Scope page, pattern, template, glyph

### 5.4 Explicit Graphics States

C++ Java int create\_gstate(String optlist)

Perl PHP int PDF create qstate(resource p, string optlist)

C int PDF\_create\_gstate(PDF \*p, const char \*optlist)

Create a graphics state object subject to various options.

*optlist* An option list containing options for graphics states according to Table 5.4. The following options can be used:

alphaisshape, blendmode, flatness, linecap, linejoin, linewidth, miterlimit, opacityfill, opacitystroke, overprintfill, overprintmode, overprintstroke, renderingintent, smoothness, strokeadjust, textknockout

Returns A graphics state handle that can be used in subsequent calls to PDF\_set\_gstate() during the enclosing document scope.

Details The option list may contain any number of graphics state parameters. Not all parameters are allowed for all PDF versions. The table lists the minimum required PDF version.

Scope document, page, pattern, template, glyph

Table 5.4 Options for PDF\_create\_gstate()

key	explanation and possible values
alphaisshape	(Boolean; PDF 1.4) Sources of alpha are treated as shape (true) or opacity (false). Default: false
blendmode	(Keyword list; PDF 1.4; if used in PDF/A mode it must have the value Normal) Name of the blend mode. Multiple blend modes can be specified. Possible values: Color, ColorDodge, ColorBurn, Darken, Difference, Exclusion, HardLight, Hue, Lighten, Luminosity, Multiply, None, Normal, Overlay, Saturation, Screen, SoftLight. Default: None
flatness	(Float) Maximum distance between a path and its approximation (see PDF_setflat( )), must be > 0
linecap	(Integer or keyword) Shape at the end of a path (see PDF_setlinecap()); must be 0, 1, or 2, or one of the corresponding keywords butt, round, projecting
linejoin	(Integer or keyword) Shape at the corners of paths (see PDF_setlinejoin()); must be 0, 1, or 2, or one of the corresponding keywords miter, round, bevel
linewidth	(Float) Line width (see PDF_setlinewidth( )); must be > 0
miterlimit	(Float) Controls the spike produced by miter joins, which must be >= 1 (see PDF_setmiterlimit( ))
opacityfill	(Float; PDF 1.4; if used in PDF/A mode it must have the value 1) Constant alpha for fill operations; must be $>= 0$ and $<= 1$ .
opacitystroke	(Float; PDF 1.4; if used in PDF/A mode it must have the value 1) Constant alpha for stroke operations; must be $>=$ 0 and $<=$ 1
overprintfill	(Boolean) Overprint for operations other than stroke. Default: false
overprintmode	(Integer) Overprint mode. o means that each color component replaces previously placed marks; mode 1 (called »overprinting default is nonzero overprinting« in Acrobat) means that a color component of o leaves the corresponding component unchanged. Default: 0
overprintstroke	(Boolean) Overprint for stroke operations. Default: false

Table 5.4 Options for PDF\_create\_gstate()

key	explanation and possible values
renderingintent	(Keyword) Color rendering intent used for gamut compression; possible keywords: Auto, AbsoluteColorimetric, RelativeColorimetric, Saturation, Perceptual
smoothness	(Float) Maximum error of a linear interpolation for a shading; must be >= 0 and <= 1
strokeadjust	(Boolean) Whether or not to apply automatic stroke adjustment. Default: false
textknockout	(Boolean; PDF 1.4) With respect to compositing, glyphs in a text object will be treated as separate objects (false) or as a single object (true). Default: true

C++ Java void set\_gstate(int gstate)

Perl PHP PDF\_set\_gstate(resource p, int gstate)

C void PDF\_set\_gstate(PDF \*p, int gstate)

Activate a graphics state object.

**gstate** A handle for a graphics state object retrieved with PDF create gstate().

Details All options contained in the graphics state object will be set. Graphics state options accumulate when this function is called multiply. Options which are not explicitly set in the graphics state object will keep their current values. All graphics state options will be reset to their default values at the beginning of a page.

Scope page, pattern, template, glyph

### 5.5 Path Construction

Table 5.5 lists relevant value key names for this section.

Table 5.5 Keys for PDF\_get\_value() (see Section 2.1, »Parameter Handling«, page 11)

key	explanation
currentx <sup>1</sup> currenty <sup>1</sup>	The x or y coordinate (in units of the current coordinate system), respectively, of the current point. Scope: page, pattern, template, path
ctm_a <sup>1</sup> ctm_b <sup>1</sup> ctm_c <sup>1</sup> ctm_d <sup>1</sup> ctm_e <sup>1</sup> ctm_f <sup>1</sup>	The components of the current transformation matrix (CTM) for vector graphics. Scope: page, pattern, template, path

<sup>1.</sup> Cannot be used with PDF set value() since there are corresponding API functions available for setting these values

Note Make sure to call one of the functions in Section 5.6, "Path Painting and Clipping", page 97, after using the functions in this section, or the constructed path will have no effect, and subsequent operations may raise an exception.

C++ Java void moveto(double x, double y)

Perl PHP PDF\_moveto(resource p, float x, float y)

C void PDF moveto(PDF \*p, double x, double y)

Set the current point for graphics output.

**x**, **y** The coordinates of the new current point.

Details The current point is set to the default value of *undefined* at the beginning of each page.

The current points for graphics and the current text position are maintained separately.

*Scope* page, pattern, template, path, glyph; this function starts path scope.

Params currentx, currenty

C++ Java void lineto(double x, double y)

Perl PHP PDF lineto(resource p, float x, float y)

C void PDF lineto(PDF \*p, double x, double y)

Draw a line from the current point to another point.

**x**, **y** The coordinates of the second endpoint of the line.

Details This function adds a straight line from the current point to (x, y) to the current path. The current point must be set before using this function. The point (x, y) becomes the new current point.

The line will be centered around the »ideal« line, i.e. half of the linewidth (as determined by the value of the *linewidth* parameter) will be painted on each side of the line connecting both endpoints. The behavior at the endpoints is determined by the value of the *linecap* parameter.

Scope path

Params currentx, currenty

C++ Java void curveto(double x1, double y1, double x2, double y2, double x3, double y3) Perl PHP PDF curveto(resource p, float x1, float y1, float x2, float y2, float x3, float y3) C void PDF curveto(PDF \*p, double x1, double y1, double x2, double y2, double x3, double y3) Draw a Bézier curve from the current point, using three more control points. x1, y1, x2, y2, x3, y3 The coordinates of three control points. Details A Bézier curve is added to the current path from the current point to (x3, y3), using (x1, y1) and (x2, y2) as control points. The current point must be set before using this function. The endpoint of the curve becomes the new current point. Scope path Params currentx, currenty C++ Java void circle(double x, double y, double r) Perl PHP PDF\_circle(resource p, float x, float y, float r) C void PDF circle(PDF \*p, double x, double y, double r) Draw a circle. x, y The coordinates of the center of the circle. r The radius of the circle. Details This function adds a circle to the current path as a complete subpath. The point (x + r, y)becomes the new current point. The resulting shape will be circular in user coordinates. If the coordinate system has been scaled differently in x and y directions, the resulting curve will be elliptical. *Scope page*, *pattern*, *template*, *path*, *glyph*; this function starts *path* scope. Params currentx, currenty C++ Java void arc(double x, double y, double r, double alpha, double beta) Perl PHP PDF\_arc(resource p, float x, float y, float r, float alpha, float beta) C void PDF\_arc(PDF \*p, double x, double y, double r, double alpha, double beta) Draw a counterclockwise circular arc segment. **x**, **y** The coordinates of the center of the circular arc segment. r The radius of the circular arc segment. r must be nonnegative. *alpha*, *beta* The start and end angles of the circular arc segment in degrees. This function adds a counterclockwise circular arc segment to the current path, extending from alpha to beta degrees. For both PDF\_arc() and PDF\_arcn(), angles are measured counterclockwise from the positive x axis of the current coordinate system. If there is a current point an additional straight line is drawn from the current point to the starting point of the arc. The endpoint of the arc becomes the new current point.

The arc segment will be circular in user coordinates. If the coordinate system has been scaled differently in *x* and *y* directions the resulting curve will be elliptical.

Scope page, pattern, template, path, glyph; this function starts path scope. Params currentx, currenty C++ Java void arcn(double x, double y, double r, double alpha, double beta) Perl PHP PDF\_arcn(resource p, float x, float y, float r, float alpha, float beta) C void PDF\_arcn(PDF \*p, double x, double y, double r, double alpha, double beta) Draw a clockwise circular arc segment. Details Except for the drawing direction, this function behave exactly like PDF arc(). In particular, the angles are still measured *counterclockwise* from the positive *x* axis. C++ Java void rect(double x, double y, double width, double height) Perl PHP PDF rect(resource p, float x, float y, float width, float height) C void PDF rect(PDF \*p, double x, double y, double width, double height) Draw a rectangle. **x**, **y** The coordinates of the lower left corner of the rectangle. width, height The size of the rectangle. Details This function adds a rectangle to the current path as a complete subpath. Setting the current point is not required before using this function. The point (x, y) becomes the new current point. The lines will be centered around the »ideal« line, i.e. half of the linewidth (as determined by the value of the *linewidth* parameter) will be painted on each side of the line connecting the respective endpoints. Scope page, pattern, template, path, glyph; this function starts path scope. Params currentx, currenty C++ Java void closepath() Perl PHP PDF closepath(resource p) C void PDF\_closepath(PDF \*p) Close the current path. Details This function closes the current subpath, i.e. adds a line from the current point to the starting point of the subpath. Scope path Params currentx, currenty

## 5.6 Path Painting and Clipping

Table 5.6 lists relevant parameter key names for this section (see Section 2.1, »Parameter Handling«, page 11).

Params fillrule

Table 5.6 Path-related keys for PDF_get/set_parameter()	
key	explanation
fillru	Set the current fill rule to winding or evenodd. The fill rule is used by PDF viewers to determine the interior of shapes for the purpose of filling or clipping. Since both algorithms yield the same result for simple shapes, most applications won't have to change the fill rule. The fill rule is reset to the default of winding at the beginning of each page. Scope: page, pattern, template, glyph
Note	Most functions in this section clear the path, and leave the current point undefined. Subsequent drawing operations must therefore explicitly set the current point (e.g. using PDF_moveto()) after one of these functions has been called.
C++ Java	void stroke()
Perl PHP	PDF_stroke(resource p)
	void PDF_stroke(PDF *p)
	Stroke the path with the current line width and current stroke color, and clear it.
Scope	path; this function terminates path scope.
C++ Java	void closepath_stroke()
	PDF_closepath_stroke(resource p)
C void PDF_closepath_stroke(PDF *p)	
	Close the path, and stroke it.
Details	This function closes the current subpath (adds a straight line segment from the current point to the starting point of the path), and strokes the complete current path with the current line width and the current stroke color.
Scope	path; this function terminates path scope.
C++ Java	void fill()
Perl PHP	PDF_fill(resource p)
c	void PDF_fill(PDF *p)
	Fill the interior of the path with the current fill color.
Details	This function fills the interior of the current path with the current fill color. The interior of the path is determined by one of two algorithms (see the <i>fillrule</i> parameter). Open paths are implicitly closed before being filled.
Scope	path; this function terminates path scope.

C++ Java void fill stroke() Perl PHP PDF fill stroke(resource p) C void PDF fill stroke(PDF \*p) Fill and stroke the path with the current fill and stroke color. *Scope* path; this function terminates path scope. Params fillrule C++ Java void closepath fill stroke() Perl PHP PDF closepath fill stroke(resource p) C void PDF\_closepath\_fill\_stroke(PDF \*p) Close the path, fill, and stroke it. Details This function closes the current subpath (adds a straight line segment from the current point to the starting point of the path), and fills and strokes the complete current path. *Scope path*; this function terminates *path* scope. Params fillrule C++ Java void clip() Perl PHP PDF\_clip(resource p) void PDF\_clip(PDF \*p) Use the current path as clipping path, and terminate the path. Details This function uses the intersection of the current path and the current clipping path as the clipping path for subsequent operations. The clipping path is set to the default value of the page size at the beginning of each page. The clipping path is subject to PDF save()/PDF restore(). It can only be enlarged by means of PDF save()/PDF restore(). *Scope path*; this function terminates *path* scope. C++ Java void endpath() Perl PHP PDF\_endpath(resource p) C void PDF endpath(PDF \*p) End the current path without filling or stroking it. Details This function doesn't have any visible effect on the page. It generates an invisible path on the page. *Scope path*; this function terminates *path* scope.

### 5.7 Layers

C++ Java int define\_layer(String name, String optlist)

Perl PHP int PDF define layer(resource p, string name, string optlist)

C int PDF\_define\_layer(PDF \*p, const char \*name, int len, const char \*optlist)

Create a new layer definition (requires PDF 1.5).

*name* (Hypertext string) The name of the layer.

*len* (C language binding only) Length of *name* (in bytes) for UTF-16 strings. If *len = o* a null-terminated string must be provided.

optlist An option list specifying layer settings according to Table 5.7. The following options can be used:

creatorinfo, defaultstate, hypertextencoding, hypertextformat, initialexportstate, initialprintstate, initialviewstate, intent, language, onpanel, pageelement, printsubtype, zoom

Returns A layer handle which can be used in calls to PDF begin layer() and PDF set layer *dependency()* until the end of the enclosing *document* scope.

Details PDFlib will issue a warning if a layer was defined but hasn't been used in the document.

Scope document, page

Table 5.7 Options for PDF define layer()

option	explanation		
creatorinfo	(Option list) An option list describing the content and the creating application. Both of the following entries are required if this option is used:  creator (Hypertext string) The name of the application which created the layer  subtype (String) The type of content. Suggested values are Artwork and Technical.		
defaultstate	(Boolean) Default: true		
hypertext- encoding	(Keyword) Specifies the encoding for the name parameter and the creator option. An empty string is equivalent to unicode. Default: the global hypertextencoding parameter		
hypertext- format	(Keyword) Sets the format for the name parameter. Possible values are bytes, utf8, utf16, utf16le, utf16be, and auto. Default: the value of the hypertextformat parameter		
initial- exportstate	(Boolean) Specifies the layer's recommended export state. If true, Acrobat will include the layer when converting/exporting to older PDF versions or other document formats. Default: true		
initial- printstate (Boolean) The layer's recommended printing state. If true, Acrobat will include the layer the document. Default: true			
initial- viewstate	(Boolean) The layer's recommended viewing state. If true, Acrobat will display the layer when opening the document. Default: true		
intent	(Keyword) Intended use of the graphics: View or Design. Default: View		
language	(Option list) Specifies the language of the layer:  lang (String; required) The language and possibly locale in the format described in Table 2.3 for the lang option  preferred (Boolean) If true this layer is used if there is only a partial match between the layer and the system language. Default: false		

Table 5.7 Options for PDF\_define\_layer()

	option	explanation
	onpanel	(Boolean) If false, the layer name will not be visible in Acrobat's layer panel, and therefore cannot be manipulated by the user. Default: true
pageelement (Keyword) Specifies that the layer contains a pagination artifact: one of HF (header/foor ground image or graphic), BG (background image or graphic), or L (logo).		
	printsubtype (Option list) Specifies whether the layer is intended for printing: subtype (Keyword) One of Trapping, PrintersMarks, or Watermark specifying the kind of the layer. printstate (Boolean) If true, Acrobat will activate the layer contents upon printing.	
	zoom	(List of floats or percentages) One or two values specifying the layer's visibility depending on the zoom

factor (1.0 means a zoom factor of 100 percent). If one value is provided, it will be used as the maximum zoom factor at which the layer should be visible; if two values are provided they specify the minimum and maximum zoom factor. The keyword maxzoom can be used to specify the largest possible zoom factor.

C++ Java void set\_layer\_dependency(String type, String optlist)

Perl PHP PDF\_set\_layer\_dependency(resource p, string type, string optlist)

C void PDF\_set\_layer\_dependency(PDF \*p, const char \*type, const char \*optlist)

Define hierarchical, group, and lock conditions among layers (requires PDF 1.5).

type The type of dependency, which must be one of the following:

- ► *GroupAllOn*: The layer specified in the *depend* option will be visible if all layers specified in the *group* option are visible. Options specific for this type: *depend*, *group*
- ► *GroupAnyOn*: The layers specified in the *depend* option will be visible if any layer specified in the *group* option is visible. Options specific for this type: *depend*, *group*
- GroupAllOff: The layer specified in the depend option will be visible if all layers specified in the group option are invisible. Options specific for this type: depend, group
- ► *GroupAnyOff:* The layer specified in the *depend* option will be visible if any layer specified in the *group* option is invisible. Options specific for this type: *depend*, *group*
- ► Lock: (PDF 1.6) The layers specified in the group option will be locked, i.e. their state cannot be changed interactively in Acrobat. Options specific for this type: group
- Parent: Specify a hierarchical relationship between the layer specified in the parent
  option and the layers specified in the children option. A layer can not belong to more
  than one parent layer. Options specific for this type: children, parent
- ► Radiobtn: Specify a radiobutton relationship between the layers specified in the group option. This means that at most one layer in the group will be visible at a time, which is particularly useful for multiple language layers.

  Options specific for this type: group
- ➤ *Title*: The layer handle specified in the *parent* option does not control any page contents directly, but serves as the parent layer node for the layers specified in the *children* option. Options specific for this type: *children*, *parent*

*optlist* An option list specifying layer dependencies according to Table 5.8.

Scope document, page

Table 5.8 Options for PDF set layer dependency()

option	explanation
children	(List of layer handles; only for type=Parent and Title) One or more layer handles specifying the layers subordinate to the provided parent layer.
depend	(Layer handle; only for type=GroupAllOn, GroupAnyOn, GroupAllOff, and GroupAnyOff) The layer which is controlled by the layers specified in the group option.
group	(List of layer handles; only for type=GroupAllOn, GroupAnyOn, GroupAllOff, GroupAnyOff, Lock, and Radiobtn) One or more layer handles comprising the group. For type=Lock all layers in the group will be locked.
parent	(Layer handle; only for type=Parent and Title) The layer which is the parent of the layers specified in the children option.

C++ Java void begin\_layer(int layer)

Perl PHP PDF\_begin\_layer(resource p, int layer)

C void PDF\_begin\_layer(PDF \*p, int layer)

Start a layer for subsequent output on the page (requires PDF 1.5).

*layer* The layer's handle, which must have been retrieved with *PDF\_define\_layer()*.

Details All content placed on the page after this call, but before any subsequent call to PDF\_begin\_layer() or PDF\_end\_layer() will be part of the specified layer. The content's visibility depends on the layer's settings.

This function activates the specified layer, and deactivates any layer which may be currently active.

Layers for annotations, images, templates, and form fields can also be controlled with the *layer* option of the respective functions. Calling *PDF\_define\_layer()* is not required in these cases.

Scope page

C++ Java void end layer()

Perl PHP PDF end layer(resource p)

C void PDF\_end\_layer(PDF \*p)

Deactivate all active layers (requires PDF 1.5).

Details Content placed on the page after this call will not belong to any layer. All layers must be closed at the end of a page.

In order to switch from layer A to layer B a single call to PDF\_begin\_layer() is sufficient; it is not required to explicitly call PDF\_end\_layer() to close layer A. PDF\_end\_layer() is only required to create unconditional content (which is always visible), and to close all layers at the end of a page.

Scope page

## **6 Color Functions**

### 6.1 Setting Color and Color Space

Table 6.1 lists relevant parameter key names for this section (see Section 2.1, »Parameter Handling«, page 11).

Table 6.1 Color-related keys for PDF get/set parameter()

key	explanation
preserveold- pantonenames	If false, old-style Pantone spot color names will be converted to the corresponding new color names, otherwise they will be preserved. Default: false. Scope: any
spotcolorlookup	If false, PDFlib will not use its internal database of spot color names. This can be used to provide custom definitions of known spot colors, which may be required as a workaround to match the definitions used by other applications. This feature should be used with care, and is not recommended. Default: true. Scope: any

**Color spaces.** PDFlib clients may specify the colors used for filling and stroking the interior of paths and text characters. Colors may be specified in several color spaces (each list item starts with the corresponding color space keyword for *PDF\_setcolor()* and color options):

- ► gray: Gray values between o=black and 1=white;
- ► rgb: RGB triples, i.e. three values between o and 1 specifying the percentage of red, green, and blue; (o, o, o)=black, (1, 1, 1)=white. The commonly used RGB color values in the range o-255 must be divided by 255 in order to scale them to the range o-1 as required by PDFlib.
- ► cmyk: Four CMYK values between o = no color and 1 = full color, representing cyan, magenta, yellow, and black values; (o, o, o, o)=white, (o, o, o, o, 1)=black. Note that this is different from the RGB specification.
- *iccbasedgra/rqb/cmyk*: ICC-based colors are specified with the help of an ICC profile.
- ► spot: Spot color (separation color space): a predefined or arbitrarily named custom color with an alternate representation in one of the other color spaces above; this is generally used for preparing documents which are intended to be printed on an off-set printing machine with one or more custom colors. The tint value (percentage) ranges from o = no color to 1 = maximum intensity of the spot color.
- ► *lab*: Device-independent colors in the CIE L\*a\*b\* color space are specified by a luminance value in the range o-100 and two color values in the range -127 to 128.
- ► pattern: tiling pattern with an object composed of arbitrary text, vector, or image graphics.
- ► Shadings (smooth blends) provide a gradual transition between two colors, and are based on another color space. Shadings can be created with *PDF shading()*.
- ► The indexed color space is a not really a color space on its own, but rather an efficient coding of another color space. It will automatically be generated when an indexed (palette-based) image is imported, but cannot be specified directly.

The default color for stroke and fill operations is black.

**Color specification in option lists.** See Section 1.2, »Option Lists«, page 6, for a description and examples of the color data type in option lists.

C++ Java void setcolor(String fstype, String colorspace, double c1, double c2, double c3, double c4) Perl PHP PDF setcolor(resource p, string fstype, string colorspace, float c1, float c2, float c3, float c4) C void PDF setcolor(PDF \*p.

const char \*fstype, const char \*colorspace, double c1, double c2, double c3, double c4)

Set the current color space and color.

**fstype** One of *fill, stroke*, or *fillstroke* to specify that the color is set for filling, stroking, or both.

colorspace One of gray, rgb, cmyk, spot, pattern, iccbasedgray, iccbasedrgb, iccbasedcmyk, or *lab* to specify the color space.

PDF/X-1a: colorspace=rgb, iccbasedgray/rgb/cmyk, and lab are not allowed.

PDF/X-3: colorspace=gray requires that the defaultgray option in PDF begin page ext() has been set unless the PDF/X output intent is a grayscale or CMYK device. colorspace= rgb requires that the defaultrgb option in PDF begin page ext() has been set unless the PDF/X output intent is an RGB device. colorspace=cmyk requires that the defaultcmyk option in PDF begin page ext() has been set unless the PDF/X output intent is a CMYK device. Using iccbasedqray/rqb/cmyk and lab color requires an ICC profile in the output intent (a standard name is not sufficient in this case).

PDF/A: colorspace=gray requires that an output intent (any type) has been specified. colorspace= rgb or cmyk requires that an RGB or CMYK output intent has been specified, respectively.

c1, c2, c3, c4 Color components for the chosen color space. The interpretation of these values depends on the *colorspace* parameter:

- ► *gray: c1* specifies a gray value;
- ► rqb: c1, c2, c3 specify red, green, and blue values.
- ► cmyk: c1, c2, c3, c4 specify cyan, magenta, yellow, and black values;
- ► iccbasedgray: c1 specifies a gray value;
- ► *iccbasedrqb*: *c*<sub>1</sub>, *c*<sub>2</sub>, *c*<sub>3</sub> specify red, green, and blue values;
- ► iccbasedcmyk: c1, c2, c3, c4 specify cyan, magenta, yellow, and black values;
- ► spot: c1 specifies a spot color handle returned by PDF\_makespotcolor(), and c2 specifies a tint value between o and 1:
- ► lab: c1, c2, and c3 specify color values in the CIE L\*a\*b\* color space, interpreted with the D50 illuminant. c1 specifies the L\* (luminance) in the range 0 to 100, and c2, c3 specify the a\*, b\* (chrominance) values in the range -127 to 128.
- ► pattern: c1 specifies a pattern handle returned by PDF begin pattern() or PDF shading pattern().

Details All color values for the gray, rqb, and cmyk color spaces and the tint value for the spot color space must be numbers in the inclusive range o-1. Unused parameters should be set to o.

The fill and stroke color values for the *gray*, rgb, and cmyk color spaces are set to a default value of black at the beginning of each page. There are no defaults for spot and pattern colors.

If the *iccbasedgray/rgb/cmyk* color spaces are used, a suitable ICC profile must have been set before using the *setcolor:iccprofilegray/rgb/cmyk* parameters (see Table 6.3).

Scope

page, pattern (only if the pattern's paint type is 1), template, glyph (only if the Type 3 font's colorized option is true), document; a pattern color can not be used within its own definition. Setting the color in document scope may be useful for defining spot colors with PDF\_makespotcolor().

Params setcolor:iccprofilegray/rgb/cmyk

C++ Java int makespotcolor(String spotname)

Perl PHP int PDF\_makespotcolor(resource p, String spotname)

C int PDF\_makespotcolor(PDF \*p, const char \*spotname, int reserved)

Find a built-in spot color name, or make a named spot color from the current fill color.

**spotname** The name of a built-in spot color, or an arbitrary name for the spot color to be defined. This name is restricted to a maximum length of 126 bytes. Only 8-bit characters are supported in the spot color name; Unicode or embedded null characters are not supported. PANTONE® colors are not supported in PDF/X-1a mode.

**reserved** (C language binding only) Reserved, must be o.

Returns A color handle which can be used in subsequent calls to PDF\_setcolor() throughout the document. Spot color handles can be reused across all pages, but not across documents.

There is no limit for the number of spot colors in a document.

Details If spotname is known in the internal color tables and the spotcolorlookup parameter is true (which is default), the supplied spot color name will be used. Otherwise the (CMYK or other) color values of the current fill color will be used to define the appearance of a new spot color. These alternate values will only be used for screen preview and low-end printing. The supplied spot color name will be used for producing color separations instead of the alternate values.

If *spotname* has already been used in a previous call to *PDF\_makespotcolor()*, the return value will be the same as in the earlier call, and will not reflect the current color.

The special spot color name All can be used to apply color to all color separations, which is useful for painting registration marks. A spot color name of *None* will produce no visible output on any color separation.

Scope page, pattern, template, glyph (only if the Type 3 font's colorized option is true), document; the current fill color must not be a spot color or pattern if a custom color is to be defined.

Params spotcolorlookup, preserveoldpantonenames

### 6.2 ICC Profiles

C++ Java int load iccprofile(String profilename, String optlist)

Perl PHP int PDF load iccprofile(resource p, string profilename, string optlist)

C int PDF\_load\_iccprofile(PDF \*p, const char \*profilename, int len, const char \*optlist)

Search for an ICC profile and prepare it for later use.

**profilename** (Name string) The name of an *ICCProfile* resource, a disk-based or virtual file name, or one of the standard output condition names for PDF/X listed in Table 6.5. The latter is only allowed if the *usage* option is set to *output intent*. Additional standard output intents can be defined withe the *StandardOutput Intent* resource.

**len** (C language binding only) Length of *profilename* (in bytes) for UTF-16 strings. If len = o a null-terminated string must be provided.

**optlist** An option list describing aspects of the profile handling according to Table 6.2. The following options can be used: *description*, *embedprofile*, *errorpolicy*, *metadata*, *usage* 

Table 6.2 Options for PDF\_load\_iccprofile()

key	explanation and possible values		
description	(String) This option is only used if usage=outputintent. It contains the human-readable description of the ICC profile which will be used along with the PDF/X output intent. Default: if profilename refers to a standard output intent, the description will be taken from an internal list; otherwise there will be no description.		
embedprofile	(Boolean) This option is only used if usage=outputintent. Force an embedded ICC profile even if a standard output intent for PDF/X has been provided as profilename. Default: false		
errorpolicy	(Keyword) Controls the behavior in case of an error (see Section 2.6, »Exception Handling«, page 30)		
metadata (Option list; PDF 1.4) Supply metadata for the profile (see Section 12.2, »XMP Metadata«, p			
usage	(Keyword) Describes the intended use of the ICC profile (default: iccbased)  iccbased The ICC profile will be used to define an ICC-based color space for text or graphics, or will be applied to an image.  output intent  The ICC profile will be used to define an output intent (mostly for PDE/X or PDE/X)		

The ICC profile will be used to define an output intent (mostly for PDF/X or PDF/A)

Returns A profile handle which can be used in subsequent calls to PDF\_load\_image() or for setting profile-related parameters. The return value must be checked for -1 (in PHP: o) which signals an error. The returned profile handle can not be reused across multiple PDF documents. Also, the returned handle can not be applied to an image if the usage option is outputintent. There is no limit to the number of ICC profiles in a document. If the function call fails you can request the reason of the failure with PDF\_get\_errmsg().

Details If the usage option is iccbased the named profile will be searched according to the profile search strategy. If the profile is found, it will be checked whether it is suitable (e.g. number of color components). The sRGB profile is always available internally, and must not be configured.

If the *usage* option is *outputintent* the named profile is first searched in an internal list of standard output intents. If this search was unsuccessful, the name will be

searched in the list of user-configured output intents. If the supplied name was found to be a standard output intent according to the built-in or user-configured list, no ICC profile will be searched, and the name supplied with the *description* option will be embedded in the PDF output as the output intent. If the name was not found to be a standard output intent identifier, it is treated as a profile name and the corresponding ICC profile will be embedded in the PDF as output intent.

PDF/X: the output intent must be set either using this function or by copying an imported document's output intent using PDF\_process\_pdi().

PDF/A: the output intent can be set using this function or by copying an imported document's output intent using PDF\_process\_pdi(). However, if only device-independent colors are used in the document no output intent is required. ICC profiles must comply to ICC specification ICC.1:1998-09 and its addendum ICC.1A:1999-04 (internal profile version up to 2.2.0).

Scope document; the output intent should be set immediately after PDF\_begin\_document(). If usage=iccbased the following scopes are also allowed: page, pattern, template, glyph.

Params See Table 6.3 and Table 6.4

Table 6.3 Keys for PDF\_get/set\_parameter() (see Section 2.1, »Parameter Handling«, page 11)

key	explanation
ICCProfile StandardOutputIntent	The corresponding resource file line as it would appear for the respective category in a UPR file. Multiple calls add new entries to the internal list (see also resourcefile in Table 2.1). Scope: any
iccwarning	Deprecated, use errorpolicy

Table 6.4 Keys for PDF\_get/set\_value() (see Section 2.1, »Parameter Handling«, page 11)

key	explanation
icccomponents	Number of color components in the ICC profile referenced by the handle provided in the modifier
setcolor:icc- profilegray	ICC profile which specifies a Gray color space for use with PDF_setcolor(). Scope: document, page, pattern, template, glyph
setcolor:icc- profilergb	ICC profile which specifies an RGB color space for use with PDF_setcolor(). Scope: document, page, pattern, template, glyph
setcolor:icc- profilecmyk	ICC profile which specifies a CMYK color space for use with PDF_setcolor(). Scope: document, page, pattern, template, glyph

Table 6.5 Standard output intents for PDF/X (see www.color.org for more information)

	, , , , , , , , , , , , , , , , , , , ,
Name	Printing process
CGATS TR 001	SWOP (Publication) printing in USA: ANSI CGATS.6.
FOGRA27	ISO/DIS 12647-2:2004, Offset commercial and specialty printing according to ISO 12647-2, positive plates, paper type 1 or 2 (gloss or matte coated offset, 115 g/m2), screen frequency 60/cm.
FOGRA28	ISO/DIS 12647-2:2004, Offset commercial and specialty printing according to ISO 12647-2, positive plates, paper type 3 (coated web, 60 g/m2), screen frequency 60/cm.
FOGRA29	ISO/DIS 12647-2:2004, Offset commercial and specialty printing according to ISO 12647-2, positive plates, paper type 4 (uncoated white offset, 120 g/m2), screen frequency 60/cm.
FOGRA30	ISO/DIS 12647-2:2004, Offset commercial and specialty printing according to ISO 12647-2, positive plates, paper type 5 (uncoated, slightly yellowish, offset, 115 g/m2), screen frequency 60/cm.
FOGRA31	ISO/DIS 12647-2:2003, Continuous forms printing according to ISO 12647-2, positive plates, paper type 2 (matt coated offset, 115 g/m2), screen frequency 60/cm.
FOGRA32	ISO/DIS 12647-2:2004, Continuous forms printing according to ISO 12647-2, positive plates, paper type 4 (white uncoated offset, 80 g/m2), screen frequency 60/cm.
FOGRA33	ISO/DIS 12647-2:2004, Continuous forms printing according to ISO 12647-2, positive plates, paper type 2 (matte coated offset, 115 g/m2), screen frequency 54/cm.
FOGRA34	ISO/DIS 12647-2:2004, Continuous forms printing according to ISO 12647-2, positive plates, paper type 4 (white uncoated offset, 120 g/m2), screen frequency 60/cm.
FOGRA35	ISO/DIS 12647-2:2004, Continuous forms printing according to ISO 12647-2, negative plates, paper type 2 (matte coated offset, 115 g/m2), screen frequency 54/cm.
FOGRA36	ISO/DIS 12647-2:2004, Continuous forms printing according to ISO 12647-2, negative plates, paper type 4 (white uncoated offset, 120 g/m2), screen frequency 54/cm.
FOGRA37	ISO/DIS 12647-2:2004, Continuous forms printing according to ISO 12647-2, negative plates, paper type 2 (matte coated offset, 115 g/m2), screen frequency 60/cm.
FOGRA38	ISO/DIS 12647-2:2004, Continuous forms printing according to ISO 12647-2, negative plates, paper type 4 (white uncoated offset, 120 g/m2), screen frequency 60/cm.
IFRA26	ISO/DIS 12647-3:2004, Coldset offset printing, contact exposed negative acting plates or computer to plate (tone value increase of 26%), newsprint, screen ruling 40 lines per cm.
IFRA30	ISO/DIS 12647-3:2004, Coldset offset printing, contact exposed negative acting plates or computer to plate (tone value increase of 30%), newsprint, screen ruling 40 lines per cm. (Principally applicable to the USA).
JC200103	Japan Color 2001 Coated: ISO 12647-2:2004, sheet-fed offset printing, positive plates, paper type 3, (coated, 105 gsm), screen frequency 69/cm.
JC200104	Japan Color 2001 Uncoated: ISO 12647-2:2004, sheet-fed offset printing, positive plates, paper type 4, (uncoated, 105 gsm), screen frequency 69/cm.
JCN2002	Japan Color 2002 for Newspaper Printing: ISO/DIS 12647-3:2004, coldset offset printing, negative plates, newsprint, screen frequency 39/cm.
JCW2003	Japan Color 2003 for Web Offset: ISO 12647-2:2004, heat-set web offset printing, positive plates, paper type 3, (coated, 70 gsm), screen frequency 69/cm.
_, _, .	

The following standard output intents are deprecated, and should not be used although they are still available: FOGRA11-FOGRA26,

IFRA 22, IFRA 28,

OF COM PO P1 F60, OF COM PO P2 F60, OF COM PO-P3 F60, OF COM PO P4 F60, OF COM NE P1 F60, OF COM NE P2 F60, OF COM NE P3 F60, OF COM NE P4 F60, SC GC2 CO F30, Ifra\_NP\_40lcm\_neg+CTP\_05.00

## 6.3 Patterns and Shadings

C++ Java int begin pattern(double width, double height, double xstep, double ystep, int painttype)

Perl PHP int PDF begin pattern(resource p, float width, float height, float xstep, float ystep, int painttype) C int PDF begin pattern(PDF \*p,

double width, double height, double xstep, double ystep, int painttype)

Start a pattern definition.

*width, height* The dimensions of the pattern's bounding box in points.

**xstep, ystep** The offsets when repeatedly placing the pattern to stroke or fill some object. Most applications will set these to the pattern width and height, respectively.

painttype If painttype is 1 the pattern must contain its own color specification which will be applied when the pattern is used; if *painttype* is 2 the pattern must not contain any color specification but instead the current fill or stroke color will be applied when the pattern is used for filling or stroking.

Returns A pattern handle that can be used in subsequent calls to PDF setcolor() during the enclosing document scope.

Details This function will reset all text, graphics, and color state parameters to their defaults, and establish a coordinate system according to the global topdown parameter. Hypertext functions and functions for opening images must not be used during a pattern definition, but all text, graphics, and color functions (with the exception of the pattern which is in the process of being defined) can be used.

Scope document, page; this function starts pattern scope, and must always be paired with a matching PDF end pattern() call.

Params topdown

C++ Java void end\_pattern()

Perl PHP PDF\_end\_pattern(resource p)

C void PDF\_end\_pattern(PDF \*p)

Finish a pattern definition.

Scope pattern; this function terminates pattern scope, and must always be paired with a matching PDF\_begin\_pattern() call.

C++ Java int shading pattern(int shading, String optlist)

Perl PHP int PDF shading pattern(resource p, int shading, string optlist)

C int PDF shading pattern(PDF \*p, int shading, const char \*optlist)

Define a shading pattern using a shading object (requires PDF 1.4).

**shading** A shading handle returned by PDF shading().

*optlist* An option list describing aspects of the shading pattern according to Table 6.6. The following option can be used: gstate

Returns A pattern handle that can be used in subsequent calls to PDF\_setcolor() during the enclosing document scope.

Details This function can be used to fill arbitrary objects with a shading. To do so, a shading handle must be retrieved using PDF\_shading(), then a pattern must be defined based on this shading using PDF\_shading\_pattern(). Finally, the pattern handle can be supplied to PDF setcolor() to set the current color to the shading pattern.

Scope document, page, font

Table 6.6 Options for PDF shading pattern()

keyexplanation and possible valuesgstate(Handle) A graphics state handle

C++ Java void shfill(int shading)

Perl PHP PDF shfill(resource p, int shading)

C void PDF\_shfill(PDF \*p, int shading)

Fill an area with a shading, based on a shading object (requires PDF 1.4).

**shading** A shading handle returned by PDF shading().

Details This function allows shadings to be used without involving PDF\_shading\_pattern() and PDF\_setcolor(). However, it works only for simple shapes where the geometry of the object to be filled is the same as that of the shading itself. Since the current clip area will be shaded (subject to the extendo and extendo options of the shading) this function will generally be used in combination with PDF\_clip().

Scope page, pattern (only if the pattern's paint type is 1), template, glyph (only if the Type 3 font's colorized option is true), document

C++ Java int shading(String shtype, double x0, double y0, double x1, double y1, double c1, double c2, double c3, double c4, String optlist)

Perl PHP int PDF\_shading(resource p, string shtype, float xo, float yo, float x1, float y1, float c1, float c2, float c3, float c4, string optlist)

C int PDF\_shading(PDF \*p, const char \*shtype, double x0, double y0, double x1, double y1, double c1, double c2, double c3, double c4, const char \*optlist)

Define a blend from the current fill color to another color (requires PDF 1.4 or above).

**shtype** The type of the shading; must be *axial* for linear shadings or *radial* for circle-like shadings.

**xo, yo, x1, y1** For axial shadings, (xo, yo) and (x1, y1) are the coordinates of the starting and ending points of the shading. For radial shadings these points specify the centers of the starting and ending circles.

c1, c2, c3, c4 Color values of the shading's endpoint, interpreted in the current fill color space in the same way as the color parameters in PDF\_setcolor(). If the current fill color space is a spot color space c1 will be ignored, and c2 contains the tint value.

optlist An option list describing aspects of the shading according to Table 6.7. The following options can be used: antialias, extendo, extend1, N, ro, r1

Returns A shading handle that can be used in subsequent calls to PDF\_shading\_pattern() and PDF\_shfill() during the enclosing document scope.

Details The current fill color will be used as the starting color; it must not be based on a pattern.

Scope document, page, font

Table 6.7 Options for PDF\_shading()

key	explanation and possible values
antialias	(Boolean) Specifies whether to activate antialiasing for the shading. Default: false
extendo	(Boolean) Specifies whether to extend the shading beyond the starting point. Default: false
extend1	(Boolean) Specifies whether to extend the shading beyond the endpoint. Default: false
N	(Float) Exponent for the color transition function; must be > 0. Default: 1
ro	(Float; only for radial shadings, and required in this case) Radius of the starting circle
rı	(Float; only for radial shadings, and required in this case) Radius of the ending circle

# 7 Image and Template Functions

Table 7.1 and Table 7.2 list relevant parameter and value key names for this section (see Section 2.1, »Parameter Handling«, page 11).

Table 7.1 Image-related keys for PDF\_get/set\_parameter()

, ,	, ,	
key	explanatio	on
honoriccprofile	Read ICC c	olor profiles embedded in images, and apply them to the image data. Default: true
imagewarning	Deprecated, use errorpolicy	
renderingintent	The rende	ring intent for images. Default: Auto.
	Auto	Do not specify any rendering intent in the PDF file, but use the device's default intent instead. Typical use: unknown cases
	AbsoluteC	olorimetric
		No correction for the device's white point (such as paper white) is made. Colors which are out of gamut are mapped to nearest value within the device's gamut. Typical use: exact reproduction of solid colors; not recommended for other uses
	RelativeCo	olorimetric
		The color data is scaled into the device's gamut, mapping the white points onto one another while slightly shifting colors. Typical use: vector graphics
	Saturation	Saturation of the colors will be preserved while the color values may be shifted.  Typical use: business graphics
	Perceptua	Color relationships are preserved by modifying both in-gamut and out-of-gamut colors in order to provide a pleasing appearance. Typical use: scanned images

Table 7.2 Image-related keys for PDF\_get/set\_value()

key	explanation
imagewidth¹ imageheight¹	Get the width or height, respectively, of an image in pixels. The modifier is the integer handle of the selected image. Scope: page, pattern, template, glyph, document, path
image:iccprofile <sup>1</sup>	Return a handle for the ICC profile embedded in the image referenced by the image handle provided in the modifier.
orientation <sup>1</sup>	Get the orientation value of an image. The modifier is the integer handle of the selected image. For TIFF images containing an orientation tag the value of this tag will be returned; in all other cases 1 will be returned. PDFlib will automatically compensate orientation values different from 1. Scope: page, pattern, template, glyph, document, path
resy <sup>1</sup>	Get the horizontal or vertical resolution of an image, respectively. The modifier is the integer handle of the selected image.  If the value is positive, the return value is the image resolution in pixels per inch (dpi). If the return value is negative, resx and resy can be used to find the aspect ratio of non-square pixels, but don't have any absolute meaning. If the return value is zero, the resolution of the image is unknown. Scope: page, pattern, template, glyph, document, path

Only for PDF\_get\_value()

### 7.1 Images

C++ Java int load image(String imagetype, String filename, String optlist)

Perl PHP int PDF\_load\_image(resource p, string imagetype, string filename, string optlist)

C int PDF load image(PDF \*p,

const char \*imagetype, const char \*filename, int len, const char \*optlist)

Open a disk-based or virtual image file subject to various options.

*imagetype* The string *auto* instructs PDFlib to automatically detect the image file type (this is not possible for CCITT and raw images). Explicitly specifying the image format with one of the strings bmp, ccitt, qif, jpeq, jpeq2000, pnq, raw, or tiff offers slight performance advantages. Type jpeq2000 requires PDF 1.5 or above, and is not allowed in PDF/A or PDF/X mode. Type ccitt is different from a TIFF file which contains CCITT-compressed image data.

*filename* (Name string) Generally the name of the image file to be opened. This must be the name of a disk-based or virtual file; PDFlib will not pull image data from URLs.

If a file with the specified file name cannot be found and imagetype=auto PDFlib will try to determine the appropriate file name suffix automatically; it will append all suffixes from the following list (in both lowercase and uppercase) to the specified *filename* and try to locate a file with that name in the directories specified in the searchpath:

.bmp, .ccitt, .g3, .g4, .fax, .gif, .jpg .jpeg, .jpx, .jp2, .jpf, .jpm, .j2k, .png, .raw, .tif, .tiff

*len* (C language binding only) Length of *filename* (in bytes) for UTF-16 strings. If *len* = 0 a null-terminated string must be provided.

optlist An option list specifying image-related properties according to Table 7.3. The following options can be used:

- ► Color-related options: colorize, honoriccprofile, iccprofile, invert, renderingintent
- ► Clipping and masking options: *clippingpathname*, *honorclippingpath*, *ignoremask*, mask, masked
- ► Special PDF features for using the image: *iconname*, *template*
- ▶ Options for raw and CCITT images: bitreverse, bpc, components, height, K, width
- ► Options for processing the image data: ignoreorientation, inline, page, passthrough
- ► Other options: hypertextencoding, errorpolicy, interpolate, layer, metadata, OPI-1.3, OPI-

Returns An image handle which can be used in subsequent image-related calls. The return value must be checked for -1 (in PHP: 0) which signals an error. The returned image handle can not be reused across multiple PDF documents. If the function call fails you can request the reason of the failure with PDF get errmsg().

Details This function opens and analyzes a raster graphics file in one of the supported formats as determined by the *imagetype* parameter, and copies the relevant image data to the output document. This function will not have any visible effect on the output. In order to actually place the imported image somewhere in the generated output document, PDF fit image() must be used. Opening the same image more than once per generated document is not recommended because the actual image data will be copied to the output document more than once.

PDFlib will open the image file with the provided *filename*, process the contents, and close the file before returning from this call. Although images can be placed multiply within a document (see *PDF\_fit\_image()*), the actual image file will not be kept open after this call.

If *imagetype=raw* or *ccitt*, the *width*, *height*, *components*, and *bpc* options must be supplied since PDFlib cannot deduce those from the image data. The user is responsible for supplying option values which actually match the image. Otherwise corrupt PDF output may be generated, and Acrobat may respond with the message *Insufficient data for an Image*.

If *imagetype=raw*, the length of the supplied image data must be equal to *[width x components x bpc / 8] x height* bytes, with the bracketed term adjusted upwards to the next integer. The image samples are expected in the standard PostScript/PDF ordering, i.e. top to bottom and left to right (assuming no coordinate transformations have been applied). 16-bit samples must be provided with the most significant byte first (big-endian or »Mac« byte order). The polarity of the pixel values is as discussed in Section , »Color spaces«, page 103. If *bpc* is smaller than 8, each pixel row begins on a byte boundary, and color values must be packed from left to right within a byte. Image samples are always interleaved, i.e. all color values for the first pixel are supplied first, followed by all color values for the second pixel, and so on.

PDF/X-1a: RGB images are not allowed.

PDF/X-3: Grayscale images require that the <code>defaultgray</code> option in <code>PDF\_begin\_page\_ext()</code> must have been set unless the PDF/X output intent is a grayscale or CMYK device. RGB images require that the <code>defaultrgb</code> option in <code>PDF\_begin\_page\_ext()</code> must have been set unless the PDF/X output intent is an RGB device. CMYK images require that the <code>defaultcmyk</code> option in <code>PDF\_begin\_page\_ext()</code> must have been set unless the PDF/X output intent is a CMYK device.

PDF/A: Grayscale images require that an output intent has been specified. RGB or CMYK images require that an RGB or CMYK output intent has been specified, respectively.

Scope If the inline option is not provided, the scope is document, page, font, and this function must always be paired with a matching PDF\_close\_image() call. Loading images in document or font scope instead of page scope offers slight output size advantages. If the inline option is provided, the scope is page, pattern, template, glyph, and PDF\_close\_image() must not be called.

Params See Table 7.1 and Table 7.2

Table 7.3 Options for PDF\_load\_image()

key	explanation
bitreverse	(Boolean; only for imagetype=ccitt) If true, do a bitwise reversal of all bytes in the compressed data.  Default: false
bpc	(Integer; only for imagetype=raw; required in this case) Number of bits per component; must be 1, 2, 4, or 8. In PDF 1.5, bpc=16 is also allowed.
clipping- pathname	(String; only for imagetype=tiff and jpeg; will be ignored if honorclippingpath=false) Read the path with the specified name from the image file and use it as clipping path. The named path must be present in the image file. Default: name of the path which is provided as clipping path in the image file

Table 7.3 Options for PDF load image()

Table 7.3 Options for PDF_load_image()		
key	explanation	
colorize	(Spot color handle; will be ignored if the iccprofile option is provided; not for imagetype=jpeg2000) Colorize the image with a spot color handle, which must have been retrieved with PDF_makespotcolor(). The image must be a black and white or grayscale image.	
components	(Integer; only for imagetype=raw; required in this case) Number of image components (channels); must be 1, 3, or 4.	
errorpolicy	(Keyword) Controls the behavior in case of an error (see Section 2.6, »Exception Handling«, page 30)	
height	(Integer; only for imagetype=raw and ccitt; required in this case) Image height in pixels.	
honor- iccprofile	(Boolean; only for imagetype=jpeg, png, and tiff; will be set to false if the colorize option is provided) Read an embedded ICC profile (if any) and apply it to the image. Default: the value of the honoricc-profile parameter.	
honor- clippingpath	$(Boolean; only for {\it imagetype=tiff} \ and \ jpeg) \ Read \ the \ clipping \ path \ from \ the \ image \ file \ if \ available, \ and \ apply \ it \ to \ the \ image. \ Default: \ true$	
hypertext- encoding	(Keyword) Specifies the encoding for the iconname option. An empty string is equivalent to unicode. Default: value of the global hypertextencoding parameter.	
iccprofile	(ICC handle; only for imagetype=jpeg, png, and tiff) Handle of an ICC profile which will be applied to the image. Default: an embedded profile if one is present in the image and honoriccprofile=true.	
iconname	(Hypertext string; will be ignored if inline=true; forces template=true) Attaches a name to the image so that it can be referenced via JavaScript, e.g. to use the image as an icon for form fields.	
ignoremask	(Boolean) Ignores transparency information in the image. Default: false	
ignore- orientation	(Boolean; only for imagetype=tiff) Ignores any orientation tag in the image. This may be useful for compensating wrong orientation information. Default: false	
imagewarning	Deprecated, use errorpolicy	
inline	(Boolean; only for imagetype=ccitt, jpeg, and raw; only recommended when loading bitmap glyphs for Type 3 fonts) If true, the image will be written directly into the content stream of the page, pattern, template, or glyph description (only recommended for the glyphs of Type 3 fonts).	
interpolate	(Boolean; must be false for PDF/A) Enables image interpolation to improve the appearance on screen and paper. This is useful for bitmap images for glyph descriptions in Type 3 fonts. Default: false	
invert	(Boolean; not for imagetype=jpeg2000 unless mask=true) Inverts the image (swap light and dark colors). This can be used as a workaround for images which are interpreted differently by applications. Default: false	
К	(Integer; only for imagetype=ccitt) CCITT parameter for compression scheme selection. Default: o  1	
layer	(Layer handle; PDF 1.5) Layer to which the image will belong. The image will only be visible if the corresponding layer is visible. Note that the image will be tied to the layer. Use PDF_begin_layer() before placing the image if you need different placements of the same image to belong to different layers.	
mask	(Boolean; only for images with one color component, including indexed color). The image is going to be used as a mask. This is required for 1-bit masks, but optional for masks with more than 1 bit per pixel. However, masks with more than 1 bit require PDF 1.4. Default: false. There are two uses for masks:  ► Masking another image: The returned image handle may be used in subsequent calls for opening another image and can be supplied for the masked option.  ► Placing a colorized transparent image: Treat the o-bit pixels in the image as transparent, and colorize the 1-bit pixels with the current fill color.	

#### kev

#### explanation

#### masked

(Image handle) Image handle for an image which will be applied as a mask to the current image. The image handle has been returned by a previous call to PDF\_load\_image() and has not yet been closed. In PDF 1.3 compatibility mode the mask handle must refer to a 1-bit image and must have been loaded with the mask option. In PDF/A and PDF/X mode this option is only allowed with 1-bit masks.

#### metadata

(Option list; PDF 1.4) Supply metadata for the image (see Section 12.2, »XMP Metadata«, page 163).

#### OPI-1.3

(Option list; not for PDF/A and PDF/X) An option list containing OPI 1.3 PostScript comments as option names; the following entries are required:

ALDImageFilename (string), ALDImageDimensions (list of integers), ALDImageCropRect (rectangle with integers), ALDImagePosition (list of floats)

The following entries are optional:

ALDImageID (string), ALDObjectComments (string), ALDImageCropFixed (rectangle), ALDImageResolution (list of floats), ALDImageColorType (keyword; one of Process, Spot, Separation; default: Spot), ALDImageColorType (list of four color values in the range o...1 and a color name), ALDImageTint (float), ALDImageOverprint (boolean), ALDImageType (list of integers), ALDImageGrayMap (list of integers), ALDImageTransparency (boolean), ALDImageAsciiTag (list of integer/string pairs)

The suboption normalizefilename controls the handling of file names: if true, file names will be normalized as mandated by the PDF reference. If false they will be copied to the output without any modification. The latter can be useful to deal with some OPI servers which do not properly process normalized file names. Default: false

#### OPI-2.0

(Option list; not for PDF/A and PDF/X) An option list containing OPI 2.0 PostScript comments as option names; the following entry is required:

ImageFilename (string)

The following entries should either both be present or absent:

ImageCropRect (rectangle), ImageDimensions (list of floats)

The following entries are optional:

MainImage (string), TIFFASCIITag (list of integer/string pairs), ImageOverprint (boolean), ImageInks (the string full\_color, the string registration, or a list containing the string monochrome and string/float pairs for each colorant name and tint), IncludedImageDimensions (list of integers), IncludedImageQuality (integer with one of the values 1, 2, or 3)

The option normalizefilename is also supported (see OPI-1.3).

#### page

(Integer; only for imagetype=gif or tiff; must be 1 if used with other formats) Extract the image with the given number from a multi-page image file. The first image has the number 1. Default: 1

#### passthrough

(Boolean; only for imagetype=tiff or jpeg) Controls handling of TIFF and JPEG image data.

tiff

(Default: true) If true, compressed TIFF image data will be directly passed through to the PDF output if possible. Setting this option to false may help in cases where a TIFF image contains damaged or incomplete data.

jpeg

(Default: false) If false, PDFlib will transcode JPEG image data in order to clean up the data for compatibility with Acrobat. If true, JPEG image data will be directly copied to the PDF output. This option will be ignored for multiscan and certain CMYK JPEG images. Setting this option to true may speed up processing, but certain rare JPEG flavors won't display correctly in Acrobat.

#### renderingintent

(Keyword) Rendering intent for the image. See Table 7.1 for a list of possible keywords and their meaning. Default: the value of the global renderingintent parameter

#### template

(Boolean) If true, generate a PDF Image XObject embedded in a Form XObject (called template in PDFlib) instead of a plain Image XObject. This can be useful for creating templates for form field icons which consist of an image only. It is also required for compatibility with certain OPI servers when using one of the OPI-1.3 or OPI-2.0 options. Default: false. Scope: document

#### width

(Integer; only for imagetype=raw and ccitt; required in this case) Image width in pixels

C++ Java void close image(int image)

Perl PHP PDF close image(resource p, int image)

C void PDF close image(PDF \*p, int image)

Close an image.

*image* A valid image handle retrieved with PDF load image().

This function only affects PDFlib's associated internal image structure. If the image has been opened from file, the actual image file is not affected by this call since it has already been closed at the end of the corresponding PDF load image() call. An image handle cannot be used any more after it has been closed with this function, since it breaks

Scope document, page, font; must always be paired with a matching call to PDF load image() unless the *inline* option has been used.

C++ Java void fit\_image(int image, double x, double y, String optlist)

PDFlib's internal association with the image.

Perl PHP PDF fit image(resource p, int image, float x, float y, string optlist)

C void PDF\_fit\_image(PDF \*p, int image, double x, double y, const char \*optlist)

Place an image or template at position (x, y) on the page, subject to various options.

*image* A valid image or template handle retrieved with one of the PDF load image() or PDF begin template ext() functions.

x, y The coordinates of the reference point in the user coordinate system where the image or template will be located, subject to various options.

optlist An option list specifying placement details according to Table 7.4. The following options can be used:

adjustpage, blind, boxsize, dpi, fitmethod, ignoreclippingpath, ignoreorientation, matchbox, orientate, position, rotate, scale, showborder

Details

The image or template (collectively referred to as an object below) will be placed relative to the reference point (x, y). By default, the lower left corner of the object will be placed at the reference point. However, the orientate, boxsize, position, and fitmethod options can modify this behavior. By default, an image will be scaled according to its resolution value(s). This behavior can be modified with the *dpi*, *scale*, and *fitmethod* options.

Scope page, pattern, template, glyph (only if the Type 3 font's colorized option is true, or if the image is a mask); this function can be called an arbitrary number of times on arbitrary pages, as long as the image handle has not been closed with PDF\_close\_image().

key

explanation

adjustpage

(Boolean; ignored if blind=true) Adjust the dimensions of the current page to the object such that the upper right corner of the page coincides with the upper right corner of the object plus (x, y) with the function parameters x and y. The MediaBox will be adjusted, and all other box entries will be reset to their defaults. With the value o for the position option the following useful cases shall be noted:

x >= 0 and y >= 0

The object is surrounded by a white margin. This margin has thickness y in horizontal direction and thickness x in vertical direction.

x < o and y < o

Horizontal and vertical strips will be cropped from the image.

This option is only effective in scope page, and must not be used when the topdown parameter has been set to true. Default: false

blind

(Boolean) If true, all positioning and scaling calculations will be done, but the object will not be placed on the output page. This is useful for processing the blocks on a page without actually using the page's contents. Default: false

boxsize

(List of floats) Two values specifying the width and height of a box, relative to which the object will be placed and possibly scaled. The lower left corner of the box coincides with the reference point (x, y). Placing the image and fitting it into the box is controlled by the position and fitmethod options. If width=0, only the height is considered; If height=0, only the width is considered. In these cases the object will be placed relative to the vertical line from (x, y) to (x, y) to (x, y), respectively. Default:  $\{0, 0\}$ 

dpi

(List of floats) One or two values specifying the desired image resolution in pixels per inch in horizontal and vertical direction. If a single value is supplied it will be used for both dimensions. With the value o the image's internal resolution will be used if available, or 72 dpi otherwise. As an alternative to the value o, the keyword internal can be supplied. The scaling resulting from this option is relative to the current user coordinate system; if it has been scaled the resulting physical resolution will be different from the supplied values.

This option will be ignored for templates and PDF pages, or if the fitmethod option has been supplied with one of the keywords auto, meet, slice, or entire. Default: internal

fitmethod

(Keyword; will be ignored unless boxsize is supplied) Specifies the method used to fit the object into the box. Default: nofit

**nofit** Position the object only, without any scaling or clipping.

**clip** Position the object, and clip it at the edges of the box.

Position the object according to the position option, and scale it so that it entirely fits into the box while preserving its aspect ratio. Generally at least two edges of the object will meet the corresponding edges of the box. The dpi and scale options are ignored.

auto Same as meet.

meet

slice Position the object according to the position option, and scale it such that it entirely covers

the box, while preserving the aspect ratio and making sure that at least one dimension of the object is fully contained in the box. Generally parts of the object's other dimension will extend beyond the box, and will therefore be clipped. The dpi and scale options are ignored.

entire Position the object according to the position option, and scale it such that it entirely covers the box. Generally this method will distort the object. The dpi and scale options are ignored.

ignoreclippingpath (Boolean; only for TIFF and JPEG images) A clipping path which may be present in the image file will be ignored. Default: false, i.e. the clipping path will be applied

ignoreorientation (Boolean; only for TIFF images) Ignore any orientation tag in the image. This may be useful for compensating wrong orientation information. Default: the value of the ignoreorientation option in PDF\_load\_image()

matchbox

(Option list) Option list with matchbox details according to Table 4.13.

	ptions for PDF_fit_image() and PDF_fit_pdi_page()		
key	explanation		
orientate	(Keyword) Specifies the desired orientation of the object when it is placed. Default: north north upright east pointing to the right south upside down west pointing to the left		
position	(List of floats or keywords) One or two values specifying the position of the reference point (x, y) within the object with {0 0} being the lower left corner of the object, and {100 100} the upper right corner. If the boxsize option has been specified, the position option also specifies the positioning of the box, i.e. the corresponding point in the box will be placed at the reference point (x, y). The values are expressed as percentages of the object's width and height. If both percentages are equal it is sufficient to specify a single float value. Examples:  o or {0 0} lower left corner {50 100} middle of the top edge 50 or {50 50} center of the object The keywords left, center, right (in x direction) or bottom, center, top (in y direction) can be used as equivalents for the values 0, 50, and 100. If only one keyword has been specified the corresponding keyword for the other direction will be added.  Default: {left bottom}		
rotate	(Float) Rotates the coordinate system, using the reference point as center and the specified value as rotation angle in degrees. This results in the box and the object being rotated. The rotation will be reset when the object has been placed. Default: o		
scale	(List of floats) Scales the object in horizontal and vertical direction by the specified scaling factors (not percentages). If both factors are equal it is sufficient to specify a single float value. This option will be ignored if the fitmethod option has been supplied with one of the keywords auto, meet, slice, or entire. Default: 1		
showborder	(Boolean) If true, the border of the fitbox will be stroked (using the current graphics state). This may be useful for development and debugging. Default: false		

### 7.2 Templates

Note The template functions described in this section are unrelated to variable data processing with PDFlib blocks. Use PDF\_fill\_textblock(), PDF\_fill\_imageblock(), and PDF\_fill\_pdfblock() to fill blocks prepared with the PDFlib block plugin (see Chapter 9, »Personalization Functions (PPS)«, page 135).

C++ Java int begin template ext(double width, double height, String optlist)

Perl PHP int PDF begin template ext(resource p, float width, float height, string optlist)

C int PDF\_begin\_template\_ext(PDF \*p, double width, double height, const char \*optlist)

Start a template definition.

*width, height* The dimensions of the template's bounding box in points.

optlist Option list specifying template-related properties.

The following options of PDF\_load\_image() can be used (see Table 7.3):

iconname, layer, metadata, OPI-1.3, OPI-2.0

The following option of PDF\_begin\_page\_ext() can be used (see Table 2.9):

topdown

Returns A template handle which can be used in subsequent image-related calls, especially PDF\_fit image(). There is no error return.

Details This function will reset all text, graphics, and color state parameters to their defaults, and establish a coordinate system according to the global *topdown* parameter.

Hypertext functions and functions for opening images must not be used during a template definition, but all text, graphics, and color functions can be used.

Scope document, page; this function starts template scope, and must always be paired with a matching PDF\_end\_template() call.

C++ Java void end\_template()

Perl PHP PDF\_end\_template(resource p)

C void PDF\_end\_template(PDF \*p)

Finish a template definition.

Scope template; this function terminates template scope, and must always be paired with a matching PDF begin template() call.

C++ Java int begin\_template(double width, double height)

Perl PHP int PDF begin template(resource p, float width, float height)

C int PDF begin template(PDF \*p, double width, double height)

Deprecated, use PDF begin template ext().

### 7.3 Thumbnails

C++ Java void add\_thumbnail(int image)

Perl PHP PDF\_add\_thumbnail(resource p, int image)

void PDF\_add\_thumbnail(PDF \*p, int image)

Add an existing image as thumbnail for the current page.

A valid image handle retrieved with PDF load image().

Details

This function adds the supplied image as thumbnail image for the current page. A thumbnail image must adhere to the following restrictions:

- ► The image must be no larger than 106 x 106 pixels.
- ► The image must use the grayscale, RGB, or indexed RGB color space.
- ► Multi-strip TIFF images can not be used as thumbnails because thumbnails must be constructed from a single PDF image object.

This function doesn't generate thumbnail images for pages, but only offers a hook for adding existing images as thumbnails. The actual thumbnail images must be generated by the client. The client must ensure that color, height/width ratio, and actual contents of a thumbnail match the corresponding page contents.

Since Acrobat 5 and above generates thumbnails on the fly (though not Acrobat 5 or Adobe Reader 6 in the Browser), and thumbnails increase the overall file size of the generated PDF, it is recommended not to add thumbnails, but rely on client-side thumbnail generation instead.

Scope

page; must only be called once per page. Not all pages need to have thumbnails attached to them.

# **8 PDF Import Functions (PDI)**

Note All functions described in this chapter require the additional PDF import library (PDI) which requires PDFlib+PDI or PDFlib Personalization Server (PPS), but is not part of PDFlib Lite and PDFlib. Please visit our Web site for more information on obtaining PDI.

## 8.1 Document and Page

Table 8.1 lists relevant parameter key names for this section (see Section 2.1, »Parameter Handling«, page 11).

Table 8.1 PDI-related keys for PDF get/set parameter()

	,, =
key	explanation
pdi <sup>1</sup>	Returns the string true if the PDI library is attached (which is not true for PDFlib and PDFlib Lite), and false otherwise. Scope: any, null <sup>2</sup>
pdiwarning	Deprecated, use errorpolicy

<sup>1.</sup> Only for PDF get parameter()

C++ Java int open\_pdi\_document(String filename, String optlist)

Perl PHP int PDF open pdi document(resource p, string filename, string optlist)

C int PDF\_open\_pdi\_document(PDF \*p, const char \*filename, int len, const char \*optlist)

Open a disk-based or virtual PDF document and prepare it for later use.

filename (Name string) The name of the PDF file.

optlist An option list specifying PDF open options according to Table 8.2. The following options can be used: infomode, inmemory, errorpolicy, password, repair, requiredmode

*len* (Clanguage binding only) Length of *filename* (in bytes) for UTF-16 strings. If *len* = 0 a null-terminated string must be provided.

Returns

A PDI document handle which can be used for processing individual pages of the document or for querying document properties. A return value of -1 (in PHP: o) indicates that the PDF document couldn't be opened. An arbitrary number of PDF documents can be opened simultaneously. The return value can be used until the end of the enclosing document scope. If the function call fails you can request the reason of the failure with PDF\_get\_errmsg().

Details By default, the document will be rejected if at least one of the following conditions is true:

- ► The document is damaged.
- ► The document uses a higher PDF version than the current PDF document.
- ► The document is encrypted, but the corresponding password has not been supplied in the password option.
- ► The document is not compatible to the current PDF/X or PDF/A output conformance level, or uses an incompatible output intent.

<sup>2.</sup> May be called with a PDF \* argument of NULL or o

► The document is Tagged PDF, and the *tagged* option in *PDF begin document()* is *true*.

Except for the first reason, the *infomode* option can be used to open the document nevertheless. This may be useful to query information about the PDF using the *PDF\_pcos\_get\_\*()* functions, such as encryption, PDF/A or PDF/X status, document info fields, etc.

In order to get more detailed information about the nature of a PDF import-related problem (wrong PDF file name, unsupported format, bad PDF data, etc.), use PDF\_get\_errmsg() to receive a more detailed error message.

PDF/A: the imported document must be compatible to the current PDF/A output conformance level and output intent unless *infomode=true*.

PDF/X: the imported document must be compatible to the current PDF/X output conformance level unless *infomode=true*, and must use the same output intent as the generated document.

Scope object, document, page; in object scope a PDI document handle can only be used in the PDF\_pcos\_get\_\*() functions.

Table 8.2 Options for PDF\_open\_pdi\_document()

Table 8.2 Opti	ons for PDF_open_pdi_document()	
key	explanation	
infomode	(Boolean) If true, the document will be opened such that information can be queried with the pCOS interface, but the pages can not be imported into the current output document. In particular, the following kinds of documents can be opened when infomode=true (default: false if requiredmode=full, otherwise true):  ► PDFs which are not compatible to the current PDF/X or PDF/A conformance level	
	<ul> <li>PDFs with a higher PDF version than the current document</li> <li>Encrypted PDFs where the password is not known (exception: PDF 1.6 documents created with the Distiller setting »Object Level Compression: Maximum«)</li> </ul>	
	► Tagged PDF when the tagged option in PDF_begin_document() is true	
inmemory	(Boolean) If true, PDI will load the complete file into memory and process it from there. This can result in a tremendous performance gain on some systems (especially MVS) at the expense of memory usage. If false, individual parts of the document will be read from disk as needed. Default: false	
errorpolicy	(Keyword) Controls the behavior in case of an error (see Section 2.6, »Exception Handling«, page 30)	
password	(String with a maximum length of 32 characters) Master password required to open a protected PDF document for import. If infomode=true the user password (which may even be empty) is sufficient to query document information. If no password has been supplied at all for an encrypted document the document handle can only be used to query its encryption status.	
pdiwarning	Deprecated, use errorpolicy	
repair	(Keyword) Specifies how to treat damaged PDF input documents. Repairing a document takes more than normal parsing, but may allow processing of certain damaged PDFs. Note that some documen may be damaged beyond repair (default: auto):	
	force Unconditionally try to repair the document, regardless of whether or not it has problems.	
	<b>auto</b> Repair the document only if problems are detected while opening the PDF.	
	<b>none</b> No attempt will be made at repairing the document. If there are problems in the PDF the function call will fail.	
requiredmode	(Keyword) The minimum pcos mode (minimum/restricted/full) which is acceptable when opening the document. The call will fail if the resulting pcos mode would be lower than the required mode. If the call succeeds it is guaranteed that the resulting pcos mode is at least the one specified in this option.	

However, it may be higher; e.g. requiredmode=minimum for an unencrypted document will result in full

mode. Default: full

C++ Java int open pdi(String filename, String optlist, int len)

Perl PHP int PDF open pdi(resource p, string filename, string optlist, int len)

C int PDF open pdi(PDF \*p, const char \*filename, const char \*optlist, int len)

Deprecated; use PDF open pdi document().

C int PDF open pdi callback(PDF \*p, void \*opaque, size t filesize, size t (\*readproc)(void \*opaque, void \*buffer, size t size), int (\*seekproc)(void \*opaque, long offset), const char \*optlist)

Open a PDF document from a custom data source and prepare it for later use.

*opaque* A pointer to some user data that might be associated with the input PDF document. This pointer will be passed as the first parameter of the callback functions, and can be used in any way. PDI will not use the opaque pointer in any other way.

filesize The size of the complete PDF document in bytes.

**readproc** A callback function which copies size bytes to the memory pointed to by buffer. If the end of the document is reached it may copy less data than requested. The function must return the number of bytes copied.

**seekproc** A callback function which sets the current read position in the document. offset denotes the position from the beginning of the document (o meaning the first byte). If successful, this function must return o, otherwise -1.

optlist An option list specifying PDF open options according to Table 8.2. The following options can be used:

infomode, inmemory, password, pdiwarning, requiredmode

Returns A PDI document handle which can be used for processing individual pages of the document or for querying document properties. A return value of -1 indicates that the PDF document couldn't be opened. An arbitrary number of PDF documents can be opened simultaneously. The return value can be used until the end of the enclosing document scope. If the function call fails you can request the reason of the failure with PDF qet errmsq().

Details This is a specialized interface for applications which retrieve arbitrary chunks of PDF data from some data source instead of providing the PDF document in a disk file or in memory.

Scope object, document, page; in object scope a PDI document handle can only be used to query information from a PDF document.

Bindings Only available in the C binding.

C++ Java void close\_pdi\_document(int doc)

Perl PHP PDF close pdi document(resource p, int doc)

C void PDF\_close\_pdi\_document(PDF \*p, int doc)

Close all open PDI page handles, and close the input PDF document.

**doc** A valid PDF document handle retrieved with PDF open pdi document().

Details This function closes a PDF import document, and releases all resources related to the document. All document pages which may be open are implicitly closed. The document handle must not be used after this call. A PDF document should not be closed if more pages are to be imported. Although you can open and close a PDF import document an arbitrary number of times, doing so may result in unnecessary large PDF output files.

Scope object, document, page

C++ Java void close pdi(int doc)

Perl PHP PDF close pdi(resource p, int doc)

C void PDF\_close\_pdi(PDF \*p, int doc)

Deprecated; use PDF close pdi document().

C++ Java int open pdi page(int doc, int pagenumber, String optlist)

Perl PHP int PDF open pdi page(resource p, int doc, int pagenumber, string optlist)

C int PDF\_open\_pdi\_page(PDF \*p, int doc, int pagenumber, const char\* optlist)

Prepare a page for later use with PDF fit pdi page().

**doc** A valid PDF document handle retrieved with PDF open pdi document().

pagenumber The number of the page to be opened. The first page has page number 1.

optlist An option list specifying page options according to Table 8.3. The following options can be used: errorpolicy, hypertextencoding, iconname, infomode, metadata, pdiusebox,

Returns A page handle which can be used for placing pages with PDF fit pdi page(). A return value of -1 (in PHP: 0) indicates that the page couldn't be opened. The return value can be used until the end of the enclosing document scope. If the infomode option was true when the document has been opened with PDF open pdi document(), the handle can not be used with PDF fit pdi page(). If the function call fails you can request the reason of the failure with PDF get errmsg().

Details This function will copy all data comprising the imported page to the output document, but will not have any visible effect on the output. In order to actually place the imported page somewhere in the generated output document, PDF fit pdi page() must be used. In order to get more detailed information about a problem related to PDF import (unsupported format, bad PDF data, etc.) you can call PDF get errmsg().

This function will fail if the PDF version number of the imported document is higher than the PDF version number of the generated PDF output document.

An arbitrary number of pages can be opened simultaneously. If the same page is opened multiply, different handles will be returned, and each handle must be closed exactly once.

Scope document, page

Table 8.3 Options for PDF\_open\_pdi\_page()

	Free 37 - 1 2 Fr 2 - 2 - 3 - 0		
key	explanation		
errorpolicy	(Keyword) Controls the behavior in case of an error (see Section 2.6, »Exception Handling«, page 30)		
hypertext- encoding	(Keyword) Specifies the encoding for the iconname option. An empty string is equivalent to unicode. Default: value of the global hypertextencoding parameter		
iconname	(Hypertext string) Attach a name to the imported page so that it can be referenced via JavaScript, e.g. to use the page as an icon for form fields.		
infomode	Deprecated; use pCOS to query page properties without actually placing the page		
layer	(Layer handle; PDF 1.5) Layer to which the page will belong. The page will only be visible if the corresponding layer is visible. Note that the page will be tied to the layer. Use PDF_begin_layer() before placing the page if you need different placements of the same page to belong to different layers.		
metadata	(Option list; PDF 1.4) Supply metadata for the imported page (see Section 12.2, »XMP Metadata«, page 163)		
pdiusebox	(Keyword) Specifies which box dimensions will be used for determining an imported page's size. Default: crop.  media		
pdiwarning	Deprecated, use errorpolicy		

### C++ Java void close\_pdi\_page(int page)

Perl PHP PDF\_close\_pdi\_page(resource p, int page)

C void PDF\_close\_pdi\_page(PDF \*p, int page)

Close the page handle and free all page-related resources.

page A valid PDF page handle (not a page number!) retrieved with PDF\_open\_pdi\_ page().

Details This function closes the page associated with the page handle identified by page, and re-

leases all related resources. page must not be used after this call.

Scope document, page

C++ Java void fit\_pdi\_page(int page, double x, double y, String optlist)

Perl PHP PDF\_fit\_pdi\_page(resource p, int page, float x, float y, string optlist)

C void PDF\_fit\_pdi\_page(PDF \*p, int page, double x, double y, const char \*optlist)

Place an imported PDF page on the page subject to various options.

**page** A valid PDF page handle (not a page number!) retrieved with PDF\_open\_pdi\_page(). The *infomode* option must have been *false* when opening the document. The page handle must not have been closed.

**x**, **y** The coordinates of the reference point in the user coordinate system where the page will be located, subject to various options.

		<b>optlist</b> An option list specifying scaling and placement details according to Table 7.4. The following options can be used: adjustpage, blind, boxsize, dpi, fitmethod, ignoreclippingpath, ignoreorientation, matchbox, orientate, position, rotate, scale, showborder
<del></del>	Details	This function is similar to PDF_fit_image(), but operates on imported PDF pages instead.
	Scope	page, pattern, template, glyph
<del></del>		

### 8.2 pCOS Functions

All pCOS functions work with paths designating the target object in the PDF document. pCOS paths are discussed in detail in the PDFlib Tutorial.

Note In evaluation mode pCOS will accept input documents up to a maximum of 1 MB or 10 pages. However, the following elements can also be queried for larger documents in evaluation mode: page count, page dimensions, block details, and all universal pseudo objects.

C++ Java double pcos\_get\_number(int doc, string path)

Perl PHP

double PDF\_pcos\_get\_number(resource tet, long doc, string path)

C double PDF\_pcos\_get\_number(PDF \*p, int doc, const char \*path, ...)

Get the value of a pCOS path with type *number* or *boolean*.

**doc** A valid document handle obtained with PDF open pdi document().

*path* A full pCOS path for a numerical or boolean object.

Additional parameters (Clanguage binding only) A variable number of additional parameters can be supplied if the key parameter contains corresponding placeholders (%s for strings or %d for integers; use %% for a single percent sign). Using these parameters will save you from explicitly formatting complex paths containing variable numerical or string values. The client is responsible for making sure that the number and type of the placeholders matches the supplied additional parameters.

The numerical value of the object identified by the pCOS path. For Boolean values 1 will be returned if they are true, and o otherwise.

Scope any

C++ Java const string pcos get string(int doc, string path)

Perl PHP string PDF\_pcos\_get\_string(resource tet, long doc, string path)

C const char \*PDF\_pcos\_get\_string(TET \*tet, int doc, const char \*path, ...)

Get the value of a pCOS path with type name, string, or boolean.

**doc** A valid document handle obtained with PDF open pdi document().

path A full pCOS path for a name, string, or boolean object.

Additional parameters (Clanguage binding only) A variable number of additional parameters can be supplied if the key parameter contains corresponding placeholders (%s for strings or %d for integers; use %% for a single percent sign). Using these parameters will save you from explicitly formatting complex paths containing variable numerical or string values. The client is responsible for making sure that the number and type of the placeholders matches the supplied additional parameters.

Returns A string with the value of the object identified by the pCOS path. For Boolean values the strings *true* or *false* will be returned.

Details

This function will raise an exception if pCOS does not run in full mode and the type of the object is string. As an exception, the objects /Info/\* (document info keys) can also be retrieved in restricted pCOS mode if nocopy=false or plainmetadata=true, and bookmarks[...]/Title and annots[...]/contents can be retrieved in restricted pCOS mode if nocopy=false.

This function assumes that strings retrieved from the PDF document are text strings. String objects which contain binary data should be retrieved with PDF pcos get stream() instead which does not modify the data in any way.

Scope any

C and C++ language bindings: The string will be returned in UTF-8 format. Bindings C binding: The returned string can be used until the next call to this function.

C++ Java const unsigned char \*pcos get stream(int doc, int \*length, string optlist, string path) Perl PHP string PDF\_pcos\_get\_stream(resource tet, long doc, string optlist, string path)

C const unsigned char \*PDF pcos get stream(TET \*tet, int doc, int \*length, const char \*optlist, const char \*path, ...)

Get the contents of a pCOS path with type stream, fstream, or string.

A valid document handle obtained with PDF open pdi document().

length (C and C++ language bindings only) A pointer to a variable which will receive the length of the returned stream data in bytes.

optlist An option list specifying scaling and placement details according to Table 8.4. path A full pCOS path for a stream or string object.

**Additional parameters** (C language binding only) A variable number of additional parameters can be supplied if the key parameter contains corresponding placeholders (%s for strings or %d for integers; use %% for a single percent sign). Using these parameters will save you from explicitly formatting complex paths containing variable numerical or string values. The client is responsible for making sure that the number and type of the placeholders matches the supplied additional parameters.

The unencrypted data contained in the stream or string. The returned data will be empty (in C and C++: NULL) if the stream or string is empty.

If the object has type stream, all filters will be removed from the stream contents (i.e. the actual raw data will be returned). If the object has type *fstream* or *string* the data will be delivered exactly as found in the PDF file, with the exception of ASCII85 and ASCII-Hex filters which will be removed.

Details

This function will throw an exception if pCOS does not run in full mode. As an exception, the object /Root/Metadata can also be retrieved in restricted pCOS mode if nocopy= false or plainmetadata=true. An exception will also be thrown if path does not point to an object of type stream, fstream, or string.

Despite its name this function can also be used to retrieve objects of type string. Unlike PDF pcos qet string(), which treats the object as a text string, this function will not modify the returned data in any way. Binary string data is rarely used in PDF, and cannot be reliably detected automatically. The user is therefore responsible for selecting the appropriate function for retrieving string objects as binary data or text.

Scope any

Bindings C and C++ language bindings: The returned data buffer can be used until the next call to this function.

Note This function can be used to retrieve embedded font data from a PDF. Users are reminded that fonts are subject to the respective font vendor's license agreement, and must not be reused without the explicit permission of the respective intellectual property owners. Please contact your font vendor to discuss the relevant license agreement.

Table 8.4 Options for PDF\_pcos\_get\_stream()

option destription	option	description
--------------------	--------	-------------

(Currently no options are supported)

# 8.3 Other PDI Processing

C++ Java int process\_pdi(int doc, int page, String optlist)

Perl PHP int PDF process pdi(resource p, int doc, int page, string optlist)

C int PDF\_process\_pdi(PDF \*p, int doc, int page, const char\* optlist)

Process certain elements of an imported PDF document.

doc A valid PDF document handle retrieved with PDF open pdi document().

page If optlist requires a page handle (see Table 8.5), page must be a valid PDF page handle (not a page number!) retrieved with PDF\_open\_pdi\_page(). The page handle must not have been closed. If optlist does not require any page handle, page must be -1.

**optlist** An option list specifying processing options according to Table 8.5. The following options can be used: *action, errorpolicy* 

Returns The value 1 if the function succeeded, or an error code of -1 (in PHP: o) if the function call failed.

*Details* PDF/X: the output intent must be set either using this function with the *copyoutput-intent* option, or with PDF\_load\_iccprofile().

PDF/A: the output intent can be set using this function with the *copyoutputintent* option, or with *PDF\_load\_iccprofile()*. However, if only device-independent colors are used in the document no output intent is required.

Scope document

Table 8.5 Options for PDF process pdi()

maic ety epitemsje. 12. <u>g</u> reecess_pan()	
key	explanation
action <sup>1</sup>	(Keyword; required) Specifies the kind of PDF processing:  copyoutputintent  Copy the PDF/X or PDF/A output intent ICC profile of the imported document to the output document. The second and subsequent attempts to copy an output intent will be ignored. If the document contains more than one output intent the first one will be used. Standard output intents (without an embedded ICC profile) cannot be copied with this method.
errorpolicy	(Keyword) Controls the behavior in case of an error (see Section 2.6, »Exception Handling«, page 30)
pdiwarning	Deprecated, use errorpolicy

1. Does not require a page handle

## 8.4 Deprecated PDI Parameters

All functions and parameters in this section are deprecated; use the pCOS interface discussed in Section 8.2, »pCOS Functions«, page 129.

C++ Java double get\_pdi\_value(String key, int doc, int page, int reserved)

Perl PHP double PDF get pdi value(resource p, string key, int doc, int page, int reserved)

C double PDF\_get\_pdi\_value(PDF \*p, const char \*key, int doc, int page, int reserved)

Deprecated, use PDF\_pcos\_get\_number() with the pCOS paths listed in Table 8.6.

Table 8.6 Names of deprecated numerical parameters for PDF\_get\_pdi\_value() and recommended pCOS paths

old key	recommended pCOS path as substitute for the old key
vdp/blockcount	length:pages[]/blocks
/Root/Pages/Count	length:pages
width, height	pages[]/width, pages[]/height
/Rotate	pages[]/Rotate
version	pdfversion (not version!)
/CropBox, /BleedBox, /ArtBox, /TrimBox, /MediaBox	pages[]/CropBox[o] for llx, pages[]/CropBox[1] for lly, pages[]/CropBox[2] for urx, pages[]/CropBox[3] for ury pages[]/BleedBox[o] for llx, etc.
vdp/Blocks/ <name>/<property></property></name>	pages[]/blocks/ <name>/<property></property></name>
vdp/Blocks[]/ <property></property>	pages[]/blocks[]/ <property></property>
vdp/Blocks/ <name>/Custom/<property></property></name>	pages[]/blocks/ <name>/Custom/<property> or pages[]/blocks[]/Custom/<property></property></property></name>

C++ Java String get\_pdi\_parameter(String key, int doc, int page, int reserved)

Perl PHP string PDF get pdi parameter(resource p, string key, int doc, int page, int reserved)

C const char \* PDF get pdi parameter(PDF \*p, const char \*key, int doc, int page, int reserved, int \*len)

Deprecated, use PDF\_pcos\_get\_string() with the pCOS paths listed in Table 8.7.

Table 8.7 Names of deprecated string parameters PDF get pdi parameter() and recommended pCOS paths

old key	recommended pCOS path as substitute for the old key
isempty	pages[]/isempty
filename	filename
/Info/ <key></key>	/Info/Title etc.
tagged	tagged
pdfx	pdfx
vdp/Blocks/ <name>/<property></property></name>	pages[]/blocks/ <name>/<property></property></name>

Table 8.7 Names of deprecated string parameters PDF\_get\_pdi\_parameter() and recommended pCOS paths

old key	recommended pCOS path as substitute for the old key
vdp/Blocks[]/ <property></property>	pages[]/blocks[]/ <property></property>
vdp/Blocks/ <name>/Custom/<property></property></name>	pages[]/blocks/ <name>/Custom/<property> or pages[]/blocks[]/Custom/<property></property></property></name>

# 9 Personalization Functions (PPS)

The PDFlib Personalization Server (PPS) offers dedicated functions for processing variable data blocks of type Text, Image, and PDF. These blocks must be contained in the imported PDF page, but will not be retained in the generated output. The imported page must have been placed on the output page with PDF fit pdi page() before using any of the block filling functions. When calculating the block position on the page, the block functions will take into account the scaling options which have been in effect when placing the imported page with PDF fit pdi page().

Note The block processing functions discussed in this chapter require the PDFlib Personalization Server (PPS). The PDFlib Block plugin for Adobe Acrobat is required for creating blocks in PDF templates.

C++ Java int fill\_textblock(int page, String blockname, String text, String optlist) Perl PHP int PDF fill textblock(resource p, int page, string blockname, string text, string optlist) C int PDF fill textblock(PDF \*p,

int page, const char \*blockname, const char \*text, int len, const char \*optlist)

Fill a text block with variable data according to its properties.

page A valid PDF page handle for a page containing blocks.

**blockname** (Name string) The name of the block.

text (Content string) The text to be filled into the block, or an empty string if the default text (as defined by block properties) is to be used. If the handle option is supplied and contains a valid Textflow handle this parameter will be ignored.

*len* (C language binding only) Length of *text* (in bytes) for UTF-16 strings. If *len* = 0 a null-terminated string must be provided.

optlist An option list specifying filling details according to Table 9.1. The following options can be used:

- ► boxsize, charref, encoding, escapesequence, font, ignoreorientation, refpoint, showborder, shrinklimit, textformat, textflowhandle
- ► If the font option is not supplied, all options for PDF load font() (see Table 3.4). These options will only be used if both the *fontname* and *encoding* options are supplied. autocidfont, autosubsetting, capheight, descender, embedding, fontstyle, keepnative, kerning, linegap, metadata, monospace, replacementchar, subsetlimit, subsetminsize, subsetting, unicodemap, vertical, xheight
- ► If textflow=true, all options of PDF add/create textflow() (see Table 4.3): General options: *errorpolicy*

Text semantics: charclass, charmapping, hyphenchar, tabalignchar,

Text formatting: alignment, avoidemptybegin, fixedleading, hortabsize, hortabmethod, lastalignment, leader, leading, leftindent, minlinecount, parindent, rightindent, ruler,

Controlling the line breaking algorithm: adjustmethod, avoidbreak, maxspacing, minspacing, nofitlimit, shrinklimit, spreadlimit

Options which work as commands: comment, mark, nextline, nextparagraph, resetfont, return, space

Font-related options: *encoding*, *fontname*Processing inline options lists: *begoptlistchar*, *endoptlistchar*, *textlen* 

- ► If textflow=true, the following options of PDF\_fit\_textflow() (see Table 4.6): featherlimit, firstlinedist, fitmethod, keep, lastlinedist, linespreadlimit, maxlines, minfontsize, orientate, wrap, rotate, showtabs, verticalalign
- ➤ All appearance options for PDF\_fit\_textline() (see Table 4.1):
   charref, charspacing, dasharray, escapesequence, fakebold, fillcolor, font, fontsize,
   glyphcheck, horizscaling, italicangle, kerning, matchbox, overline, showborder, strikeout,
   strokecolor, strokewidth, textformat, textrendering,
   textrise, underline, underlineposition, underlinewidth, wordspacing
   Both of the options fontname and encoding can be used to select a font. Alternatively,
   the font option can be used to supply a font handle which has been created with an
   earlier call to PDF\_load\_font(). If font is specified, the fontname and encoding options
   will be ignored.

Returns

-1 (in PHP: o) if the named block doesn't exist on the page, the block cannot be filled (e.g. due to font problems), or the block requires a newer PDFlib version for processing; 1 if the block could be processed successfully. If the *textflowhandle* option is supplied a valid Textflow handle will be returned which can be used in subsequent calls.

If the PDF document is found to be corrupt, this function will either throw an exception or return -1 subject to the *errorpolicy* parameter or option.

Details

The supplied text will be formatted into the block, subject to the block's properties. If *text* is empty the function will use the block's default text if available, and silently return otherwise. This may be useful to take advantage of other block properties, such as fill or stroke color.

Linking Textflow blocks: If a Textflow doesn't fit into a block, the *textflowhandle* option can be used to connect multiple blocks to a chain so that they hold multiple parts of the same Textflow:

- ► In the first call a value of -1 (in PHP: o) must be supplied. The Textflow handle created internally will be returned by PDF\_fill\_textblock(), and must be stored by the user.
- ► In the next call the Textflow handle returned in the previous step can be supplied to the *textflowhandle* option (the text supplied in the *text* parameter will be ignored in this case, and should be empty). The block will be filled with the remainder of the Textflow
- ► This process can be repeated with more Textflow blocks.
- ► The returned Textflow handle can be supplied to PDF\_info\_textflow() in order to determine the results of block filling, e.g. the end position of the text.

This process can be repeated an arbitrary number of times. The user is responsible for deleting the Textflow handle with PDF\_delete\_textflow() at the end.

Scope page, template

C++ Java int fill imageblock(int page, String blockname, int image, String optlist)

Perl PHP int PDF fill imageblock(resource p, int page, string blockname, int image, string optlist)

C int PDF fill imageblock(PDF \*p, int page, const char \*blockname, int image, const char \*optlist)

Fill an image block with variable data according to its properties.

page A valid PDF page handle for a page containing blocks.

**blockname** (Name string) The name of the block.

image A valid image handle for the image to be filled into the block, or -1 if the default image (as defined by block properties) is to be used.

optlist An option list specifying filling details according to Table 9.1. The following options can be used: boxsize, errorpolicy, ignoreorientation, refpoint, showborder

Returns -1 (in PHP: 0) if the named block doesn't exist on the page, the block cannot be filled, or the block requires a newer PDFlib version for processing; 1 if the block could be processed successfully. Use PDF get errmsq() to get more information about the nature of the problem.

Details The image referred to by the supplied image handle will be placed in the block, subject to the block's properties. If image is -1 (in PHP: o) the function will use the block's default image if available, and silently return otherwise.

If the PDF document is found to be corrupt, this function will either throw an exception or return -1 subject to the errorpolicy parameter or option.

Scope page, template

C++ Java int fill\_pdfblock(int page, String blockname, int contents, String optlist)

Perl PHP int PDF fill pdfblock(resource p, int page, string blockname, int contents, string optlist) C int PDF fill pdfblock(PDF \*p, int page, const char \*blockname, int contents, const char \*optlist)

Fill a PDF block with variable data according to its properties.

**page** A valid PDF page handle for a page containing blocks.

**blockname** (Name string) The name of the block.

contents A valid PDF page handle for the PDF page to be filled into the block, or -1 if the default PDF page (as defined by block properties) is to be used.

optlist An option list specifying filling details according to Table 9.1. The following options can be used: boxsize, encoding, errorpolicy, refpoint, showborder

Returns

-1 (in PHP: o) if the named block doesn't exist on the page, the block cannot be filled, or the block requires a newer PDFlib version for processing; 1 if the block could be processed successfully. Use PDF get errmsq() to get more information about the nature of the problem.

The PDF page referred to by the supplied page handle contents will be placed in the block, subject to the block's properties. If contents is -1 (in PHP: o) the function will use the block's default PDF page if available, and silently return otherwise.

If the PDF document is found to be corrupt, this function will either throw an exception or return -1 subject to the *errorpolicy* parameter or option.

### Scope page, template

Table 9.1 Options for the PDF\_fill\_\*block() functions

.u.z.e j optie	msjor the rol Jin_ block() junctions
key	explanation
boxsize	(List of floats) Changes the block's width and height to the specified values (expressed as coordinates in the current user coordinate system). Default: as specified in the block's Rect property.
charref	(Boolean; only for PDF_fill_textblock( )) See Table 4.1.
encoding	(String) Encoding for the font as required by PDF_load_font(). This option is required for PDF_fill_textblock() unless one of the following is true: The string in the text parameter is empty and the defaulttext property is used. The font option has been supplied.
errorpolicy	(Keyword) Controls the behavior in case of an error (see Section 2.6, »Exception Handling«, page 30)
escape- sequence	(Boolean; only for PDF_fill_textblock( )) See Table 4.1.
glyphwarning	Deprecated, use errorpolicy
font	(Font handle; only for PDF_fill_textblock()) A font handle returned by PDF_load_font(). Default: none; either font or fontname must be supplied.
fontwarning	Deprecated, use errorpolicy
ignore- orientation	(Boolean; only for PDF_fill_imageblock()) If $true$ , the orientation tag in TIFF images will be ignored. Default: false
imagewarning	Deprecated, use errorpolicy
pdiwarning	Deprecated, use errorpolicy
refpoint	(List of floats) Moves the lower left corner of the block to the specified point in user coordinates. Default: as specified in the block's Rect property.
showborder	(Boolean) If $true$ , the border of the block will be stroked (using the current graphics state). This may be useful for development and debugging. Default: false
shrinklimit	(Float or percentage; only for PDF_fill_textblock( )) See Table 4.1.
textformat	(String; only for PDF_fill_textblock() unless the defaulttext property is used) The format used to interpret the supplied text. Default: auto
textflow- handle	(Textflow handle; only for PDF_fill_textblock() with textflow=true) This option can be used for Text-flow block chaining. For the first block in a block chain a value of -1 (in PHP: 0) must be supplied; the value returned by this function can be supplied as Textflow handle in subsequent calls with other blocks in the chain. This option will change the default of fitmethod to clip.
almost any property name	Block property names and values which will be used to override those in the block definition. The following block properties can not be overridden:  Name, Description, Locked, Subtype, Type defaulttext, defaultimage, defaultpdf, defaultpdfpage  As an alternative to supplying the fontname property the font option can be used to supply a font handle (fontname will be ignored in this case).  Color properties support the following color space keywords: none, gray, rgb, cmyk, spot, spotname.

# 10 Interactive Features

### 10.1 Parameters for Interactive Elements

Table 10.1 lists relevant parameter key names for interactive elements (see Section 2.1, »Parameter Handling«, page 11). These parameters are not available in Unicode-aware language bindings.

Table 10.1 String-related keys for PDF\_get/set\_parameter()

,	
key	explanation
hypertextencoding	Encoding for hypertext strings. An empty string is equivalent to unicode. Default: auto. Scope: any
hypertextformat	Format for hypertext strings. Possible values are bytes, utf8, utf16, utf16le, utf16be, and auto. Default: auto. Scope: any
usehypertextencoding	If true, the encoding specified in the hypertextencoding parameter will also be used for name strings. If false, the encoding for name strings without UTF-8 BOM is host. Default: false. Scope: any
usercoordinates	If false, coordinates for hypertext rectangles will be expected in the default coordinate system; otherwise the current user coordinate system will be used. Default: false. Scope: any

### 10.2 Actions

C++ Java int create\_action(String type, String optlist)

Perl PHP int PDF create action(resource p, string type, string optlist)

C int PDF\_create\_action(PDF \*p, const char \*type, const char \*optlist)

Create an action which can be applied to various objects and events.

*type* The type of the action, specified by one of the following keywords:

- ► GoTo: go to a destination in the current document.
  Options specific for this type: destination, destname
- ► GoToR: go to a destination in another (remote) document.

  Options specific for this type: destination, destname, filename, newwindow
- ► Launch: (not for PDF/A) launch an application or document.

  Options specific for this type: defaultdir, filename, newwindow, operation, parameters
- ► *URI*: resolve a uniform resource identifier, i.e. jump to an Internet address. Options specific for this type: *ismap*, *url*
- ► Hide: (not for PDF/A) hide or show an annotation or form field. Options specific for this type: hide, namelist
- ► *Named*: execute an Acrobat menu item identified by its name. Options specific for this type: *menuname*
- SubmitForm: send data to a uniform resource locator, i.e. an Internet address (note that submits which require basic authentication don't work in Acrobat).
   Options specific for this type: canonicaldate, exclude, exportmethod, submittemptyfields, url

- ► ResetForm: (not for PDF/A) set some or all form fields to their default values.
- ➤ *Trans*: (PDF 1.5) update the display using some visual effect. This can be useful to control the display during a sequence of multiple actions.

  Options specific for this type: *duration*, *transition*
- ► ImportData: (not for PDF/A) import form field values from a file.
- ► JavaScript: (not for PDF/A) execute a script with JavaScript code. Options specific for this type: script, scriptname
- SetOCGState: (PDF 1.5) hide or show layers.
   Options specific for this type: layerstate, preserveradio
- ► GoTo3DView: (PDF 1.6) set the current view of a 3D animation. Options specific for this type: 3Dview, target

**optlist** An option list specifying properties of the action according to Table 10.2. The following options are supported by all action types (see above for additional type-specific options): **errorpolicy**, **hypertextencoding** 

Returns An action handle which can be used to attach actions to objects within the document. The action handle can be used until the end of the enclosing document scope.

Details This function creates a single action. Various objects (e.g. pages, form field events, bookmarks) can be provided with one or more action, but each action must be generated with a separate call to PDF\_create\_action(). Using an action multiply for different objects is allowed. Actions are prohibited in all PDF/X modes.

Scope page, document. The returned handle can be used until the next call to PDF\_end\_document().

Table 10.2 Options for action properties with PDF\_create\_action()

option	explanation
3Dview	(Keyword or 3D view handle; GoTo3DView; required) Selects the view of the target 3D annotation; One of the keywords first, last, next, previous, (referring to the respective entries in the annotation's views option), or default (referring to the annotation's defaultview option), or a 3D view handle created with PDF_create_3dview().
actionwarning	Deprecated, use errorpolicy
canonical- date	(Boolean; SubmitForm) If true, any submitted field values representing dates are converted to a standard format. The interpretation of a field as a date is not specified explicitly in the field itself, but only in the JavaScript code that processes it. Default: false
defaultdir	(String; Launch) Set the default directory for the launched application. This is only supported by Acrobat on Windows. Default: none
destination	(Option list; GoTo, GoToR; required unless destname is supplied) Option list according to Table 10.3 defining the destination to jump to.
destname	(Hypertext string; GoTo, GoToR; required unless destination is supplied) Name of a destination which has been defined with PDF_add_nameddest() (for GoTo), or the name of a destination in the remote document (for GoToR).
errorpolicy	(Keyword) Controls the behavior in case of an error (see Section 2.6, »Exception Handling«, page 30)
duration	(Float; Trans) Set the duration of the transition effect in seconds for the current page. Default: 1

Table 10.2 Options for action properties with PDF\_create\_action()

exclude  (Boolean; SubmitForm) if true, the namelist option specifies which fields to exclude; all fields in the document are submitted except those listed in the namelist array and those whose exportable option is false. If false, the namelist option specifies which fields to include in the submission. All members of specified field groups will be submitted ox well. Default: false (ResetTorm) if true, the namelist option specifies which fields to exclude; all fields in the document are reset except those listed in the namelist array. If false, the namelist option specifies which fields to include in resetting. All members of specified field groups will be reset as well. Default: false  export- method  (Keyword list; SubmitForm) Controls how the field names and values are submitted. Default: fdf. html, fdf, xfdf, pdf In HTML, FDF, XFDF, or PDF format, respectively getrequest (Only for Intell and pdf) Submit using HTTP GET; otherwise HTTP POST updates  (Only for fdf) Include all incremental updates contained in the underlying PDF document exclur!  (Only for fdf) The submitted FDF will exclude the url string.  annotfields (Only for fdf) Include all annotations and fields.  onlyuser (Only for Intell and annotations and fields.  onlyuser (Only for Intell annotations and fields.)  onlyuser (Only for Intell The coordinates of the mouse click that caused the submitform action will be transmitted as part of the form data. The coordinate values are relative to the upper-left corner of the fields sectangle.  Example for combined options: exportmethod (fdf updates onlyuser)  filename  (String; GoToR, Launch; required) The name of an external (PDF or other) file or application which will be opened when the action is triggered.  (ImportData; required): The name of the external file containing forms data.  hide  (Boolean; RT) if true, the coordinates of the mouse position will be added to the target URI when the url is resolved. Default: true  hypertext- for Decartwate the layer off Decard Republication of the supplied text.	14DIE 10.2 OPL	ions for action properties with PDF_create_action()	
ument are submitted except those listed in the namelist or include in those whose exportable option is false. If false, the namelist option specifies which fields to include in the submission. All members of specified field groups will be submitted as well. Default: false  (ResetForm) if true, the namelist option specifies which fields to exclude; all fields in the document are reset except those listed in the namelist option specifies which fields to include in resetting. All members of specified field groups will be reset as well. Default: false  exportmethod  in HTML, FDF, XFDF, or PDF format, respectively getrequest (Only for PDF, XFDF, or PDF format, respectively getrequest (Only for fdf) Include all incremental updates contained in the underlying PDF document excluring.  annotfields (Only for fdf) The submitted FDF will exclude the url string.  annotfields (Only for fdf) Include all incremental updates contained in the underlying PDF document excluring.  Annotifieds (Only for fdf) Include all annotations and fields.  Onlyser (Only for fdf) Include all annotations and fields.  Onlyser (Only for fdf) Include all annotations and fields.  Onlyser (Only for fdf) Include all annotations and fields.  Onlyser (Only for fdf) Include all annotations and fields.  Onlyser (Only for fdf) Include all annotations and fields.  Onlyser (Only for fdf) Include all annotations and fields.  Onlyser (Only for fdf) Include all annotations and fields.  Onlyser (Only for fdf) Include all incremental updates contained in the underlying PDF document excluring the submittifier annotations whose name matches the name of the current user, as determined by the remote server.  coordinate (Only for fdf) Include all incremental updates on the underlying PDF document matches the name of the mouse click that caused the submittiform action will be transmitted as part of the form data. The coordinates are relative to the upper-left corner of the fleds' rectangle.  Example for combined options: exportmental flee containing forms data.  In the	option	explanation	
method   html, fdf, xfdf, pdf   In HTML, FDF, XFDF, or PDF format, respectively getrequest (Only for html and pdf) Submit using HTTP GET, otherwise HTTP POST updates (Only for fdf) Include all incremental updates contained in the underlying PDF document exclud (Only for fdf) Include all annotations and fields.   onlyuser (Only for fdf) Include all annotations and fields.   onlyuser (Only for fdf) Include all annotations and fields.   onlyuser (Only for fdf) Include all annotations and fields.   onlyuser (Only for fdf) Include and annotations and fields.   onlyuser (Only for fdf) Include and annotations and fields.   onlyuser (Only for html) The coordinates of the mouse click that caused the submitform action will be transmitted as part of the form data. The coordinate values are relative to the upper-left corner of the field's rectangle.   Example for combined options: exportmethod {fdf updates onlyuser}   filename (String; GoToR, Launch; required) The name of an external (PDF or other) file or application which will be opened when the action is triggered. (ImportData; required): The name of the external file containing forms data.   hide (Boolean; Hide) Indicates whether to hide (true) or show (false) annotations. Default: true	exclude	ument are submitted except those listed in the namelist array and those whose exportable option is false. If false, the namelist option specifies which fields to include in the submission. All members of specified field groups will be submitted as well. Default: false (ResetForm) If true, the namelist option specifies which fields to exclude; all fields in the document are reset except those listed in the namelist array. If false, the namelist option specifies which fields to in-	
opened when the action is triggered.  (ImportData; required): The name of the external file containing forms data.  hide  (Boolean; Hide) Indicates whether to hide (true) or show (false) annotations. Default: true  hypertext- encoding  (Keyword) Specifies the encoding for the supplied text. An empty string is equivalent to unicode. Default: the value of the global hypertextencoding parameter  ismap  (Boolean; URI) If true, the coordinates of the mouse position will be added to the target URI when the url is resolved. Default: false  layerstate  (Option list; SetOCGState; required) List of pairs where each pair consists of a keyword and a layer han- dle. Supported keywords: on Activate the layer off Deactivate the layer toggle Reverse the state of the layer. If this is used preserveradio should be set to false.  menuname  (String; Named; required) The name of the menu item to be performed. In PDF/A mode only the well- known names nextpage, prevpage, firstpage, lastpage are allowed. Otherwise more names will be ac- cepted. To find the names of other menu items you can execute the following code in Acrobat's JavaScript console or debugger: function MenuList(m, level) {	method	html, fdf, xfdf, pdf In HTML, FDF, XFDF, or PDF format, respectively  getrequest (Only for html and pdf) Submit using HTTP GET; otherwise HTTP POST  updates (Only for fdf) Include all incremental updates contained in the underlying PDF document  exclurl (Only for fdf) The submitted FDF will exclude the url string.  annotfields (Only for fdf) Include all annotations and fields.  onlyuser (Only for fdf and annotfields) The submit will include only those annotations whose name matches the name of the current user, as determined by the remote server.  coordinate (Only for html) The coordinates of the mouse click that caused the submitform action will be transmitted as part of the form data. The coordinate values are relative to the upper-left corner of the field's rectangle.  Example for combined options: exportmethod {fdf updates onlyuser}	
hypertextencoding the value of the global hypertextencoding parameter  ismap (Boolean; URI) If true, the coordinates of the mouse position will be added to the target URI when the url is resolved. Default: false  layerstate (Option list; SetOCGState; required) List of pairs where each pair consists of a keyword and a layer handle. Supported keywords:  on Activate the layer  off Deactivate the layer  toggle Reverse the state of the layer. If this is used preserveradio should be set to false.  menuname (String; Named; required) The name of the menu item to be performed. In PDF/A mode only the well-known names nextpage, prevpage, firstpage, lastpage are allowed. Otherwise more names will be accepted. To find the names of other menu items you can execute the following code in Acrobat's JavaScript console or debugger:  function MenuList(m, level) {  console.println(m.cName);  if (m.oChildren!= null)  for (var i = 0; i < m.oChildren.length; i++)  MenuList(m.oChildren[i], level + 1); }  var m = app.listMenuItems(); for (var i=0; i < m.length; i++)	filename	opened when the action is triggered.	
ismap  (Boolean; URI) If true, the coordinates of the mouse position will be added to the target URI when the url is resolved. Default: false  (Option list; SetOCGState; required) List of pairs where each pair consists of a keyword and a layer handle. Supported keywords:  on Activate the layer  off Deactivate the layer  toggle Reverse the state of the layer. If this is used preserveradio should be set to false.  (String; Named; required) The name of the menu item to be performed. In PDF/A mode only the well-known names nextpage, prevpage, firstpage, lastpage are allowed. Otherwise more names will be accepted. To find the names of other menu items you can execute the following code in Acrobat's JavaScript console or debugger:  function MenuList(m, level) {  console.println(m.cName);  if (m.oChildren!= null)  for (var i = o; i < m.oChildren.length; i++)  MenuList(m.oChildren[i], level + 1); }  var m = app.listMenuItems(); for (var i=o; i < m.length; i++)	hide	(Boolean; Hide) Indicates whether to hide (true) or show (false) annotations. Default: true	
layerstate   (Option list; SetOCGState; required) List of pairs where each pair consists of a keyword and a layer handle. Supported keywords:   on			
dle. Supported keywords:  on Activate the layer  off Deactivate the layer  toggle Reverse the state of the layer. If this is used preserveradio should be set to false.  menuname (String; Named; required) The name of the menu item to be performed. In PDF/A mode only the well-known names nextpage, prevpage, firstpage, lastpage are allowed. Otherwise more names will be accepted. To find the names of other menu items you can execute the following code in Acrobat's JavaScript console or debugger:  function MenuList(m, level) {	ismap		
known names nextpage, prevpage, firstpage, lastpage are allowed. Otherwise more names will be accepted. To find the names of other menu items you can execute the following code in Acrobat's JavaScript console or debugger:  function MenuList(m, level) {	layerstate	dle. Supported keywords:  on Activate the layer  off Deactivate the layer	
	menuname	known names nextpage, prevpage, firstpage, lastpage are allowed. Otherwise more names will be accepted. To find the names of other menu items you can execute the following code in Acrobat's JavaScript console or debugger:  function MenuList(m, level) {  console.println(m.cName);  if (m.oChildren!= null)  for (var i = 0; i < m.oChildren.length; i++)  MenuList(m.oChildren[i], level + 1); }  var m = app.listMenuItems(); for (var i=0; i < m.length; i++)	

Table 10.2 Options for action properties with PDF\_create\_action()

iable 10.2 Opt	ions for action properties with PDF_create_action( )
option	explanation
namelist	(List of strings; Hide; required) The names (including group names) of the annotations or fields to be hidden or shown.
	(SubmitForm) The names (including group names) of form fields to include in the submission or which to exclude, depending on the setting of the exclude option. Default: all fields are submitted except those whose exportable option is false.
	(ResetForm) The names (including group names) of form fields to include in the resetting or which to exclude, depending on the setting of the exclude option. Default: all fields are reset.
newwindow	(Boolean; GoToR, Launch) A flag specifying whether to open the destination document in a new window. If this flag is false, the destination document will replace the current document in the same window. Launch: This entry is ignored if the file is not a PDF document. Default: Acrobat behaves according to the current user preference.
operation	(Keyword; Launch) A keyword specifying the operation to be applied to the document specified in the filename option. This is only supported by Acrobat on Windows. If the filename option designates an application instead of a document, this option will be ignored and the application is launched. Default: open.  open open a document  print print a document
parameters	(String; Launch) A parameter string to be passed to the application specified with the filename option. This is only supported by Acrobat on Windows. Multiple parameters can be separated with a space character, but individual parameters must not contain any space characters. This option should be omitted if filename designates a document. Default: none
preserve- radio	(Boolean; SetOCGState)  If true, preserve the radio-button state relationship between layers. Default: true
script	(Hypertext string; JavaScript; required) A string containing the JavaScript code to be executed.
scriptname	(Hypertext string; JavaScript) If present, the JavaScript supplied in the script option will be inserted as a document-level JavaScript with the supplied name. If the same scriptname is supplied more than once in a document only the last script will be used, the others will be ignored. Document-level JavaScript will be executed after loading the document in Acrobat. This may be useful for scripts which are used in form fields.
submit- emptyfields	(Boolean; SubmitForm; PDF 1.4) If true, all fields characterized by the namelist and exclude options are submitted, regardless of whether they have a value. For fields without a value, only the field name is transmitted. If false, fields without a value are not submitted. Default: false
target	(String; GoTo3DView; required) Name of the target 3D annotation as specified in the name option of PDF_create_annotation().
transition	(Keyword; Trans) Set the transition effect; see Table 2.9 for a list of keywords. Default: replace
url	(String; URI; required) A Uniform Resource Locator encoded in 7-bit ASCII or EBCDIC (but only containing ASCII characters) specifying the link target. It can point to an arbitrary (Web or local) resource, and must start with a protocol identifier (such as http://) The textx/texty, currentx/currenty, and imagewidth/imageheight parameters may be useful for retrieving positioning information for calculating the dimension of link rectangles.
	(SubmitForm; required) A URL specification giving the uniform resource locator (address) of the script at the Web server that will process the submission.

### 10.3 Named Destinations

C++ Java void add\_nameddest(String name, String optlist)

Perl PHP

PDF add nameddest(resource p, string name, string optlist)

void PDF\_add\_nameddest(PDF \*p, const char \*name, int len, const char \*optlist)

Create a named destination on an arbitrary page in the current document.

**name** (Hypertext string) The name of the destination, which can be used as a target for links, bookmarks, or other triggers. Destination names must be unique within a document. If the same name is supplied more than once for a document only the last definition will be used, the others will be silently ignored.

*len* (C language binding only) Length of *name* (in bytes) for UTF-16 strings. If len = o a null-terminated string must be provided.

optlist An option list specifying the destination according to Table 10.3. An empty list is equivalent to {type fitwindow page o}. The following options can be used: bottom, group, hypertextencoding, hypertextformat, left, page, right, top, type, zoom

Details

The destination details must be specified in *optlist*, and the destination may be located on any page in the current document. The provided name can be used with the destname option in PDF\_create\_action(), PDF\_create\_annotation(), PDF\_create\_bookmark(), and PDF begin/end document(). This way defining and using a destination can be split into two separate steps.

Alternatively, if the destination is known at the time when it is used, defining and using the named destination can be combined by using the destination option of those functions, and PDF add nameddest() is not required in this case.

document, page Scope

Table 10.3 Destination options for PDF add nameddest(), as well as for the destination option in PDF create action(), PDF\_create\_annotation(), PDF\_create\_bookmark(), and PDF\_begin/end\_document().

option	explanation
bottom	(Float; only for type=fitrect) The y coordinate of the page which will positioned at the bottom edge of the window. Default: $\sigma$
group	(String; required if the page option has been specified and the document uses page groups; not allowed otherwise.) Name of the page group that the destination page belongs to.
hypertext- encoding	(Keyword) Specifies the encoding for the name parameter. An empty string is equivalent to unicode. Default: the value of the global hypertextencoding parameter
hypertext- format	(Keyword) Sets the format for the name parameter. Possible values are bytes, utf8, utf16, utf16le, utf16be, and auto. Default: the value of the hypertextformat parameter
left	(Float; only for type=fixed, fitheight, fitrect, or fitvisibleheight) The x coordinate of the page which will positioned at the left edge of the window. Default: o
page	(Integer) Page number of the destination page (first page is 1). The page must exist in the destination PDF. Page o means the current page if in scope page, and page 1 if in scope document. Note that due to a bug Acrobat 6.0 will ignore the page number, and will always jump to page 1. This bug has been fixed in Acrobat 6.0.1, and is not present in older versions. Default: o

 $\textit{Table 10.3 Destination options for PDF\_add\_named dest(), as well as for the \ destination \ option \ in \ PDF\_create\_action(), \\$ PDF\_create\_annotation(), PDF\_create\_bookmark(), and PDF\_begin/end\_document().

	amotation(), 151_create_bookmank(), and 151_beginnena_document().
option	explanation
right	(Float; only for type=fitrect) The x coordinate of the page which will positioned at the right edge of the window. Default: 1000
top	(Float; only for type=fixed, fitwidth, fitrect, or fitvisiblewidth) The y coordinate of the page which will positioned at the top edge of the window. Default: 1000
type	(Keyword) Specifies the location of the window on the target page. Default: fitwindow.  fixed  Use a fixed destination view specified by the left, top, and zoom options. If any of these is missing its current value will be retained.  fitwindow Fit the complete page to the window.  fitwidth Fit the page width to the window, with the y coordinate top at the top edge of the window.  fitheight Fit the page height to the window, with the x coordinate left at the left edge of the window.  fitrect Fit the rectangle specified by left, bottom, right, and top to the window.  fitvisible Fit the visible contents of the page (the ArtBox) to the window.  fitvisiblewidth  Fit the visible contents of the page to the window with the y coordinate top at the top edge of the window  fitvisibleheight  Fit the visible contents of the page to the window with the x coordinate left at the left edge of the window.
zoom	(Float or percentage; only for type=fixed) The zoom factor (1 means 100%) to be used to display the page contents. If this option is missing or 0 the zoom factor which was in effect when the link was activated will be retained.

# 10.4 Annotations

C++ Java void create\_annotation(double llx, double lly, double urx, double ury, String type, String optlist) Perl PHP PDF\_create\_annotation(resource p, float llx, float lly, float urx, float ury, string type, string optlist) C void PDF create annotation(PDF \*p,

double llx, double lly, double urx, double ury, const char \*type, const char \*optlist)

Create a rectangular annotation on the current page.

*llx*, *lly*, *urx*, *ury* x and y coordinates of the lower left and upper right corners of the annotation rectangle in default coordinates (if the usercoordinates parameter or option is false) or user coordinates (if it is true). Acrobat will align the upper left corner of the annotation at the upper left corner of the specified rectangle.

Note that annotation coordinates are different from the parameters of the PDF rect() function. While PDF create annotation() expects parameters for two corners directly, *PDF rect()* expects the coordinates of one corner, plus width and height values.

If the usematchbox option has been specified, the llx/lly/urx/ury parameters will be ignored.

*type* The type of the annotation, specified by one of the following keywords:

- ► 3D: (PDF 1.6) animated 3D model Options specific for this type: 3Dactivate, 3Ddata, 3Dinteractive, 3Dshared, 3Dinitialview
- ► Circle: circle annotation Options specific for this type: interiorcolor
- ► FileAttachment: (not for PDF/A) file attachment annotation. Acrobat Reader 5 is unable to deal with file attachments and will display a question mark instead. File attachments only work in the full Acrobat software.
  - Options specific for this type: *filename*, *iconname*, *mimetype*
- ► FreeText: free text annotation Options specific for this type: alignment, fillcolor, font, fontsize, orientate
- ► *Highlight:* highlight annotation Options specific for this type: polylinelist
- ► *Ink*: ink annotation Options specific for this type: polylinelist
- ► Line: line annotation Options specific for this type: endingstyles, interiorcolor, line
- ► Link: link annotation Options specific for this type: destination, destname, highlight
- ► *Polygon*: (PDF 1.5) polygon annotation (vertices connected by straight lines) Options specific for this type: polylinelist
- ▶ PolyLine: (PDF 1.5) polyline annotation; similar to polygons, except that the first and last vertices are not connected.
  - Options specific for this type: endingstyles, interiorcolor, polylinelist
- ► *Popup*: pop-up annotation Options specific for this type: open, parentname
- ► Square: square annotation Options specific for this type: interiorcolor
- ► *Squiggly*: (PDF 1.4) squiggly-underline annotation Options specific for this type: polylinelist

- Stamp: rubber stamp annotation
   Options specific for this type: iconname, orientate
- StrikeOut: strikeout annotation
   Options specific for this type: polylinelist
- ► *Text*: text annotation. In Acrobat this type is called *note* annotation. Options specific for this type: *iconname*, *open*
- Underline: underline annotation
   Options specific for this type: polylinelist

**optlist** An option list specifying annotation properties according to Table 10.4. The following options are supported by all annotation types (see above for additional typespecific options):

action, annotcolor, borderstyle, cloudy, contents, createdate, custom, dasharray, display, hypertextencoding, layer, linewidth, locked, name, opacity, popup, readonly, rotate, subject, title, usematchbox, usercoordinates, zoom

*Details* In all PDF/X modes annotations are only allowed if they are positioned completely outside of the BleedBox (or TrimBox/ArtBox if no BleedBox is present).

Tagged PDF: the annotation will be inserted as a child of the current item if an item is currently active.

Scope page

Table 10.4 Options for PDF\_create\_annotation()

option	explanation
3Dactivate	(Option list; only for type=3D) Specifies when the 3D annotation should be activated and its state upor activation/deactivation. Supported options:
	enable (Keyword) Specifies when the annotation should be enabled. Default: click.  open Activate when the page is opened.  visible Activate when the page becomes visible.  click Annotation must explicitly be activated by a script or user action.
	enablestate (Keyword) Initial animation state. Default: play.  pause The 3D model is instantiated, but script animations are disabled.  play The 3D model is instantiated; script animations are enabled if present.
	disable       (Keyword) Specifies when the annotation should be disabled. Default: invisible.         close       Deactivate when the page is closed.         invisible       Deactivate when the page becomes invisible.         click       Annotation must explicitly be deactivated by a script or user action.
	disablestate (Keyword) State of the annotation upon disabling. Default: reset.  pause The 3D model can be rendered, but animations are disabled.  play The 3D model can be rendered and animations are enabled.  reset Initial state of the 3D model before it has been used in any way.
	<b>modeltree</b> (Boolean; PDF 1.6) If true, the model tree window will be opened when the annotation is activated. Default: false
	toolbar (Boolean; PDF 1.6) If true, the 3D toolbar (at the top of the annotation) will be displayed when the annotation is activated. Default: true
3Ddata	(Option list; only for type=3D; required) 3D handle created with PDF_load_3ddata().
3Dinteractive	(Boolean; only for type=3D) If true, the 3D model is intended for interactive use. If false, it is intended to be manipulated with JavaScript. Default: true

Table 10.4 Options for PDF_create_annotation()				
option	explanatio	on		
3Dshared	(Boolean; only for type=3D) If true, the 3D data specified in the 3Ddata option will be referenced indirectly. Multiple 3D annotations which indirectly reference the same data share a single run-time instance of the model. This means that changes will be visible in all such annotations simultaneously. Default: false			
3Dinitialview	(referring t	(Keyword or 3D view handle) Specifies the initial view of the 3D model; One of the keywords first, last, (referring to the respective entries in the model's views option), or default (referring to the model's defaultview option), or a 3D view handle created with PDF_create_3dview(). Default: default		
action	(Action list activate	t) List of annotation actions for the following event. Default: empty list. Actions to be performed when the annotation is activated. All types of actions are permitted.		
alignment		only for type=FreeText) Alignment of text in the annotation: left, center, right. This option work in Acrobat 6, which always uses left. Default: left		
annotcolor	(Color) The color of the background of the annotation's icon when closed, the title bar of the annotation's pop-up window, and the border of a link annotation. Supported color spaces: none, gray, rgb. Default: none In PDF/A mode this option must only be used if an RGB output intent has been specified.			
annotwarning		d, and not required		
borderstyle	(Keyword) Square, Cir	Style of the annotation border or the line of the annotation types Polygon, PolyLine, Line, rcle, Ink: solid, beveled, dashed, inset, underline not work reliably in Acrobat. Default: solid		
cloudy		y for type=Polygon; PDF 1.5) Specifies the intensity of the »cloud« effect used to render the Possible values are o (no effect), 1, and 2. If this option is used the borderstyle option will be igfault: o		
contents	(Hypertext string with a maximum length of 65535 bytes) Text to be displayed for the annotation or (if the annotation does not display text) an alternate description of its contents in human-readable form. Carriage return or line feed characters can be used to force a new paragraph.  This option is required – but may be an empty string – for type=Circle, FileAttachment, FreeText, Highlight, Ink, Line, Polygon, PolyLine, Square, Squiggly, Stamp, Strikeout, Text, Underline. If type=FreeText this option must be of type string. This option is optional for type=Link, PopUp. In PDF/A-1a mode this option is required (and must contain a non-empty string).			
createdate	(Boolean;	PDF 1.5 or above) If true, a date/time entry will be created for the annotation. Default: false		
custom	(List of option lists; only for advanced users) This option can be used to insert an arbitrary number vate entries in the annotation dictionary, which may be useful for specialized applications such as ing processing instructions for digital printing machines. Using this option requires knowledge of t file format and the target application. Corrupt PDF output may be generated if unsuitable values supplied. Each list must contain three options:			
	key	(string) Name of the dictionary key (excluding the / character). Any non-standard PDF key can be specified, as well as the following standard keys: Contents, Name (option iconname), NM (option name), and Open. The corresponding options will be ignored in this case.		
	type value	(keyword) Type of the corresponding value, which must be one of boolean, name, or string (Hypertext string if type=string, otherwise string) Value as it will appear in the PDF output; PDFlib will automatically apply any decoration required for strings and names.		
dasharray		ats; only for borderstyle=dashed). The lengths of dashes and gaps for a dashed border in de- : (see PDF_setdash( )). Default: 3 3		
destination		t; only for type=Link; will be ignored if an activate action has been specified) Option list ac- Table 10.3 defining the destination to jump to.		

Table 10.4 Options for PDF\_create\_annotation()

	,
option	explanation
destname	(Hypertext string; only for type=Link; will be ignored if the destination option has been specified) Name of a destination which has been defined with PDF_add_nameddest(). Destination or destname actions are dominant over this option.
display	(Keyword) Visibility on screen and paper: visible, hidden, noview, noprint. Default: visible
endingstyles	(Keyword list; only for type=Line, PolyLine) A list with two keywords specifying the line ending styles: none, square, circle, diamond, openarrow, closedarrow. Default: {none none}
filename	(String; only for type=FileAttachment; required) The file associated with the annotation. It is recommended to use only ASCII characters in the filename.
fillcolor	(Color; only for type=FreeText) Fill color of the text. Supported color spaces: gray, rgb, cmyk. Default: {gray 0} (=black) In PDF/A mode this option must only be used if an RGB or CMYK output intent has been specified, and a corresponding rgb or cmyk color space must be used.
font	(Font handle; only for type=FreeText; required) Specifies the font to be used for the annotation. Only PDF core fonts and the following encodings are allowed: any 8-bit encoding, Unicode CMaps, builtin.
fontsize	(Float or option list; only for type=FreeText; required) The font size in default or user coordinates depending on the usercoordinates option or parameter. See PDF_fit_textline() for details.
highlight	(Keyword; only for type=Link) Highlight mode of the annotation when the user clicks on it: none, invert, outline, push. Default: invert
hypertext- encoding	(Keyword) Specifies the encoding for the supplied text. An empty string is equivalent to unicode. Default the value of the global hypertextencoding parameter
iconname	(String; only for type=Text, Stamp, FileAttachment) Name of an icon to be used in displaying the annotation (to create an annotation without any visible icon set opacity=0): For type=Text (default: note):
	comment , key , note , help , newparagraph , paragraph , insert   For type=Stamp (default: draft): approved, experimental, notapproved, asis, expired, notforpublicrelease, confidential, final, sold, departmental, forcomment, topsecret, draft, forpublicrelease For type=FileAttachment (default: pushpin): graph , pushpin → , paperclip , tag
interiorcolor	(Color; only for type=Line, PolyLine, Square, Circle) The color for the annotation's line endings, rectangle, or ellipse, respectively. Supported color spaces: none, gray, rgb. Default: none In PDF/A mode this option must only be used if an RGB output intent has been specified.
layer	(Layer handle; PDF 1.5) Layer to which the annotation will belong. The annotation will only be visible if the corresponding layer is visible.
line	(List of 4 floats; only for type=Line; required) A list of four numbers x1, y1, x2, y2 specifying the start and end coordinates of the line in default coordinates (if the usercoordinates parameter is false) or user coordinates (if it is true).
linewidth	(Integer) Width of the annotation border or the line of the annotation types Line, PolyLine, Polygon, Square, Circle, Ink in default units (=points). If linewidth = o the border will be invisible. Default: 1
	(Boolean) If true, the annotation properties cannot be edited in Acrobat. Default: false
locked	( · · · · · · · · · · · · · · · · · · ·

Table 10.4 Options for PDF create annotation()

(String) Name uniquely identifying the annotation. The name is necessary for some actions, and must be unique on the page. Default: none  (Float or percentage; PDF 1.4) The constant opacity value (o-1 or 0%-100%) to be used in painting the annotation. Default: 1  open (Boolean; only for type=Text, Popup) If true, the annotation will initially be displayed open. Default: false  orientate (Keyword; only for type=FreeText, Stamp) Specifies the desired orientation of the annotation within its rectangle. Default: north upright  east pointing to the right south upside down  west pointing to the left  String; only for type=PopUp) Name of the parent annotation for the annotation.  polylinelist (List containing one or more lists of floats; only for type=Polygon, PolyLine, Ink, Highlight, Underline, Squiggly, Strikeout). The coordinates will be interpreted in default coordinates (if the usercoordinates option is false) or user coordinates (if it is true). Default: a polyline connecting the vertices of the annotation rectangle.  type=Polygon, Polyline, Ink  A single list containing a polyline with n segments (minimum: n=2). A polyline is a list of 2 x n float values specifying coordinate pairs. The points will be connected by straight lines. Example for n=3: {{10 20 30 40 50 60 }}  others The list contains n sublists with 8 float values each, specifying n quadrilaterals (minimum: n=1). Each quadrilateral encomposes a word or group of contiguous words in the text underlying the annotation. The coordinates for each quadrilateralar given as xq yx xq yx yx yx specifying the quadrilaterals vertices in counterclockwise order (Aq ya) is the upper left corner). The text is oriented with respect to the edge connecting (x, yr) and (xz, yz). Example for n=2: {{1 2 3 4 5 6 7 8} {10 20 30 40 50 60 70 80}}  (String) Name of a PopUp annotation river of editing the text associated with this annotation. Default: false  (Boolean; must not be set to true in PDF/A mode) If true, rotate the annotation to match the rotation of the page. Otherw	Table 10.4 Opt	ons for PDF_create_annotation()	
unique on the page. Default: none  (Float or percentage; PDF 1.4) The constant opacity value (o-1 or 0%-100%) to be used in painting the annotation. Default: 1  open (Boolean; only for type=Text, Popup) If true, the annotation will initially be displayed open. Default: false  orientate (Keyword; only for type=Text, Stamp) Specifies the desired orientation of the annotation within its rectangle. Default: north  north upright  east pointing to the left  south upside down  west pointing to the left  south upside the upside down  west pointing to the left  south upside down interpreted in default coordinates (if the user coordinates option is a list of 2x n float values pecifying not upside south upside soption is a list of 2x n float values pecifying not upside portion is a list of 2x n float values pecifying not quadrilateral so flish the vertices of the annotation sounds in the text underlying the annotation. The coordinates for each quadrilateral per given ye specifying in the quadrilateral sertices in counterclockwise early key as y x y x y x specifying the quadr	option	explanation	
(Boolean; only for type=Text, Popup) If true, the annotation will initially be displayed open. Default: false	name		
false  orientate  (Keyword; only for type=FreeText, Stamp) Specifies the desired orientation of the annotation within its rectangle. Default: north  north upright east pointing to the right south upside down west pointing to the left  garentname  (String; only for type=PopUp) Name of the parent annotation for the annotation.  (List containing one or more lists of floats; only for type=Polygon, PolyLine, Ink, Highlight, Underline, Squiggly, Strikeout). The coordinates will be interpreted in default coordinates (if the usercoordinates option is false) or user coordinates will be interpreted in default coordinates (if the usercoordinates option is false) or user coordinates (if it is true). Default: a polyline connecting the vertices of the annotation rectangle.  type=Polygon, PolyLine, Ink  A single list containing a polyline with n segments (minimum: n=2). A polyline is a list of z x n float values specifying coordinate pairs. The points will be connected by straight lines.  Example for n=3: {{10 2 30 40 50 60 }}  others The list contains nusublists with 8 float values each, specifying n quadrilaterals (minimum: n=1). Each quadrilateral encompasses a word or group of contiguous words in the text underlying the annotation. The coordinates for each quadrilateral are given as x <sub>3</sub> y <sub>4</sub> x <sub>3</sub> y <sub>3</sub> x y y <sub>1</sub> x <sub>2</sub> y <sub>2</sub> x <sub>2</sub> pecifying the quadrilateral's vertices in counterclockwise order (x <sub>3</sub> y <sub>4</sub> is the upper left corner). The text is oriented with respect to the edge connecting (x <sub>1</sub> , y <sub>1</sub> ) and (x <sub>2</sub> , y <sub>2</sub> ). Example for n=2: {{1 2 3 4 5 6 7 8} {10 20 30 40 50 60 70 80}}  propup  (String) Name of a PopUp annotation for entering or editing the text associated with this annotation. Default: none  (Boolean) if true, do not allow the annotation to interact with the user. The annotation may be displayed or printed, but should not respond to mouse clicks or change its appearance in response to mouse motions. Default: false in PDF/A mode) If true, rotate the annotation to match the rotation of the page. Otherwise the annota	opacity		
rectangle. Default: north north upright east pointing to the right south upside down west pointing to the left  parentname  (String: only for type=PopUp) Name of the parent annotation for the annotation.  (List containing one or more lists of floats: only for type=Polygon, PolyLine, Ink, Highlight, Underline, Squiggly, Strikeout). The coordinates will be interpreted in default coordinates (if the usercoordinates option is false) or user coordinates (if it is true). Default: a polyline connecting the vertices of the annotation rectangle.  type=Polygon, PolyLine, Ink  A single list containing a polyline with n segments (minimum: n=2). A polyline is a list of 2 x n float values specifying coordinate pairs. The points will be connected by straight lines.  Example for n=3: {{10 2 0 3 0 4 0 5 6 6 }}  others  The list contains n sublists with 8 float values each, specifying n quadrilaterals (minimum: n=1). Each quadrilateral encompasses a word or group of contiguous words in the text underlying the annotation. The coordinates for each quadrilateral are given as x 4 y x 3 x3 x y x x2 y2 specifying the quadrilateral's vertices in counterclockwise order (x4 y4 is the upper left corner). The text is oriented with respect to the edge connecting (x1, y1) and (x2, y2).  Example for n=2: {{1 2 3 4 5 6 7 8} {10 20 30 40 50 60 70 80}}  (String) Name of a PopUp annotation for entering or editing the text associated with this annotation.  Default: none  (Boolean) If true, do not allow the annotation to interact with the user. The annotation may be displayed or printed, but should not respond to mouse clicks or change its appearance in response to mouse motions. Default: false  (Boolean; must not be set to true in PDF/A mode) If true, rotate the annotation to match the rotation of text annotations. Default: false in PDF/A mode) If true, rotate the annotation to match the rotation of text annotation. Default: none  (Hypertext string: PDF 1,5) Text representing a short description of the subject being addressed by the annotation. De	open		
(List containing one or more lists of floats; only for type=Polygon, PolyLine, Ink, Highlight, Underline, Squiggly, Strikeout). The coordinates will be interpreted in default coordinates (if the usercoordinates option is false) or user coordinates (if it is true). Default: a polyline connecting the vertices of the annotation rectangle.    type=Polygon, PolyLine, Ink	orientate	rectangle. Default: north north upright east pointing to the right south upside down	
Squiggly, Strikeout). The coordinates will be interpreted in default coordinates (if the usercoordinates option is false) or user coordinates (if it is true). Default: a polyline connecting the vertices of the annotation rectangle.  type=Polygon, PolyLine, Ink  A single list containing a polyline with n segments (minimum: n=2). A polyline is a list of 2 x n float values specifying coordinate pairs. The points will be connected by straight lines.  Example for n=3: {{10 20 30 40 50 60 }}  others  The list contains n sublists with 8 float values each, specifying n quadrilaterals (minimum: n=1). Each quadrilateral encompasses a word or group of contiguous words in the text underlying the annotation. The coordinates for each quadrilateral are given as x4 y4 x3 y3 x1 y1 x2 y2 specifying the quadrilateral's vertices in counterclockwise order (x4 y4 is the upper left corner). The text is oriented with respect to the edge connecting (x1, y1) and (x2, y2). Example for n=2: {{1 2 3 4 5 6 7 8} {10 20 30 40 50 60 70 80}}  popup  (String) Name of a PopUp annotation for entering or editing the text associated with this annotation. Default: none  readonly  (Boolean) If true, do not allow the annotation to interact with the user. The annotation may be displayed or printed, but should not respond to mouse clicks or change its appearance in response to mouse motions. Default: false  rotate  (Boolean; must not be set to true in PDF/A mode) If true, rotate the annotation to match the rotation of the page. Otherwise the annotation's rotation will remain fixed. This option will be ignored for the icons of text annotations. Default: false in PDF/A mode, true otherwise  (Hypertext string) The text label to be displayed in the title bar of the annotation's pop-up window when open and active (in Acrobat it will be labeled as "Authors"). The maximum length of title is 255 single-byte characters or 126 Unicode characters. However, a practical limit of 32 characters for title is advised. This string corresponds to the "Authors" field in Acr	parentname	(String; only for type=PopUp) Name of the parent annotation for the annotation.	
n=1). Each quadrilateral encompasses a word or group of contiguous words in the text underlying the annotation. The coordinates for each quadrilateral are given as x4 y4 x3 y3 x1 y1 x2 y2 specifying the quadrilateral's vertices in counterclockwise order (x4 y4 is the upper left corner). The text is oriented with respect to the edge connecting (x1, y1) and (x2, y2). Example for n=2: {{1 2 3 4 5 6 7 8} {10 20 30 40 50 60 70 80}}  popup (String) Name of a PopUp annotation for entering or editing the text associated with this annotation. Default: none  (Boolean) If true, do not allow the annotation to interact with the user. The annotation may be displayed or printed, but should not respond to mouse clicks or change its appearance in response to mouse motions. Default: false  rotate (Boolean; must not be set to true in PDF/A mode) If true, rotate the annotation to match the rotation of the page. Otherwise the annotation's rotation will remain fixed. This option will be ignored for the icons of text annotations. Default: false in PDF/A mode, true otherwise  (Hypertext string; PDF 1.5) Text representing a short description of the subject being addressed by the annotation. Default: none  (Hypertext string) The text label to be displayed in the title bar of the annotation's pop-up window when open and active (in Acrobat it will be labeled as "Author"). The maximum length of title is 255 single-byte characters or 126 Unicode characters. However, a practical limit of 32 characters for title is advised. This string corresponds to the "Author" field in Acrobat. Default: none  (List of strings) The 11x/11y/uxx/uxy parameters will be ignored, and the matchbox will be used instead. The first element in the option list is a name string which specifies a matchbox. The second element is either an integer specifying the number of the desired rectangle, or the keyword all to specify all rectangles referring to the selected matchbox. If the second element is missing, it defaults to all.  If the matchbox itself or the specified rect	polylinelist	type=Polygon, PolyLine, Ink  A single list containing a polyline with n segments (minimum: $n=2$ ). A polyline is a list of 2 x n float values specifying coordinate pairs. The points will be connected by straight lines.  Example for $n=3$ : {{10 20 30 40 50 60 }}	
Preadonly  (Boolean) If true, do not allow the annotation to interact with the user. The annotation may be displayed or printed, but should not respond to mouse clicks or change its appearance in response to mouse motions. Default: false  (Boolean; must not be set to true in PDF/A mode) If true, rotate the annotation to match the rotation of the page. Otherwise the annotation's rotation will remain fixed. This option will be ignored for the icons of text annotations. Default: false in PDF/A mode, true otherwise  (Hypertext string; PDF 1.5) Text representing a short description of the subject being addressed by the annotation. Default: none  (Hypertext string) The text label to be displayed in the title bar of the annotation's pop-up window when open and active (in Acrobat it will be labeled as »Author«). The maximum length of title is 255 single-byte characters or 126 Unicode characters. However, a practical limit of 32 characters for title is advised. This string corresponds to the »Author« field in Acrobat. Default: none  (List of strings) The 11x/11y/urx/ury parameters will be ignored, and the matchbox will be used instead. The first element in the option list is a name string which specifies a matchbox. The second element is either an integer specifying the number of the desired rectangle, or the keyword all to specify all rectangles referring to the selected matchbox. If the second element is missing, it defaults to all.  If the matchbox itself or the specified rectangle does not exist on the current page, the function will si-		n=1). Each quadrilateral encompasses a word or group of contiguous words in the text underlying the annotation. The coordinates for each quadrilateral are given as x4 y4 x3 y3 x1 y1 x2 y2 specifying the quadrilateral's vertices in counterclockwise order (x4 y4 is the upper left corner). The text is oriented with respect to the edge connecting (x1, y1) and (x2, y2).	
played or printed, but should not respond to mouse clicks or change its appearance in response to mouse motions. Default: false  rotate  (Boolean; must not be set to true in PDF/A mode) If true, rotate the annotation to match the rotation of the page. Otherwise the annotation's rotation will remain fixed. This option will be ignored for the icons of text annotations. Default: false in PDF/A mode, true otherwise  subject  (Hypertext string; PDF 1.5) Text representing a short description of the subject being addressed by the annotation. Default: none  (Hypertext string) The text label to be displayed in the title bar of the annotation's pop-up window when open and active (in Acrobat it will be labeled as »Author«). The maximum length of title is 255 single-byte characters or 126 Unicode characters. However, a practical limit of 32 characters for title is advised. This string corresponds to the »Author« field in Acrobat. Default: none  (List of strings) The llx/lly/urx/ury parameters will be ignored, and the matchbox will be used instead. The first element in the option list is a name string which specifies a matchbox. The second element is either an integer specifying the number of the desired rectangle, or the keyword all to specify all rectangles referring to the selected matchbox. If the second element is missing, it defaults to all.  If the matchbox itself or the specified rectangle does not exist on the current page, the function will si-	рорир		
the page. Otherwise the annotation's rotation will remain fixed. This option will be ignored for the icons of text annotations. Default: false in PDF/A mode, true otherwise  (Hypertext string; PDF 1.5) Text representing a short description of the subject being addressed by the annotation. Default: none  (Hypertext string) The text label to be displayed in the title bar of the annotation's pop-up window when open and active (in Acrobat it will be labeled as »Author«). The maximum length of title is 255 single-byte characters or 126 Unicode characters. However, a practical limit of 32 characters for title is advised. This string corresponds to the »Author« field in Acrobat. Default: none  (List of strings) The llx/lly/urx/ury parameters will be ignored, and the matchbox will be used instead. The first element in the option list is a name string which specifies a matchbox. The second element is either an integer specifying the number of the desired rectangle, or the keyword all to specify all rectangles referring to the selected matchbox. If the second element is missing, it defaults to all.  If the matchbox itself or the specified rectangle does not exist on the current page, the function will si-	readonly	played or printed, but should not respond to mouse clicks or change its appearance in response to mouse	
notation. Default: none  title  (Hypertext string) The text label to be displayed in the title bar of the annotation's pop-up window when open and active (in Acrobat it will be labeled as »Author«). The maximum length of title is 255 single-byte characters or 126 Unicode characters. However, a practical limit of 32 characters for title is advised. This string corresponds to the »Author« field in Acrobat. Default: none  usematchbox  (List of strings) The llx/lly/uxx/uxy parameters will be ignored, and the matchbox will be used instead. The first element in the option list is a name string which specifies a matchbox. The second element is either an integer specifying the number of the desired rectangle, or the keyword all to specify all rectangles referring to the selected matchbox. If the second element is missing, it defaults to all.  If the matchbox itself or the specified rectangle does not exist on the current page, the function will si-	rotate	(Boolean; must not be set to true in PDF/A mode) If true, rotate the annotation to match the rotation of the page. Otherwise the annotation's rotation will remain fixed. This option will be ignored for the icons of text annotations. Default: false in PDF/A mode, true otherwise	
open and active (in Acrobat it will be labeled as »Author«). The maximum length of title is 255 single-byte characters or 126 Unicode characters. However, a practical limit of 32 characters for title is advised. This string corresponds to the »Author« field in Acrobat. Default: none  usematchbox (List of strings) The 11x/11y/urx/ury parameters will be ignored, and the matchbox will be used instead. The first element in the option list is a name string which specifies a matchbox. The second element is either an integer specifying the number of the desired rectangle, or the keyword all to specify all rectangles referring to the selected matchbox. If the second element is missing, it defaults to all.  If the matchbox itself or the specified rectangle does not exist on the current page, the function will si-	subject	$(Hypertext\ string;\ PDF\ 1.5)\ Text\ representing\ a\ short\ description\ of\ the\ subject\ being\ addressed\ by\ the\ annotation.\ Default:\ none$	
The first element in the option list is a name string which specifies a matchbox. The second element is either an integer specifying the number of the desired rectangle, or the keyword all to specify all rectangles referring to the selected matchbox. If the second element is missing, it defaults to all.  If the matchbox itself or the specified rectangle does not exist on the current page, the function will si-	title	open and active (in Acrobat it will be labeled as »Author«). The maximum length of title is 255 single- byte characters or 126 Unicode characters. However, a practical limit of 32 characters for title is advised.	
	usematchbox	gles referring to the selected matchbox. If the second element is missing, it defaults to all.  If the matchbox itself or the specified rectangle does not exist on the current page, the function will si-	

Table 10.4 Options for PDF\_create\_annotation()

option	explanation
user- coordinates	(Boolean) If false, annotation coordinates and font size will be expected in the default coordinate system; otherwise the current user coordinate system will be used. Default: the value of the global usercoordinates parameter
zoom	(Boolean; must not be set to true in PDF/A mode) If true, scale the annotation to match the magnification of the page. Otherwise the annotation's size will remain fixed. This option will be ignored for the icons of text annotations. Default: false in PDF/A mode, true otherwise

# 10.5 Form Fields

C++ Java void create\_field(double llx, double lly, double urx, double ury,

String name, String type, String optlist)

Perl PHP PDF\_create\_field(resource p, float llx, float lly, float urx, float ury, string name, string type, string optlist)

C void PDF\_create\_field(PDF \*p, double llx, double lly, double urx, double ury, const char \*name, int len, const char \*type, const char \*optlist)

Create a form field on the current page subject to various options.

*Ilx, Ily, urx, ury* x and y coordinates of the lower left and upper right corners of the field rectangle in default coordinates (if the *usercoordinates* parameter or option is *false*) or user coordinates (if it is *true*).

Note that form field coordinates are different from the parameters of the PDF\_rect() function. While PDF\_create\_field() expects parameters for two corners directly, PDF\_rect() expects the coordinates of one corner, plus width and height values.

**name** (Hypertext string) The form field name, possibly prefixed with the name(s) of one or more groups which have been created with PDF\_create\_fieldgroup(). Group names must be separated from each other and from the field name by a period ».« character. Field names must be unique on a page, and must not end in a period ».« character.

**len** (C language binding only) Length of *text* (in bytes) for UTF-16 strings. If len = o a null-terminated string must be provided.

*type* The field type according to Table 10.5.

Table 10.5 Form field types

type	icon	Options specific for this type
pushbutton		buttonlayout, caption, captiondown, captionrollover, charspacing, fitmethod, icon, icondown, iconrollover, position, submitname
checkbox	<b>V</b>	currentvalue, itemname
radiobutton		buttonstyle, currentvalue, itemname, toggle, unisonselect
		The name must be prefixed with a group name since radio buttons must always belong to a group. For all other field types group membership is optional.
listbox		charspacing, currentvalue, itemnamelist, itemtextlist, multiselect, sorted, topindex
combobox	≣ĕ	commitonselect, charspacing, currentvalue, editable, itemnamelist, itemtextlist, sorted, spellcheck
textfield		comb, charspacing, currentvalue, fileselect, maxchar, multiline, password, richtext, scrollable, spellcheck
signature		charspacing, lockmode

*optlist* An option list specifying the field's properties according to Table 10.6. String options will be interpreted as hypertext strings or text strings as noted in the table. The

following options are supported for all field types (see Table 10.5 for more type-specific options):

action, alignment, backgroundcolor, bordercolor, borderstyle, calcorder, dasharray, defaultvalue, display, errorpolicy, exportable, fieldtype, fillcolor, font, fontsize, highlight, hypertextencoding, hypertextformat, layer, linewidth, locked, orientate, readonly, required, strokecolor, taborder, tooltip, usercoordinates

Details The tab order of the fields on the page (the order in which they receive the focus when the tab key is pressed) is determined by the order of calls to PDF\_create\_field() by default, but a different order can be specified with the taborder option. The tab order can not be modified after creating the fields. However, this behavior can be overridden with the taborder option of PDF\_begin/end\_page\_ext().

In Acrobat it is possible to assign a format (number, percentage, etc.) to text fields. However, this is not specified in the PDF reference, but implemented with custom Java-Script. You can achieve the same effect by attaching JavaScript actions to the field which refers to the predefined (but not standardized) JavaScript functions in Acrobat.

This function must not be called in PDF/A mode.

In all PDF/X modes form fields are only allowed if they are positioned completely outside of the BleedBox (or TrimBox/ArtBox if no BleedBox is present).

Tagged PDF: the field will be inserted as a child of the current item if an item is currently active.

#### Scope page

Table 10.6 Options for field properties with PDF\_create\_field() and PDF\_create\_fieldgroup()

option	explanatio	on
action		t) List of field actions for one or more of the following events. The activate event is allowed for pes, the other events are not allowed for type=pushbutton, checkbox, and radiobutton. De- ty list.
	activate	Actions to be performed when the field is activated.
	keystroke	JavaScript actions to be performed when the user types into a text field or combo box, or modifies the selection in a scrollable list box.
	format	JavaScript actions to be performed before the field is formatted to display its current value. This allows the field's value to be modified before formatting.
	validate	JavaScript actions to be performed when the field's value is changed. This allows the new value to be checked for validity.
	calculate	JavaScript actions to be performed in order to recalculate the value of this field when the value of another field changes.
	enter	Actions to be performed when the mouse enters the field's area.
	exit	Actions to be performed when the mouse exits the field's area.
	down	Actions to be performed when the mouse button is pressed inside the field's area.
	ир	Actions to be performed when the mouse button is released inside the field's area (this is typically used to activate a field).
	focus	Actions to be performed when the field receives the input focus.
	blur	Actions to be performed when the field loses the input focus.
alignment	(Keyword)	Alignment of text in the field: left, center, right. Default: left
background- color bordercolor	(Color) Col none	or of the field background or border. Supported color spaces: none, gray, rgb, cmyk. Default:

Table 10.6 Options for field properties with PDF_create_field() and PDF_create_fieldgroup	Table 10.6	Options for fiel	d properties with PDF	create field() a	and PDF create	fieldgroup()
---	------------	------------------	-----------------------	------------------	----------------	--------------

Table 10.6 Opt	ions for field properties with PDF_create_field() and PDF_create_fieldgroup()
option	explanation
borderstyle	(Keyword) Style of the field border, which is one of solid, beveled, dashed, inset, underline. Default: solid
button- layout	(Keyword; only for type=pushbutton) The position of the button caption relative to the button icon, provided both have been specified: below, above, right, left, overlaid. Default: right
buttonstyle	(Keyword; only for type=radiobutton and checkbox) Specifies the symbol to be used for the field: check, cross, diamond, circle, star, square. Default: check
calcorder	(Integer; only used if the field has a JavaScript action for the calculate event) Specifies the calculation order of the field relative to other fields. Fields with smaller numbers will be calculated before fields with higher numbers. Default: 10 plus the maximum calcorder used on the current page (and 10 initially)
caption	(Content string; only for type=pushbutton; one of the caption or icon options must be supplied for push buttons) The caption text which will be visible when the button doesn't have input focus. Use an empty string (i.e. caption { }) if you don't want caption nor icon. Default: none
captiondown	(Content string; only for type=pushbutton) The caption text which will be visible when the button is activated. Default: none
caption- rollover	(Content string; only for type=pushbutton) The caption text which will be visible when the button has input focus. Default: none
charspacing	(Float; not for type=radiobutton and checkbox) The character spacing for text in the field in units of the current user coordinate system. This option is ignored by Acrobat 7. Default: 0
comb	(Boolean; only for type=textfield; PDF 1.5) If true and the multiline, fileselect, and password options are false, and the maxchar option has been supplied with an integer value, the field will be divided into a number of equidistant subfields (according to the maxchar value) for individual characters. Default: false
commit- onselect	(Boolean; only for type=listbox and combobox; PDF 1.5) If true, an item selected in the list will be committed immediately upon selection. If false, the item will only be committed upon exiting the field. Default: false
currentvalue	(Not for type=pushbutton and signature) The field's initial value. Type and default depend on the field type:  checkbox, radiobutton  (String) Arbitrary string other than Off means that the button is activated; Acrobat 6 shows erratic behavior if itemname is specified and/or unisonselect is true. The string Off means that the button is deactivated. This option should be set for the first button. Default: Off  textfield, combobox  (Content string) Contents of the field. Default: empty  listbox  (List of integers) Indices of the selected items within itemtextlist. Default: none
dasharray	(List of floats; only for borderstyle=dashed). The lengths of dashes and gaps for a dashed border in default units (see PDF_setdash()). Default: 3 3
defaultvalue	The field's value after a reset action. Types and defaults are the same as for the currentvalue option. Exception: for listboxes only a single integer value is allowed.
display	(Keyword) Visibility on screen and paper: visible, hidden, noview, noprint. Default: visible
editable	(Boolean; only for type combobox) If true, the currently selected text in the box can be edited. Default: false
errorpolicy	(Keyword) Controls the behavior in case of an error (see Section 2.6, »Exception Handling«, page 30)
exportable	(Boolean) The field will be exported when a SubmitForm action happens. Default: true

Table 10.6 Opt	ions for field properties with PDF_create_field() and PDF_create_fieldgroup()
option	explanation
fieldtype	(Keyword; only for PDF_create_fieldgroup()) Type of the fields contained in the group: mixed, pushbutton, checkbox, radiobutton, listbox, combobox, textfield, or signature. Unless fieldtype=mixed the group may only contain fields of the specified type. If a particular fieldtype has been specified for the group, the current value is displayed in all contained fields simultaneously, even if the fields are located on separate pages. If fieldtype=radiobutton the option unisonselect must be supplied. The options itemtextlist, itemnamelist, currentvalue and defaultvalue must be specified in the field group options, and not in the individual fields' options. Default: mixed
fieldwarning	Deprecated, use errorpolicy
fileselect	(Boolean; only for type=textfield) If true, the text in the field will be treated as a file name. Default: false
fillcolor	(Color) Fill color for text. Supported color spaces: gray, rgb, cmyk. Default: {gray 0} (=black)
fitmethod	(Keyword; only for type=pushbutton) Method of placing a template provided with the icon, icondown, and iconTollover options within the button. Default: meet.  auto same as meet if the template fits into the button, otherwise clip  nofit same as clip  clip template will not be scaled, but clipped at the field border  meet template will be scaled proportionally so that it fits into the button  slice same as meet  template will be scaled so that it fully fits into the button
font	(Font handle; required except for type=radiobutton and checkbox which always use ZapfDingbats). Specifies the font to be used for the field. The following options must have been set in the corresponding call to PDF_load_font(): embedding (with the exception of core fonts which need not be embedded), nosubsetting, noautocidfont. Only the following encodings are allowed: 8-bit encodings, any CMaps (but only for standard CJK fonts), builtin
fontsize	(Float, option list, or keyword) Font size in user coordinates. If the keyword auto is supplied instead of a float value Acrobat will determine the font size automatically. See PDF_fit_textline() for details. Default: auto
highlight	(Keyword) Highlight mode of the field when the user clicks on it: none, invert, outline, push. Default: invert
hypertext- encoding	(Keyword) Specifies the encoding for the name parameter. An empty string is equivalent to unicode. Default: the value of the global hypertextencoding parameter
hypertext- format	(Keyword) Sets the format for the name parameter. Possible values are bytes, utf8, utf16, utf16le, utf16be, and auto. Default: the value of the hypertextformat parameter
icon	(Template handle <sup>1</sup> ; only for type=pushbutton; one of the caption or icon options must be supplied for push buttons) Handle for a template which will be visible when the button doesn't have input focus. Default: none
icondown	(Template handle $^1$ ; only for type=pushbutton) Handle for a template which will be visible when the button is activated. Default: none
iconrollover	(Template handle $^1$ ; only for type=pushbutton) Handle for a template which will be visible when the button has input focus. Default: none
itemname	(Hypertext string; only for type=radiobutton and checkbox; must be used if the export value is not a Latin 1 string) Export value of the field. Item names for multiple radio buttons in a group may be identical. Acrobat 6: Checkboxes within a group which have the same item name will be switched on or off simultaneously, even if they are located on separate pages. Default: field name

Table 10.6 Options for field properties with PDF create field() and PDF create fieldgroup()

iable 10.6 Opt	ions for field properties with PDF_create _field( ) and PDF_create _fieldgroup( )
option	explanation
item- namelist	(Hypertext string; only for type=listbox and combobox) Export values of the list items. Multiple items may have the same export value. Default: none
itemtextlist	(List of content strings; only for type=listbox and combobox, and required in these cases) Text contents for all items in the list. If both itemnamelist and itemtextlist are specified both must contain the same number of strings.
layer	(Layer handle; PDF 1.5) Layer to which the field will belong. The field will only be visible if the corresponding layer is visible.
linewidth	(Integer) Line width of the field border in default units (=points). Default: 1
locked	(Boolean) If true, the field properties cannot be edited in Acrobat. Default: false
lockmode	(Keyword; only for type=signature; PDF 1.5) Indicates the set of fields that should be locked when the field is signed:  All fields in the document will be locked.
maxchar	(Integer or keyword; only for type=textfield) The upper limit for the number of text characters in the field, or the keyword unlimited if there is no limit. Default: unlimited
multiline	(Boolean; only for type=textfield) If true, text will be wrapped to multiple lines if required. Default: false
multiselect	(Boolean; only for type=listbox) If true, multiple items in the list can be selected. Default: false
orientate	(Keyword) Orientation of the contents within the field: north, west, south, east. Default: north
password	(Boolean; only for type=textfield) If true, the text will be simulated with bullets or asterisks upon input. Default: false
position	(List of floats or keywords; only for type=pushbutton) Relative position of a template provided with the icon options within the button. Default: 50 50
readonly <sup>2</sup>	(Boolean) If true, the field does not allow any input. Default: false
required	(Boolean) If true, the field must contain a value when the form is submitted. Default: false
richtext	(Boolean; only for type=textfield; PDF 1.5) Allow rich text formatting. If true, the fontsize must not be o, and fillcolor must not use color space cmyk. Default: false
scrollable	(Boolean; only for type=textfield) If true, text will be moved to the invisible area outside the field if the text doesn't fit into the field. If false, no more input will be accepted when the text fills the full field. Default: true
sorted	(Boolean; only for type=listbox and combobox) If true, the contents of the list will be sorted. Default: false
spellcheck	(Boolean; only for  type=textfield  and  combobox)  If  true,  the spell checker will be active in the field.  Default:  true
strokecolor	(Color) Stroke color for text. Supported color spaces: gray, rgb, cmyk. Default: {gray 0} (=black).
submitname	(Hypertext string; recommended only for type=pushbutton) URL-encoded string of the Internet address to which the form will be submitted. Default: None
taborder	(Integer) Specifies the tab order of the field relative to other fields. Fields with smaller numbers will be reached before fields with higher numbers. Default: 10 plus the maximum taborder used on the current page (and 10 for the first field on the page); the result of this default is that the creation order will specify the tab order.

Table 10.6 Options for field properties with PDF create field() and PDF create fieldgroup()

option	explanation
toggle	(Boolean; only for PDF_create_fieldgroup() and type=radiobutton) If true, a radio button within a group can be activated and deactivated by clicking. If false, it can only be activated by clicking, and deactivating by clicking another button. Default: false
tooltip <sup>2</sup>	(Hypertext string) The text visible in the field's tooltip. For radio buttons and groups Acrobat will always use the tooltip of the first button in the group, others will be ignored. Default: none
topindex	(Integer; only for type=listbox) Index of the first visible entry. The first item has index o. Default: o
unisonselect	(Boolean; only for PDF_create_fieldgroup(), type=radiobutton and PDF 1.5) If true, radio buttons with the same field name or item name will be selected simultaneously. Default: false
user- coordinates	(Boolean) If false, field coordinates will be expected in the default coordinate system; otherwise the current user coordinate system will be used. Default: the value of the global usercoordinates parameter

<sup>1.</sup> Templates for icons can be created with the PDF\_begin\_template() function; if the icon consists of an image only you can create the template by supplying the template option to PDF\_load\_image().

C++ Java void create fieldgroup(String name, String optlist)

Perl PHP PDF create fieldgroup(resource p, string name, string optlist)

C void PDF create fieldgroup(PDF \*p, const char \*name, int len, const char \*optlist)

Create a form field group subject to various options.

*name* (Hypertext string) The name of the form field group, which may in turn be prefixed with the name of another group. Field groups can be nested to an arbitrary level. Group names must be separated with a period ».« character. Group names must be unique within the document, and must not end in a period ».« character.

*len* (C language binding only) Length of *text* (in bytes) for UTF-16 strings. If *len* = 0 a null-terminated string must be provided.

*optlist* An option list specifying field properties according to Table 10.6.

Details Field groups are useful for mirroring the contents of a field in one or more other fields. If the name of a field group is provided as prefix for a field name created with PDF create field(), the new field will be part of this group. All field property options provided in the *optlist* for a group will be inherited by all fields belonging to this group.

Scope page, document

<sup>2.</sup> For type=radiobutton this option should not be used with PDF create field(), but only with PDF create fieldgroup().

## 10.6 Bookmarks

C++ Java int create bookmark(String text, String optlist)

Perl PHP int PDF\_create\_bookmark(resource p, string text, string optlist)

C int PDF\_create\_bookmark(PDF \*p, const char \*text, int len, const char \*optlist)

Create a bookmark subject to various options.

text (Hypertext string) Contains the text of the bookmark. The maximum length of text is 255 single-byte characters (8-bit encodings), or 126 Unicode characters. However, a practical limit of 32 characters for text is recommended.

*len* (Clanguage binding only) Length of *text* (in bytes) for UTF-16 strings. If *len* = 0 a null-terminated string must be provided.

optlist An option list specifying the bookmark's properties according to Table 10.7. The following options can be used:

action, destination, destname, fontstyle, hypertextencoding, hypertextformat, index, open, parent, textcolor

Returns A handle for the generated bookmark, which may be used with the parent option in subsequent calls.

Details

This function adds a PDF bookmark with the supplied text. Unless the destination option has been specified the bookmark will point to the current page (or the last page if used in document scope, or the first page if used before the first page).

Creating bookmarks sets the openmode option of PDF begin/end document() to bookmarks unless another mode has explicitly been set.

Scope document, page

Table 10.7 Options for PDF create bookmark()

option	explanation			
action	(Action list) List of bookmark actions for the following event. Default: GoTo action with the target specified in the destination option.  activate Actions to be performed when the bookmark is activated. All types of actions are permitted.			
destination	(Option list; will be ignored if an activate action has been specified) Option list specifying the bookmark destination according to Table 10.3. Default: {type fitwindow page o} if destination, destname, and action are absent.			
destname	(Hypertext string; May be empty; will be ignored if the destination option has been specified) Name of a destination which has been defined with PDF_add_nameddest(). Destination or destname actions will be dominant over this option. If destname is an empty string (i.e. {}) and neither destination nor action are specified, the bookmark won't have any action, which may be useful if the bookmark serves as a separator.			
fontstyle	(Keyword) Specifies the font style of the bookmark text: normal, bold, italic, bolditalic. Default: normal			
hypertext- encoding	(Keyword) Specifies the encoding for the supplied text. An empty string is equivalent to unicode. Default: the value of the global hypertextencoding parameter			
hypertext- format	(Keyword) Set the format for the supplied text. Possible values are bytes, utf18, utf16, utf16le, utf16be, and auto. Default: the value of the global hypertextformat parameter			

Table 10.7 Options for PDF\_create\_bookmark()

option	explanation
index	(Integer) Index where to insert the bookmark within the parent. Values between o and the number of bookmarks of the same level will be used to insert the bookmark at that specific location within the parent. The value -1 can be used to insert the bookmark as the last one on the current level. Default: -1. However, for inserted or resumed pages bookmarks will be placed as if all pages had been generated in their physical order (the bookmarks will reflect the page order).
open	(Boolean) If false, subordinate bookmarks will not be visible. If true, all children will be folded out. Default: false
parent	(Bookmark handle) The new bookmark will be specified as a subordinate of the bookmark specified in the handle. If parent = 0 a new top-level bookmark will be created. Default: 0
textcolor	(Color) Specifies the color of the bookmark text. Supported color spaces: none, gray, rgb. Default: rgb {0 0 } (=black)

# 11 Multimedia Features (3D Artwork)

C++ Java int load\_3ddata(String filename, String optlist)

Perl PHP int PDF load 3ddata(string filename, string optlist)

C int PDF\_load\_3ddata(PDF \*p, const char \*filename, int len, const char \*optlist)

Load a 3D model from a disk-based or virtual file (requires PDF 1.6).

*filename* (Name string) Name of a disk-based or virtual file containing a 3D model in U3D format.

**len** (C language binding only) Length of *filename* (in bytes) for UTF-16 strings. If len = o a null-terminated string must be provided.

**optlist** An option list specifying properties of the 3D model according to Table 11.1. The following options can be used: *defaultview, errorpolicy, hypertextencoding, script, views* 

Returns A 3D handle which can be used to create 3D annotations with PDF\_create\_annotation(). The 3D handle can be used until the end of the enclosing document scope. The return value must be checked for -1 (in PHP: 0) which signals an error.

Details The file containing 3D data will be loaded. There is no error checking on the 3D data.

Scope page, document. The returned handle can be used until the next call to PDF\_end\_document().

Table 11.1 Options for PDF\_load\_3ddata()

•					
option	explanation				
defaultview	(Keyword or 3D view handle) Specifies the initial view of the 3D annotation; One of the keywords first or last (referring to the respective entries in the views option), or a 3D view handle created with PDF_create_3dview(). Default: first				
errorpolicy	(Keyword) Controls the behavior in case of an error (see Section 2.6, »Exception Handling«, page 30)				
hypertext- encoding	(Keyword) Specifies the encoding for the supplied script. An empty string is equivalent to unicode. Default: the value of the global hypertextencoding parameter				
script	(Hypertext string) String containing JavaScript code to be executed when the 3D model is instantiated. Default: no script				
views	(list of 3D view handles) List of predefined views for the 3D model. Each list element is a 3D view handle created with PDF_create_3dview(). Default: empty list				

C++ Java int create\_3dview(String username, String optlist)

Perl PHP int PDF create 3dview(string username, string optlist)

C int PDF create 3dview(PDF \*p, const char \*username, int len, const char \*optlist)

Create a 3D view (requires PDF 1.6).

*username* (Hypertext string) User interface name of the 3D view.

**len** (C language binding only) Length of *username* (in bytes) for UTF-16 strings. If len = o a null-terminated string must be provided.

**optlist** An option list specifying 3D view properties according to Table 11.2. The following options can be used: *background*, *camera2world*, *cameradistance*, *errorpolicy*, *hypertextencoding*, *name* 

Returns A 3D view handle which can be attached to 3D models with the views option in PDF\_load\_3ddata(), to create 3D annotations with PDF\_create\_annotation(), or to create 3D-related actions with PDF\_create\_action(). The 3D view handle can be used until the end of the enclosing document scope. The return value must be checked for -1 (in PHP: o) which signals an error.

Details A named 3D view will be created which can be used for loading 3D data in actions

Scope page, document. The returned handle can be used until the next call to PDF\_end\_document().

Table 11.2 Options for PDF\_create\_3dview()

option	explanation			
background	(Option list) Specifies the background for the 3D model:  fillcolor (Color) Background color, expressed in the RGB color space. Default: white  entire (Boolean) If true, the background applies to the entire annotation; otherwise it applies only to the rectangle specified in the annotations's 3Dbox option. Default: false			
camera2world	(List of 12 floats) 3D transformation matrix specifying position and orientation of the camera in world coordinates. Default: defined internally in the 3D data			
camera- distance	(Non-negative float; will be ignored if camera2world is not specified) Distance between camera and center of orbit. Default: defined internally in the 3D data			
errorpolicy	(Keyword) Controls the behavior in case of an error (see Section 2.6, »Exception Handling«, page 30)			
hypertext- encoding	(Keyword) Specifies the encoding for the supplied name and username. An empty string is equivalent to unicode. Default: the value of the global hypertextencoding parameter			
name	(Hypertext string) Name of the 3D view, used for actions. This is an optional internal name which is treated separately from the required username parameter.			

# 12 Document Interchange

# 12.1 Document Information Fields

C++ Java void set info(String key, String value)

Perl PHP PDF set info(resource p, string key, string value)

C void PDF set info(PDF \*p, const char \*key, const char \*value)

C void PDF\_set\_info2(PDF \*p, const char \*key, const char \*value, int len)

Fill document information field key with value.

key (Name string) The name of the document info field, which may be any of the standard names, or an arbitrary custom name (see Table 12.1). There is no limit for the number of custom fields. Regarding the use and semantics of custom document information fields, PDFlib users are encouraged to take a look at the Dublin Core Metadata element set.1

value (Hypertext string) The string to which the key parameter will be set. Acrobat imposes a maximum length of value of 255 bytes. Note that due to a bug in Adobe Reader 6 for Windows the & character does not display properly in some info strings.

len (Only for PDF set info2(), and only for the C binding) Length of value (in bytes) for UTF-16 strings. If len = o a null-terminated string must be provided.

Details

The supplied info value will only be used for the current document, but not for all documents generated within the same object scope. If the autoxmp option has been supplied to PDF begin/end document() PDFlib will automatically create synchronized XMP document metadata from the info entries supplied to PDF set info().

object, document, page. If used in object scope the supplied values will only be used for the next document.

Table 12.1 Values for the document information field key

key	explanation		
Subject	Subject of the document		
Title	Title of the document		
Creator	Software used to create the document (as opposed to the Producer of the PDF output, which is always PDFlib). Acrobat will display this entry as »Application«.		
Author	Author of the document		
Keywords	Keywords describing the contents of the document		
Trapped	Indicates whether trapping has been applied to the document. Allowed values are True, False, and Unknown. In PDF/A mode Unknown is not allowed.		

Table 12.1 Values for the document information field key

key	explanation
any name other than CreationDate, Producer, and ModDate	User-defined field. PDFlib supports an arbitrary number of fields. A custom field name should only be supplied once. WIth multiple occurrences of the same field name the last one will be used. See also moddate option of PDF_begin/end_document().

### 12.2 XMP Metadata

As an alternative or in addition to document information fields PDFlib supports XMP (Extensible Metadata Platform¹) as a framework for specifying metadata. XMP is required, for example, for PDF/A compliance, and is supported by an increasing number of applications. There are several flavors of XMP support in PDFlib as detailed below.

**Automatic XMP synchronization for document info keys.** If the *autoxmp* option in *PDF\_begin/end\_document()* is *true*, PDFlib will synchronize document information fields supplied to *PDF\_set\_info()* as well as several internally generated entries (e.g. *CreationDate)* to the corresponding entries in the document-level XMP metadata.

Document info keys which correspond to a well-known element in one of the standard XMP schemas in Table 12.3 will be placed in the corresponding schema. Unknown info keys will be usually be placed in the extended PDF (pdfx) schema, but will be ignored in PDF/A mode.

**Custom metadata streams.** Users can supply full or partial XMP metadata streams to the *metadata* option of various functions. This option expects an XMP stream and will validate it. PDFlib will automatically generate the XDP packet header and trailer.

For document-level metadata PDFlib will add several elements as appropriate (e.g. *CreationDate*). In PDF/A mode PDFlib will synchronize relevant entries in user-supplied XMP streams to standard document info fields (analogous to *autoxmp* mode which synchronizes document info fields to XMP). However, PDFlib will not synchronize other XMP entries to custom document info fields.

In addition to document-level metadata, XMP can be supplied for pages, fonts, ICC profiles, images, templates, and imported PDF pages. Table 12.2 lists options for XMP metadata.

Table 12.2 Options for XMP metadata in PDF\_begin/end\_document(), PDF\_begin/end\_page\_ext(), PDF\_load\_font(), PDF\_load\_iccprofile(), PDF\_load\_image(), PDF\_begin\_template\_ext(), PDF\_open\_pdi\_page()

option	description			
metadata	(Option list; PDF 1.4) Supply metadata for the document or another object. The option list may contain the following options:			
	inputencoding (Keyword) The encoding to interpret the supplied data. Default: unicode			
	inputformat (Keyword) The format of the supplied data. Default: utf8 (ebcdicutf8 on EBCDIC-based systems), but bytes if inputencoding is an 8-bit encoding			
	<b>filename</b> (Name string; required) The name of a disk-based or virtual file containing well-formed XMP metadata.			
	<pre>Example: metadata={filename=info.xmp inputencoding=winansi}</pre>			

Well-known schemas and namespace URIs. PDFlib internally knows about the XMP schemas are listed in Table 12.3, and will use the namespace URIs and prefixes listed in the table (see XMP reference for details on these schemas). Only the schemas which are marked can be used for creating PDF/A output. Extension schemas in user-supplied XMP must not use any of the namespace URIs in Table 12.3. Similarly, two custom schemas

<sup>1.</sup> See www.adobe.com/products/xmp

mas must not use the same namespace URI. Extension schemas are not supported in PDF/A mode.

Table 12.3 XMP schemas known to PDFlib internally

Schema name and description	namespace URI	required namespace prefix		
Predefined schemas (only these can be used for PDF/A)				
Dublin core (common document properties)	http://purl.org/dc/elements/1.1/	dc		
XMP basic schema	http://ns.adobe.com/xap/1.0/	хтр		
XMP rights management schema	http://ns.adobe.com/xap/1.0/rights/	xmpRights		
XMP media management schema	http://ns.adobe.com/xap/1.0/mm/	хтрММ		
XMP basic job ticket schema	http://ns.adobe.com/xap/1.0/bj	хтрВЈ		
XMP paged-text schema	http://ns.adobe.com/xap/1.0/t/pg/	хтрТРд		
Adobe PDF schema	http://ns.adobe.com/pdf/1.3/	pdf		
Photoshop schema	http://ns.adobe.com/photoshop/1.0/	photoshop		
EXIF schema for TIFF properties	http://ns.adobe.com/tiff/1.0/	tiff		
EXIF schema for EXIF-specific properties	http://ns.adobe.com/exif/1.0/	exif		
Other schemas (must not be used with PDF/A)				
XMP dynamic media schema	http://ns.adobe.com/xmp/1.o/DynamicMedia/	хтрDМ		
extended PDF schema (not PDF/X!)	http://ns.adobe.com/pdfx/1.3/	pdfx		
Camera raw schema	http://ns.adobe.com/camera-rawsettings/1.0/	crs		
EXIF schema for additional EXIF properties	http://ns.adobe.com/exif/1.0/aux/	aux		
IPTC core schema	http://iptc.org/std/lptc4xmpCore/1.0/xmlns/	Iptc4xmpCore		

# 12.3 Tagged PDF

The *tagged* option in *PDF\_begin\_document()* must have been set to *true* in order to generate Tagged PDF. The *lang* option must be provided as well.

Tagged PDF mode will automatically be activated if the *pdfa* option in *PDF\_begin\_document()* has been set to *PDF/A-1a:2005*.

C++ Java int begin\_item(String tag, String optlist)

Perl PHP int PDF\_begin\_item(resource p, string tag, string optlist)

C int PDF\_begin\_item(PDF \*p, const char \*tag, const char \*optlist)

Open a structure element or other content item with attributes supplied as options.

*tag* The item's element type according to Table 12.4. It must be one of the standard structure types allowed for the current PDF compatibility level, or a pseudo tag.

Table 12.4 Standard item tags

category	tags			
grouping	Document, Part, Art, Sect, Div, BlockQuote, Caption, TOC, TOCI, Index, NonStruct, Private			
paragraph- like	P, H, H1-H6 (BLSEs)			
list	L, LI, Lbl, LBody (BLSEs)			
table	Table (BLSE), TR, TH, TD, THead <sup>1</sup> , TBody <sup>1</sup> , TFoot <sup>1</sup>			
inline-level	Span, TagSuspect <sup>2</sup> , Quote, Note, Reference, BibEntry, Code, (ILSEs)			
illustration	Figure, Formula, Form			
Japanese	Ruby <sup>1</sup> (grouping), RB <sup>1</sup> , RT <sup>1</sup> , RP <sup>1</sup> , Warichu <sup>1</sup> (grouping), WT <sup>1</sup> , WP <sup>1</sup>			
pseudo tags	The following tags create items which are not structure elements:  Artifact Specifies an artifact, to be distinguished from real page content.  ASpan (Accessibility span; will be written to PDF as Span, but must be distinguished from the inline-level item Span) Can be used to attach accessibility properties to content which does not belong to a structure element, or which resembles only a fraction of a structure element.			
	<b>ReversedChars</b> Specifies text in a right-to-left language with reversed character sequence. This is useful for making Hebrew or Arabic text searchable in Acrobat.			
	Clip Specifies a marked clipping sequence. This is a sequence containing only clipping paths or text in rendering mode 7, but no visible graphics or PDF_save() / PDF_restore().			

<sup>1.</sup> Requires PDF 1.5 or above

*optlist* An option list specifying details of the item according to Table 12.5. All inheritable settings will be inherited to child elements, and therefore need not be repeated. All properties of an item must be set here since they cannot be modified later. The following options can be used:

ActualText, Alt, artifacttype, Attached, BBox, ColSpan, E, hypertextencoding, index, inline, Lang, parent, RowSpan, Scope, Title

Returns An item handle which can be used in subsequent item-related calls.

<sup>2.</sup> Requires PDF 1.6 or above

Details This function generates the document's structure tree, which is essential for Tagged PDF. The position of the new element in the structure tree can be controlled with the parent and index options. Structure elements can be nested to an arbitrary level. Regular items are not bound to the page where they have been opened, but can be continued on an arbitrary number of pages.

Scope page for inline items, and for regular items also document; must always be paired with a matching PDF\_end\_item() call. This function is only allowed in Tagged PDF mode.

Table 12.5 Options for the properties of structure and pseudo tags with PDF\_begin\_item()

lable 12.5 Opt	ions for the properties of structure and pseudo tags with PDF_begin_item()			
option	explanation			
ActualText	(Hypertext string; not for pseudo tags except in PDF 1.5 with ASpan; not for TagSuspect; required for text in fonts which are not Unicode-compatible) Equivalent replacement text for the content item. It should be provided for text content which is represented in some non-standard way, such as ligatures, swash characters in illustrations, drop caps, etc. If this option is used in PDF 1.4 mode the inline option must be set to false.			
Alt	(Hypertext string; not for pseudo tags except in PDF 1.5 with ASpan; not for TagSuspect) Alternate description for the content item. It should be provided for figures, images, etc., which cannot be recognized as text. Alternate text for images is required for accessibility. If this option is used in PDF 1.4 mode the inline option must be set to false.			
artifacttype	(Keyword; only for tag=Artifact) Identifies the artifact type of the content item: Pagination, Layout, or Page			
Attached	(Keyword list; only for tag=Artifact and artifacttype=Pagination) A list containing one to four of the keywords Top, Bottom, Left, and Right			
ВВох	(Rectangle; only for tag=Artifact as well as all table and illustration tags; optional, but recommended for reflow) The artifact's bounding box in the default coordinate system (if usercoordinates = false) or the user coordinate system (if usercoordinates=true). If this option has not been supplied PDFlib will automatically create a BBox entry for imported images and PDF pages.			
ColSpan	(Integer; only for tag=TH and TD) Number of table columns spanned by a cell.			
E	(Hypertext string; not for pseudo tags except ASpan; not for TagSuspect; requires PDF 1.5 for structure tags) Abbreviation expansion for the content item. It should be provided for explaining abbreviations and acronyms. Acrobat's Read Aloud feature will consider the expansion text as a separate word even in the absence of explicit word breaks.			
hypertext- encoding	(Keyword) Specifies the encoding for the supplied text. An empty string is equivalent to unicode. Default: empty string for Unicode-capable language bindings, otherwise auto.			
index	(Integer; not for pseudo tags and TagSuspect) The index at which to insert the element within the parent. Values between 0 and the current number of children will be used to insert the item at that specific location within the parent. The value -1 can be used to insert the element as the last item. Default: -1			
inline	(Boolean; only for tag=ASpan and all inline-level tags except TagSuspect) If true, the content item will be written inline, and no structure element will be created. Default: true			
Lang	(String; not for TagSuspect and pseudo tags except ASpan) Language identifier for the content item in the format described in Table 2.3 for the lang option. This can be used to override the document's dom nant language for individual content items.			
parent	(Item handle; not for TagSuspect and pseudo tags) The item handle of the element's parent, as returned by another call to PDF_begin_item(). The value o refers to the structure tree root1 refers to the parent of the least recently opened element on the current page. In other words, parent=-1 opens a sibling of the current element. Default: -1			
RowSpan	(Integer; only for tag=TH and TD) The number of table rows spanned by a cell.			

Table 12.5 Options for the properties of structure and pseudo tags with PDF\_begin\_item()

option	explanation
Scope	(Keyword; only for tag=TH; PDF 1.5 or above) One of the keywords Row, Column, or Both indicating whether the header cell applies to the rest of the cells in the row that contains it, the column that contains it, or both the row and the column that contain it.
Title	(Hypertext strina: not for inline and pseudo taas) Name of the structure element

C++ Java void end\_item(int id)

Perl PHP PDF\_end\_item(resource p, int id)

C void PDF\_end\_item(PDF \*p, int id)

Close a structure element or other content item.

id The item's handle, which must have been retrieved with PDF begin item().

Details All inline items must be closed before the end of the page. All regular items must be closed before the end of the document. However, it is strongly recommended to close all regular items as soon as they are completed to reduce memory consumption. An item can only be closed if all of its children have been closed before. After closing an item its parent will become the active item.

Scope page for inline items, and for regular items also document; must always be paired with a matching PDF begin item() call. This function is only allowed in Tagged PDF mode.

C++ Java void activate\_item(int id)

Perl PHP PDF activate item(resource p, int id)

C void PDF activate item(PDF \*p, int id)

Activate a previously created structure element or other content item.

*id* The item's handle, which must have been retrieved with *PDF\_begin\_item()*, and must not yet have been closed. Pseudo and inline-level items can not be activated.

Details Putting aside a structure element and activating it later gives additional flexibility for efficiently creating Tagged PDF pages even when there are multiple parallel structure branches on a page, e.g. with multi-column layouts or text inserts which interrupt the main text.

*Scope document, page*; This function is only allowed in Tagged PDF mode.

# **A List of all Functions**

Click on a function name to jump to the corresponding description.

General Functions	Text Output Functions	Graphics Functions	PDI and pCOS Functions
PDF_get_value	PDF_set_text_pos	PDF_setdash	PDF_open_pdi_document
PDF_set_value	PDF_show	PDF_setdashpattern	PDF_open_pdi_callback
PDF_get_parameter	PDF_xshow	PDF_setflat	PDF_close_pdi_document
PDF_set_parameter	PDF_show_xy	PDF_setlinejoin	PDF_open_pdi_page
PDF_new	PDF_continue_text	PDF_setlinecap	PDF_close_pdi_page
PDF_new2	PDF_stringwidth	PDF_setmiterlimit	PDF_fit_pdi_page
PDF_delete		PDF_setlinewidth	PDF_process_pdi
PDF_begin_document	Text Formatting Functions	PDF_initgraphics	PDF_pcos_get_number
PDF_begin_document_callback	PDF_fit_textline	PDF_save	PDF_pcos_get_string
PDF_end_document	PDF_info_textline	PDF_restore	PDF_pcos_get_stream
PDF_get_buffer	PDF_add_textflow	PDF_translate	
PDF_begin_page_ext	PDF_create_textflow	PDF_scale	Block Filling Functions (PPS)
PDF_end_page_ext	PDF_fit_textflow	PDF_rotate	PDF_fill_textblock
PDF_suspend_page	PDF_info_textflow	PDF_skew	PDF_fill_imageblock
PDF_resume_page	PDF_delete_textflow	PDF_concat	PDF_fill_pdfblock
PDF_create_pvf		PDF_setmatrix	
PDF_delete_pvf	Table Formatting Functions	PDF_create_gstate	Interactive Features
PDF_get_errnum	PDF_add_table_cell	PDF_set_gstate	PDF_create_action
PDF_get_errmsg	PDF_fit_table	PDF_moveto	PDF_add_nameddest
PDF_get_apiname	PDF_info_table	PDF_lineto	PDF_create_annotation
PDF_get_opaque	PDF_delete_table	PDF_curveto	PDF_create_field
	PDF_info_matchbox	PDF_circle	PDF_create_fieldgroup
Font Functions		PDF_arc	PDF_create_bookmark
PDF_load_font	Color Functions	PDF_arcn	
PDF_setfont	PDF_setcolor	PDF_rect	Multimedia
PDF_info_font	PDF_makespotcolor	PDF_closepath	PDF_load_3ddata
PDF_begin_font	PDF_load_iccprofile	PDF_stroke	PDF_create_3dview
PDF_end_font	PDF_begin_pattern	PDF_closepath_stroke	
PDF_begin_glyph	PDF_end_pattern	PDF_fill	Document Interchange
PDF_end_glyph	PDF_shading_pattern	PDF_fill_stroke	PDF_set_info
PDF_encoding_set_char	PDF_shfill	PDF_closepath_fill_stroke	PDF_begin_item
PDF_utf16_to_utf8	PDF_shading	PDF_clip	PDF_end_item
PDF_utf8_to_utf16		PDF_endpath	PDF_activate_item
PDF_utf32_to_utf16	Image Functions	PDF_define_layer	
	PDF_load_image	PDF_set_layer_dependency	
	PDF_close_image	PDF_begin_layer	
	PDF_fit_image	PDF_end_layer	
	PDF_begin_template_ext		
	PDF_end_template		
	PDF_add_thumbnail		

# **B List of all Parameters**

This section lists all keywords for PDF\_get/set\_parameter() and PDF\_get/set\_value(). Click on a keyword to jump to the corresponding description.

category	PDF_get/set_parameter()	PDF_get/set_value()
setup	license <sup>1</sup> , licensefile, nodemostamp, resourcefile, scope <sup>1</sup> , SearchPath, string <sup>1</sup> , asciifile, errorpolicy	compress
logging	logging <sup>1</sup> , logmsg <sup>1</sup>	
versioning	version <sup>1</sup>	major, minor, revision <sup>2</sup>
page	topdown	pagewidth, pageheight
font handling	Encoding, FontAFM, FontPFM, FontOutline, Host- Font	font <sup>2</sup> , fontsize <sup>2</sup>
simple text output	autospace, charref, escapesequence, fakebold, glyphcheck, kerning, textformat, underline, over- line, strikeout	charspacing, horizscaling, italicangle, leading, textrendering, textrise, textx², texty², underline- position, underlinewidth, wordspacing
graphics	fillrule	currentx <sup>2</sup> , currenty <sup>2</sup> , ctm_a <sup>2</sup> , ctm_b <sup>2</sup> , ctm_c <sup>2</sup> , ctm_d <sup>2</sup> , ctm_e <sup>2</sup> , ctm_f <sup>2</sup>
color	preserveoldpantonenames, spotcolorlookup	
ICC profiles	ICCProfile, StandardOutputIntent	icccomponents <sup>2</sup> , setcolor:iccprofilegray, setcolor:iccprofilergb, setcolor:iccprofilecmyk
image	honoriccprofile, renderingintent	imagewidth², imageheight², image:iccprofile², orientation², resx², resy²
PDI	pdi¹	
interactive	hypertextencoding, hypertextformat, usehypertextencoding, usercoordinates	

Only for PDF\_get\_parameter()
 Only for PDF\_get\_value()

# C List of all Options

&

This index contains an alphabetical list of all options along with the functions in which they can be used. Click on an option name to jump to the corresponding description.

attachments in begin/end\_document() 17

ginama antion list macro call in fit taytflow() 66	autociajont in ioaa_joni() 3/
<b>&amp;name</b> option list macro call in fit_textflow() 66	<pre>autosubsetting in load_font() 37</pre>
_	<pre>autoxmp in begin/end_document() 17</pre>
3D	avoidbreak in add/create_textflow() 62
	avoidemptybegin in add/create textflow() 62
3Dactivate in create_annotation() 146	arenaempoyzegm m addarenedaee_temprem (/ e_
3Ddata in create_annotation() 146	Б
3Dinitialview in create_annotation() 147	В
3Dinteractive in create_annotation() 146	background in create_3dview() 160
3Dshared in create_annotation() 147	
3Dview in create_action() 140	backgroundcolor in create_field() and
	create_fieldgroup() 152
Λ	BBox in begin_item() 166
A	<b>begoptlistchar</b> in create_textflow() 67
acrobat suboption for fontname in info_font() 39	bitreverse in load_image() 115
action	bleedbox in begin/end_page_ext() 24
in begin/end_page_ext() 24	blendmode in create_gstate() 92
	blind
in create_annotation() 147	
in create_bookmark() 157	in fit_image/pdipage() 119
in create_field() and create_fieldgroup() 152	in fit_table() 77
in end_document() 17	in fit_textflow() 69
in process_pdi() 132	<b>bordercolor</b> in create_field() and
actual suboption for encoding in info_font() 39	create_fieldgroup() 152
ActualText in begin_item() 166	borderstyle
addfitbox suboption for wrap in fit_textflow() 71	in create_annotation() 147
adjustmethod in add/create_textflow() 62	in create_field() and create_fieldgroup() 153
adjustpage in fit_image/pdipage() 119	borderwidth suboption for matchbox option 81
alignchar in fit/info_textline() 54	
	bottom option in add_nameddest() and subop-
alignment	tion for destination option in create_action(),
in add/create_textflow() 62	create_annotation(),
in create_annotation() 147	begin/end_document() 143
suboption for leader in add/create_textflow()	<b>boxes</b> suboption for wrap in fit_textflow() 71
64	boxheight suboption for matchbox option 81
suboption for leader in fit_textline() 56	boxlinecount keyword in info_textflow() 72
alphaisshape in create_gstate() 92	boxsize
Alt in begin_item() 166	in fill_*block() 138
angle keyword in info_textline() 58	in fit/info_textline() 54
annotcolor in create_annotation() 147	
antialias in shading() 111	in fit_image() and fit_pdi_page() 119
	<b>boxwidth</b> suboption for matchbox option 81
api	<b>bpc</b> in load_image() 115
suboption for encoding in info_font() 39	<pre>buttonlayout in create_field() and</pre>
suboption for fontname in info_font() 39	create_fieldgroup() 153
area suboption for fill in fit_table() 78	<b>buttonstyle</b> in create_field() and
<pre>artbox in begin/end_page_ext() 24</pre>	create fieldgroup() 153
artifacttype in begin_item() 166	3 3 1 3 23
ascender	C
in info_font() 39	
in load_font() 37	calcorder in create_field() and create_fieldgroup()
keyword in info_textline() 58	153
Attached in begin_item() 166	camerazworld in create 3dview() 160
attachmentpassword in begin_document() 17	cameradistance in create_3dview() 160

canonicaldate in create_action() 140	currentvalue in create_field() and
capheight	create_fieldgroup() 153
in info_font() 39	custom in create_annotation() 147
in load_font() 37	
keyword in info_textline() 58	D
<pre>caption in create_field() and create_fieldgroup()</pre>	dasharray
153	•
captiondown in create_field() and	in create_annotation() 147 in create_field() and create_fieldgroup() 153
create_fieldgroup() 153	in fit/info_textline() and add/
captionrollover in create_field() and	create_textflow() 54
create_fieldgroup() 153	in setdashpattern() 85
centerwindow suboption for viewerpreferences	suboption for matchbox option 81
option in begin/end_document() 21	suboption for stroke in fit_table() 79
charclass in add/create_textflow() 62	dashphase
charmapping in add/create_textflow() 63	
charref	in setdashpattern() 85
in fill_*block() 138	suboption for matchbox option 81
in fit/info_textline() and add/	suboption for stroke in fit_table() 79
create_textflow() 54	debugshow
charspacing	in fit_table() 77
in create_field() and create_fieldgroup() 153	defaultcmyk in begin/end_page_ext() 24
in fit/info_textline() and add/	defaultdir in create_action() 140
create_textflow() 54	defaultgray in begin/end_page_ext() 24
<pre>checkwordsplitting in add_table_cell() 75</pre>	defaultrate in define layer() 24
children in define_layer() 101	defaultstate in define_layer() 99
cid suboption for unicode in info_font() 40	defaultvalue in create_field() and
cidfont in info_font() 39	create_fieldgroup() 153
classes for logging parameter 33	defaultview in load_3d() 159
clipping suboption for matchbox option 81	depend in define_layer() 101 descender
clippingpathname in load_image() 115	
cloudy in create_annotation() 147	in info_font() 39
code	in load_font() 37
in info_font() 39	keyword in info_textline() 58
suboption for glyphid in info_font() 39	description
suboption for glyphname in info_font() 40	in load_iccprofile() 106
suboption for unicode in info_font() 40	suboption for attachments in begin/
colorize in load_image() 116	end_document() 17 destination
colorized in begin font() 41	
colscalegroup in add_table_cell() 75	in begin/end_document() 17
colspan in add_table_cell() 75	in create_action() 140
ColSpan in begin_item() 166	in create_annotation() 147
colwidth in add_table_cell() 64, 75, 76	in create_bookmark() 157  destname
comb in create_field() and create_fieldgroup() 153	in create_action() 140
comment	
in add/create_textflow() 63	in create_annotation() 148
option list macro definition in fit_textflow()	in create_bookmark() 157 in end document() 17
66	
commitonselect in create_field() and	<pre>direction suboption for viewerpreferences option in begin/end document() 21</pre>
create_fieldgroup() 153	disable
compatibility in begin_document() 17	for logging parameter 32
components in load_image() 116	suboption for 3Dactivate in
contents in create_annotation() 147	create_annotation() 146
copy in create_pvf() 28	disablestate suboption for 3Dactivate in
createdate in create_annotation() 147	create_annotation() 146
creatorinfo in define_layer() 99	display
cropbox in begin/end_page_ext() 24	in create_annotation() 148
ctm parameter 94	in create_annotation() 148 in create_field() and create_fieldgroup() 153
cum parameter 94	in create_field() and create_fieldgroup() 153

option in begin/end_document() 21  dpi in fit_image/fit_pdi_page() 119 drawbottom suboption for matchbox option 81 drawleft suboption for matchbox option 81 drawight suboption for matchbox option 81 drawtop suboption for matchbox option 81 drawtop suboption for matchbox option 81 duration in begin/end_page_ext() 24 in create_action() 140	in fill_*block() 138 in fit/info_textline() and add/ create_textflow() 54 exclude in create_action() 141 exists keyword in info_matchbox() 83 exportable in create_field() and create_fieldgroup() 153 exportmethod in create_action() 141 extendo in shading() 111 extendo in shading() 111
<b>E</b>	F
E in begin_item() 166 editable in create_field() and create_fieldgroup() 153 embedding in load_font() 37 embedprofile in load_iccprofile() 106 enable for logging parameter 32 suboption for 3Dactivate in create_annotation() 146 enablestate suboption for 3Dactivate in create_annotation() 146 encoding in add/create_textflow() 63 in fill_*block() 138 in fit/info_textline() and add/ create_textflow() 54 in info_font() 39 suboption for leader in add/create_textflow() 64 suboption for leader in fit_textline() 56 end suboption for matchbox option 81 endingstyles in create_annotation() 148	fakebold in fit/info_textline() and add/ create_textflow() 54 faked suboption for ascender in info_font() 39 suboption for fontstyle in info_font() 39 familyname in begin_font() 41 fieldtype in create_fieldgroup() 154 filename for logging parameter 32 in create_action() 141 in create_annotation() 148 suboption for attachments in begin/ end_document() 17 suboption for metadata 163 suboption for search in begin/ end_document() 19 fileselect in create_field() and create_fieldgroup() 154 fill in fit_table() 78 fillcolor
endoptlistchar in create_textflow() 67 endx, endy keywords in info_textline() 58 entire suboption for background in	in create_annotation() 148 in create_field() and create_fieldgroup() 154 in fit/info_textline() and add/ create_textflow() 54 suboption for background in create_3dview() 160 suboption for fill in fit_table() 78 suboption for leader in add/create_textflow() 64 suboption for leader in fit_textline() 56 suboption for matchbox option 81 firstbodyrow keyword in info_matchbox() 83 keyword in info_table() 79 firstlinedist in fit_textflow() 69 keyword in info_textflow() 72 fitimage in add_table_cell() 75 fitmethod in create_field() and create_fieldgroup() 154 in fit_image/pdipage() 119 in fit_textflow() 69 fitpdipage in add_table_cell() 75

fittextflow in add_table_cell() 75	group
fittextline in add_table_cell() 75	in begin_page_ext() 24
fitwindow suboption for viewerpreferences op-	in define_layer() 101
tion in begin/end_document() 21	in resume_page() 27
fixedleading in add/create_textflow() 63	option in add_nameddest() and suboption
fixedtextformat in create_textflow() 67	for destination option in create_action(),
flatness in create_gstate() 92	create_annotation(), create_bookmark() and
flush	begin/end_document() 143
for logging parameter 32	suboption for labels option in
in begin_document() 18	begin_document() 20
font	groups in begin_document() 18
in create_annotation() 148	<b>gstate</b> in shading_pattern() 110
in create_field() and create_fieldgroup() 154	
in fill_*block() 138	Н
in fit/info_textline() and add/	<b>header</b> in fit_table() 78
create_textflow() 54	height
suboption for leader in add/	in begin/end page_ext() 24
create_textflow() 64	in load_image() 116
suboption for leader in fit_textline() 56	keyword in info_matchbox() 83
fontfile in info_font() 39	keyword in info_table() 79
fontname	keyword in info_textline() 58
in add/create_textflow() 63	hide in create_action() 141
in fit/info_textline() and add/	hidemenubar suboption for viewerpreferences
create_textflow() 55	option in begin/end_document() 21
in info_font() 39	hidetoolbar suboption for viewerpreferences op-
suboption for leader in add/	tion in begin/end_document() 21
create_textflow() 64	hidewindowui suboption for viewerpreferences
suboption for leader in fit_textline() 56  fontscale in fit_textflow() 69	option in begin/end_document() 21
fontsize	highlight
in create_annotation() 148	in create_annotation() 148
in create_armotation() 146 in create_field() and create_fieldgroup() 154	in create_field() and create_fieldgroup() 154
in fit/info_textline() and add/	honorclippingpath in load_image() 116
create_textflow() 55	<b>honoriccprofile</b> in load_image() 116
suboption for ascender in info_font() 39	horboxgap keyword in info_table() 80
suboption for leader in add/	<pre>horizscaling in fit/info_textline() and add/</pre>
create_textflow() 64	create_textflow() 55
suboption for leader in fit_textline() 56	horshrinking keyword in info_table() 80
fontstyle	<b>horshrinklimit</b> in fit_table() 78
in create_bookmark() 157	hortabmethod in add/create_textflow() 63
in info_font() 39	<pre>hortabsize in add/create_textflow() 63</pre>
in load_font() 37	<b>hostfont</b> in info_font() 40
footer in fit_table() 78	hypertextencoding
full suboption for fontname in info_font() 39	in begin/end_document() 18
, , , , , , , , , , , , , , , , , , , ,	in begin_item() 166
G	in create_3dview() 160
	in create_action() 141
glyphcheck in fit/info_textline() and add/	in create_annotation() 148
create_textflow() 55	in create_bookmark() 157
glyphid	in create_field() and create_fieldgroup() 154
in info_font() 39	in define_layer() 99
suboption for glyphname in info_font() 40	in load_3d() 159
suboption for unicode in info_font() 40	in load_image() 116
glyphname	in open_pdi_page() 127
in info_font() 40	option in add_nameddest() and suboption
suboption for code in info_font() 39	for destination option in create_action(),
suboption for unicode in info_font() 40	create_annotation(),

begin/ena_aocument() 143	italicangle
suboption for labels option in begin/	in fit/info_textline() and add/
end_document() and label option in begin/	create_textflow() 55
end_page_ext() 20	in info_font() 40
hypertextformat	itemname in create_field() and
	create_fieldgroup() 154
in create_bookmark() 157	
in create_field() and create_fieldgroup() 154	itemnamelist in create_field() and
in define_layer() 99	create_fieldgroup() 155
option in add_nameddest() and suboption for	itemtextlist in create_field() and
destination option in create_action(),	create_fieldgroup() 155
create_annotation(),	
begin/end_document() 143	K
hyphenchar in add/create_textflow() 63	K
	<b>K</b> in load_image() 116
	<b>keephandles</b> in delete_table() 80
	<b>keepnative</b> in load_font() 38
iccprofile in load_image() 116	kerning
	in fit/info_textline() and add/
icon in create_field() and create_fieldgroup() 154	create_textflow() 55
icondown in create_field() and	
create_fieldgroup() 154	in load_font() 38
iconname	kerningpairs in info_font() 40
in create_annotation() 148	<b>key</b> suboption for custom in create_annotation()
in load_image() and begin_template() 116	147
in open_pdi_page() 127	
iconrollover in create_field() and	L
create_fieldgroup() 154	=
ignoreclippingpath in fit_image/pdipage() 119	<b>label</b> in begin/end_page_ext() 24
	<b>labels</b> in begin/end_document() 18
ignoremask in load_image() 116	lang in begin_document() 18
ignoreorientation	Lang in begin_item() 166
in fill_*block() 138	language in define_layer() 99
in fit_image/pdipage() 119	lastalignment in add/create_textflow() 63
in load_image() 116	lastbodyrow keyword in info_table() 80
image in add_table_cell() 75	lastlinedist
index	
in begin_item() 166	in fit_textflow() 70
in create_bookmark() 158	keyword in info_textflow() 72
indextype suboption for search in begin/	lastmark keyword in info_textflow() 72
	lastparalinecount keyword in info_textflow() 72
end_document() 19	layer
infomode	in create_annotation() 148
in open_pdi_document() 124	in create_field() and create_fieldgroup() 155
in open_pdi_page() 127	in load_image() and begin_template() 116
initialexportstate in define_layer() 99	in open_pdi_page() 127
initialprintstate in define_layer() 99	layerstate in create action() 141
initialviewstate in define_layer() 99	leader
inline	
in begin_item() 166	in add/create_textflow() 64
in load_image() 116	in fit/info_textline() 56
	leading
inmemory	in add/create_textflow() 64
in begin_document() 18	keyword in info_textflow() 72
in open_pdi_document 124	<b>left</b> option in add_nameddest() and suboption for
innerbox suboption for matchbox option 82	destination option in create action(),
inputencoding suboption for metadata 163	create_annotation(), create_bookmark() and
inputformat suboption for metadata 163	begin/end_document() 143
intent in define_layer() 99	leftindent in add/create_textflow() 64
interiorcolor in create_annotation() 148	leftlinex, leftliney keywords in info_textflow() 72
interpolate in load_image() 116	line
invert in load_image() 116	in create_annotation() 148
ismap in create_action() 141	suboption for stroke in fit_table() 79

linearine in begin, desument/\color	matricefile in info fout()
linearize in begin_document() 18	metricsfile in info_font() 40
linecap	mimetype in create_annotation() 148
in create_gstate() 92	minfontsize in fit_textflow() 70
in load_font() 38	minlinecount in add/create_textflow() 64
suboption for matchbox option 82	minlinelength keyword in info_textflow() 72
<b>linegap</b> in info_font() 40	minliney keyword in info_textflow() 72
lineheight suboption for wrap in fit_textflow() 71	minrowheight in add table cell() 76
linejoin	minspacing in add/create_textflow() 64
in create_gstate() 92	miterlimit in create_gstate() 92
suboption for matchbox option 82	
linespreadlimit in fit textflow() 70	moddate in begin/end_document() 18
linewidth	modeltree
in create_annotation() 148	suboption for 3Dactivate in
in create_field() and create_fieldgroup() 155	create_annotation() 146
	monospace in load_font() 38
in create_gstate() 92	multiline in create_field() and
suboption for stroke in fit_table() 79	create_fieldgroup() 155
locked	multiselect in create_field() and
in create_annotation() 148	
in create_field() and create_fieldgroup() 155	create_fieldgroup() 155
<pre>lockmode in create_field() and</pre>	
create_fieldgroup() 155	N
3 7 11 11	
M	<b>N</b> in shading() 111
141	name
macro option list macro definition in	in create_3dview() 160
fit_textflow() 66	in create_annotation() 149
margin	suboption for matchbox option 82
in add_table_cell() 76	namelist in create_action() 142
in fit/info_textline() 56	newwindow in create_action() 142
suboption for matchbox option 82	
	nextline in add/create_textflow() 64
marginbottom in add_table_cell() 76	nextparagraph in add/create_textflow() 64
marginleft in add_table_cell() 76	nofitlimit in add/create_textflow() 64
marginright in add_table_cell() 76	nonfullscreenpagemode suboption for viewer-
margintop in add_table_cell() 76	<pre>preferences option in begin/end_document()</pre>
mark in add/create_textflow() 64	21
mask in load_image() 116	numcids in info_font() 40
masked in load_image() 117	numglyphs in info_font() 40
masterpassword in begin_document() 18	numgiyens iii injo joniti) 40
matchbox	•
in fit/info_textline() and add/	0
create_textflow() 56	offset suboption for wrap in fit_textflow() 71
in fit_image/pdipage() 119	offsetbottom suboption for matchbox option 82
maxchar in create field() and create fieldgroup()	
155	offsetleft suboption for matchbox option 82
maxcode in info font() 40	offsetright suboption for matchbox option 82
maxlinelength keyword in info_textflow() 72	offsettop suboption for matchbox option 82
	onpanel in define_layer() 100
maxlines in fit_textflow() 70	opacity in create_annotation() 149
maxliney keyword in info_textflow() 72	opacityfill in create_gstate() 92
maxspacing in add/create_textflow() 64	opacitystroke in create qstate() 92
mediabox in begin/end_page_ext() 25	open
menuname in create_action() 141	•
metadata 163	in create_annotation() 149
in begin/end_document() 18	in create_bookmark() 158
in begin/end_page_ext() 25	<pre>openmode in begin/end_document() 18</pre>
in load_font() 38	openrect suboption for matchbox option 82
in load_iccprofile() 106	operation in create_action() 142
in load_image() and begin_template_ext()	OPI-1.3 in load_image() and begin_template() 117
117	OPI-2.0 in load_image() and begin_template() 117
in onen ndi nage() 127	ontimize in heain document() 18

orientate	<b>preserveradio</b> in create_action() 142
in create_annotation() 149	printarea suboption for viewerpreferences option
in create_field() and create_fieldgroup() 155	in begin/end_document() 21
in fit/info_textline() 56	printclip suboption for viewerpreferences option
in fit_image/pdipage() 120	in begin/end_document() 21
in fit_textflow() 70	printscaling suboption for viewerpreferences op-
overline in fit/info_textline() and add/	tion in begin/end_document() 21
create_textflow() 56	printsubtype in define_layer() 100
overprintfill in create_gstate() 92	1 91
overprintmode in create_gstate() 92	R
overprintstroke in create qstate() 92	N.
<b></b>	<b>ro</b> in shading() 111
n	<b>r1</b> in shading() 111
P	readonly
page	in create_annotation() 149
in load_image() 117	in create_field() and create_fieldgroup() 155
option in add_nameddest() and suboption for	recordsize in begin_document() 19
destination option in create_action(),	refpoint in fill_*block() 138
create_annotation(), create_bookmark() and	remainchars keyword in info_textflow() 72
begin/end_document() 143	remove for logging parameter 32
pageelement in define_layer() 100	renderingintent
pagelayout in begin/end_document() 19	in create_gstate() 93
pagenumber	in load_image() 117
in begin_page_ext() 25	repair in open_pdi_document 124
in resume_page() 27	replacementchar
suboption for labels option in begin/	in info_font() 40
end_document() and label option in begin/	in load_font() 38
end_page_ext() 20	required in create_field() and create_fieldgroup()
pages suboption for separationinfo in begin/	
end_page_ext() 25	155 <b>requiredmode</b> in open_pdi_document 124
parameters in create_action() 142	resetfont in add/create_textflow() 64
parent	return
in begin_item() 166	in add/create_textflow() 64
in create_bookmark() 158	in add_table_cell() 76
in define_layer() 101	returnreason
parentname in create_annotation() 149	keyword in info_table() 80
parindent in add/create_textflow() 64	keyword in info_textflow() 72
passthrough	rewind
in load_image() 117	in fit_table() 78
password	in fit_textflow() 70
in create_field() and create_fieldgroup() 155	<pre>richtext in create_field() and create_fieldgroup()</pre>
in open_pdi_document 124	155
<b>pdfa</b> in begin_document() 19	<b>right</b> option in add_nameddest() and suboption
<b>pdfx</b> in begin_document() 19	for destination option in create_action(),
<b>pdipage</b> in add_table_cell() 76	create_annotation(),
<b>pdiusebox</b> in open_pdi_page() 127	begin/end_document() 144
permissions in begin_document() 19	rightindent in add/create_textflow() 64
perpendiculardir keyword in info_textline() 58	<pre>rightlinex, rightliney keywords in info_textflow()</pre>
polygons suboption for wrap in fit_textflow() 71	72
polylinelist	rotate
in create_annotation() 149	in begin/end_page_ext() 25
popup in create_annotation() 149	in create_annotation() 149
position	in fit/info_textline() 57
in create_field() and create_fieldgroup() 155	in fit_image/pdipage() 120
in fit/info_textline() 57	in fit_textflow() 70
in fit_image/pdipage() 120	rowcount keyword in info_table() 80
prefix suboption for labels option in begin/	rowheight in add_table_cell() 76
end_document() and label option in begin/	rowjoingroup in add_table_cell() 76
end_page_ext() 20	rowscalegroup in add_table_cell() 76
<b></b> -	· · ·

rowspan in add_table_cell() 76	strokecolor
RowSpan in begin_item() 166	in create_field() and create_fieldgroup() 155
rowsplit keyword in info_table() 80	in fit/info_textline() and add/
<pre>ruler in add/create_textflow() 65</pre>	create_textflow() 57
	suboption for matchbox option 81
S	suboption for stroke in fit_table() 79
scale in fit image/ndingge/) 120	strokewidth in fit/info_textline() and add/
scale in fit_image/pdipage() 120 scalex, scaley keywords in info_textline() 58	create_textflow() 57
Scope in begin_item() 167	style suboption for labels option in begin/
	end_document() and label option in begin/
script	end_page_ext() 20
in create_action() 142	subject in create_annotation() 149
in load_3d() 159	submitemptyfields in create_action() 142
scriptname in create_action() 142	submitname in create_field() and
scrollable in create_field() and	create_fieldgroup() 155
create_fieldgroup() 155	subsetlimit in load_font() 38
search in begin/end_document() 19	subsetminsize in load_font() 38
separationinfo in begin_page_ext() 25	subsetting in load_font() 38
showborder	<pre>supplement in info_font() 40</pre>
in fill_*block() 138	symbolfont in info_font() 40
in fit/info_textline() and add/	_
create_textflow() 57	T
in fit_image/pdipage() 120	tabalignchar in add/create_textflow() 65
in fit_table() 78	tabalignment in add/create_textflow() 65
in fit_textflow() 70	taborder
showcells in fit_table() 78	in begin/end_page_ext() 25
showgrid in fit_table() 78	in create_field() and create_fieldgroup() 155
showtabs in fit_textflow() 70	tagged in begin_document() 19
shrinklimit	tagget in begin_document() 19 target in create_action() 142
in add/create_textflow() 65	
in fill_*block() 138	tempdirname in begin_document() 19
in fit/info_textline() and add/	tempfilenames in begin_document() 20
create_textflow() 57	template in load_image() 117
smoothness in create_gstate() 93	text
<pre>sorted in create_field() and create_fieldgroup()</pre>	suboption for leader in add/ create_textflow() 64
155	suboption for leader in fit_textline() 56
space in add/create_textflow() 65	textcolor in create_bookmark() 158
spellcheck in create_field() and	textendx, textendy keywords in info_textflow()
create_fieldgroup() 155	
split keyword in info_textflow() 73	73 <b>textflow</b> in add_table_cell() 76
<pre>spotcolor suboption for separationinfo in begin/ end_page_ext() 25</pre>	textflowhandle in fill_textblock() 138
spotname suboption for separationinfo in begin/	textformat
end_page_ext() 25	in fill_*block() 138
spreadlimit in add/create_textflow() 65	in fit/info_textline() and add/
stamp in fit/info_textline() 57	create_textflow() 57
standardfont in info font() 40	textheight keyword in info_textflow() 73
start suboption for labels option in begin/	textknockout in create_gstate() 93
end_document() and label option in begin/	textlen in create_textflow() 67
end page ext() 20	textrendering in fit/info_textline() and add/
startx, starty keywords in info_textline() 58	create_textflow() 57
stretch in begin_font() 41	textrise in fit/info_textline() and add/
strikeout in fit/info_textline() and add/	create_textflow() 57
create_textflow() 57	textwidth keyword in info_textflow() 73
stringlimit for logging parameter 32	Title in begin_item() 167
stroke in fit_table() 79	title in create_annotation() 149
strokeadjust in create gstate() 93	toggle in create_fieldgroup() 156

toolbar	vertical
suboption for 3Dactivate in	in info_font() 40
create_annotation() 146	in load_font() 38
<pre>tooltip in create_field() and create_fieldgroup()</pre>	<b>verticalalign</b> in fit_textflow() 71
156	vertshrinking keyword in info_table() 80
<b>top</b> option in add_nameddest() and suboption for	<b>vertshrinklimit</b> in fit_table() 79
destination option in create_action(),	viewarea suboption for viewerpreferences option
create_annotation(),	in begin/end_document() 21
begin/end_document() 144	viewclip suboption for viewerpreferences option
topdown in begin_page_ext() 25	in begin/end_document() 21
<pre>topindex in create_field() and create_fieldgroup()</pre>	viewerpreferences in begin_document() and
156	end_document() 20
transition	<b>views</b> in load_3d() 159
in begin/end_page_ext() 26	
in create_action() 142	W
<b>trimbox</b> in begin/end_page_ext() 26	weight
type	-
option in add_nameddest() and suboption for	in begin_font() 41 in info_font() 40
destination option in create_action(),	width
create_annotation(),	in begin/end_page_ext() 26
begin/end_document() 144	in load_image() 117
suboption for custom in create_annotation()	keyword in info_matchbox() 83
147	keyword in info_matchbox() 63 keyword in info_table() 80
	keyword in info_table() 59
U	widthsonly in begin_font() 41
underline in fit/info toutline() and add/	willembed in info_font() 40
<pre>underline in fit/info_textline() and add/     create_textflow() 57</pre>	willsubset in info_font() 40
	wordspacing in fit/info_textline() and add/
underlineposition in fit/info_textline() and add/	create_textflow() 58
create_textflow() 57	wrap in fit_textflow() 71
underlinewidth in fit/info_textline() and add/	writingdirx, writingdiry keywords in
create_textflow() 57 unicode	info_textline() 59
	yo_tentie() Jy
in info_font() 40 suboption for code in info_font() 39	X
suboption for glyphid in info_font() 39	^
suboption for glyphname in info_font() 40	<b>x1, y1, , x4, y4</b> keywords
unicodefont in info_font() 40	in info_matchbox() 83
unicodemap in load_font() 38	in info_table() 80
unisonselect in create_fieldgroup() 156	in info_textflow() 73
unmappedglyphs keyword in info_textline() 58	xadvancelist in fit/info_textline() 58
uri in begin/end_document() 20	xheight
url in create_action() 142	in info_font() 40
usage in load_iccprofile() 106	in load_font() 38
used keyword in info_textflow() 73	keyword in info_textline() 59
usematchbox in create_annotation() 149	xvertline keyword in info_table() 80
usematchboxes suboption for wrap in	
fit_textflow() 71	Υ
usercoordinates	yhorline keyword in info table() 80
in create_annotation() 150	yposition
in create_field() and create_fieldgroup() 156	suboption for leader in add/create_textflow()
userpassword in begin_document() 20	64
userunit in begin/end_page_ext() 26	suboption for leader in fit_textline() 56
and page_cat() 20	zasepalenje ledaci mjiz_textime(j jo
V	
V	
value suboption for custom in	
create_annotation() 147	
vertboxgap keyword in info_table() 80	

## Z

#### zoom

 $in\ add\_named dest()\ and\ suboption\ for$ destination option in create\_action(), create\_annotation(), create\_bookmark() and begin/end\_document() 144 in create\_annotation() 150 in define\_layer() 100

# **D** Revision History

Date	Changes
March 09, 2007	► Various updates and corrections for PDFlib 7.0.1
October 03, 2006	► Updates and restructuring for PDFlib 7.0.0; split the manual in tutorial and API reference
February 21, 2006	► Various updates and corrections for PDFlib 6.o.3; added Ruby section
August 09, 2005	► Various updates and corrections for PDFlib 6.o.2
November 17, 2004	<ul> <li>Minor updates and corrections for PDFlib 6.o.1</li> <li>introduced new format for language-specific function prototypes in chapter 8</li> <li>added hypertext examples in chapter 3</li> </ul>
June 18, 2004	► Major changes for PDFlib 6
January 21, 2004	► Minor additions and corrections for PDFlib 5.0.3
September 15, 2003	► Minor additions and corrections for PDFlib 5.0.2; added block specification
May 26, 2003	► Minor updates and corrections for PDFlib 5.0.1
March 26, 2003	► Major changes and rewrite for PDFlib 5.0.0
June 14, 2002	► Minor changes for PDFlib 4.0.3 and extensions for the .NET binding
January 26, 2002	► Minor changes for PDFlib 4.0.2 and extensions for the IBM eServer edition
May 17, 2001	► Minor changes for PDFlib 4.0.1
April 1, 2001	► Documents PDI and other features of PDFlib 4.0.0
February 5, 2001	► Documents the template and CMYK features in PDFlib 3.5.0
December 22, 2000	► ColdFusion documentation and additions for PDFlib 3.03; separate COM edition of the manual
August 8, 2000	► Delphi documentation and minor additions for PDFlib 3.02
July 1, 2000	► Additions and clarifications for PDFlib 3.01
Feb. 20, 2000	► Changes for PDFlib 3.0
Aug. 2, 1999	► Minor changes and additions for PDFlib 2.01
June 29, 1999	► Separate sections for the individual language bindings ► Extensions for PDFlib 2.0
Feb. 1, 1999	► Minor changes for PDFlib 1.0 (not publicly released)
Aug. 10, 1998	► Extensions for PDFlib 0.7 (only for a single customer)
July 8, 1998	► First attempt at describing PDFlib scripting support in PDFlib 0.6
Feb. 25, 1998	► Slightly expanded the manual to cover PDFlib 0.5
Sept. 22, 1997	► First public release of PDFlib 0.4 and this manual

# Index

Note that functions, parameters, and options are listed in separate appendices.

#### Α

action lists in option lists 8 alignment (position option) 57 All spot color name 105 Author field 161

### В

Bézier curve 95 boolean values in option lists 7

#### C

CMYK color 103 cmyk keyword 8 color functions 103 color values in option lists 8 Creator field 161

#### D

dash pattern for lines 85 document and page functions 16 document information fields 161 document scope 10 Dublin Core 161

#### Ε

explicit graphics state 92

#### F

fast Web view 18 float and integer values in option lists 7 font scope 10 function scopes 10

#### G

glyph scope 10 graphics functions 85 graphics state, explicit 92 gray keyword 8

### Н

handles in option lists 8

#### I

ICC Profiles 106

ICC-based color 103 iccbasedcmyk keyword 8 iccbasedgray keyword 8 iccbasedrgb keyword 8 image functions 113 import functions for PDF (PDI) 123 indexed color 103 info fields 161 inline option lists for Textflows 67 invisible text 46

#### K

Keywords field 161 keywords in option lists 7

#### L

lab keyword 8 landscape mode 24 licence 13 license 13 linearized PDF 18 lines: dashed and patterned 85 list values in option lists 8 logging 32

### M

metadata 163 mirroring 90

#### N

None spot color name 105

#### 0

object scope 10 option lists 6 outline text 46

#### P

page scope 10
page size formats 23
parameter handling functions 11
path painting and clipping 97
path scope 10
pattern keyword 9
pattern scope 10
pCOS functions 129
PDF import functions (PDI) 123

PDF/A or PDF/X output intent 132 PDF fit image() 118 PDF activate item() 167 PDF fit pdi page() 127 PDF add nameddest() 143 PDF fit table() 76 PDF\_add\_table\_cell() 74 PDF fit textflow() 68 PDF add textflow() 60 PDF fit textline() 53 PDF add\_thumbnail() 122 PDF get apiname() 31 PDF arc() 95 PDF get buffer() 22 PDF\_arcn() 96 PDF\_get\_errmsg() 30 PDF begin document() 16 PDF get errnum() 30 PDF begin font() 41 PDF get opaque() 31 PDF begin qlyph() 42 PDF get parameter() 11 PDF\_begin\_item() 165 PDF\_get\_value() 11 PDF\_begin\_layer() 101 PDF info font() 38 PDF\_info\_matchbox() 82 PDF\_begin\_page\_ext() 23, 24 PDF\_begin\_pattern 109 PDF\_info\_table() 79 PDF\_begin\_template() 121 PDF\_info\_textflow() 72 PDF begin template ext() 121 PDF info textline() 58 PDF\_circle() 95 PDF initgraphics() 87 PDF clip() 98 PDF lineto() 94 PDF load 3d() 159 PDF close image() 118 PDF close pdi document() 125 PDF load font() 35 PDF close pdi page() 127 PDF load iccprofile() 106 PDF closepath() 96 PDF\_load\_image() 114 PDF\_closepath\_fill\_stroke() 98 PDF makespotcolor() 105 PDF closepath stroke() 97 PDF moveto() 94 PDF concat() 91 PDF new() 14 PDF\_new\_dl() 14 PDF\_continue\_text() 49 PDF continue\_text2() 49 PDF\_new2() 14 PDF\_create\_3dview() 160 PDF\_open\_pdi\_callback() 125 PDF create action() 139 PDF\_open\_pdi\_document() 123 PDF\_create\_annotation() 145 PDF open pdi page() 126 PDF\_create\_bookmark() 157 PDF pcos get number() 129 PDF create field() 151 PDF pcos get stream() 130 PDF create fieldgroup() 156 PDF\_pcos\_get\_string() 129 PDF process pdi() 132 PDF\_create\_gstate() 92 PDF rect() 96 PDF create pvf() 28 PDF\_create\_textflow() 66 PDF\_restore() 89 PDF curveto() 95 PDF\_resume\_page() 26 PDF\_define\_layer() 99 PDF\_rotate() 90 PDF delete() 15 PDF save() 89 PDF delete dl() 15 PDF scale() 90 PDF\_delete\_pvf() 29 PDF\_set\_gstate() 93 PDF delete table()80 PDF set info() 161 PDF\_delete\_textflow() 73 PDF\_set\_info2() 161 PDF encoding set char() 44 PDF\_set\_layer\_dependency() 100 PDF end document() 17 PDF\_set\_parameter() 12 PDF end font() 42 PDF set text pos() 47 PDF end glyph() 43 PDF set value() 11 PDF end item() 167 PDF setcolor() 104 PDF\_end\_layer() 101 PDF\_setdash() 85 PDF end pattern() 109 PDF\_setdashpattern() 85 PDF\_end\_template() 121 PDF setflat() 86 PDF endpath() 98 PDF setfont() 47 PDF fill() 97 PDF setlinecap() 86 PDF fill imageblock() 137 PDF setlinejoin() 86 PDF setlinewidth() 87 PDF fill pdfblock() 137 PDF\_fill\_stroke() 98 PDF setmatrix() 91 PDF fill textblock() 135 PDF setmiterlimit() 87

PDF shading() 110 PDF\_shading\_pattern() 109 PDF shfill() 110 PDF show() 47 PDF\_show\_xy() 48 PDF\_show\_xy2() 48 PDF\_show2() 47 PDF skew() 91 PDF\_stringwidth() 49 PDF\_stringwidth2() 49 PDF\_stroke() 97 PDF suspend page() 26 PDF translate() 90 PDF utf16 to utf8() 51 PDF\_utf32\_to\_utf16() 52 PDF\_utf8\_to\_utf16() 51, 52 PDF\_xshow() 48 PDFlib Personalization Server (PPS) 135 PDI (PDF import) 123 PPS (PDFlib Personalization Server) 135

#### R

raster image functions 113 rectangles in option lists 8 reflection 90 RGB color 103 rgb keyword 8

## S

scopes 10 separation color space 103 setup functions 13 skewing 91 spot color (separation color space) 103 spot keyword 8 spotname keyword 8 standard page sizes 23 string index 13 string values in option lists 7 Subject field 161 subscript 46 superscript 46

#### Т

table formatting 74 template scope 10 text functions 35 Textflow: inline option lists 67 thumbnails 122 Title field 161 Trapped field 161

### U

Unichar values in option lists 7

### W

web-optimized PDF 18

## X

XMP metadata 163